UNITED STATES SECURITIES AND EXCHANGE COMMISSION Washington, D.C. 20549

FORM 20-F

ANNUAL REPORT PURSUANT TO SECTION 13 OF THE SECURITIES EXCHANGE ACT OF 1934

For the fiscal year ended December 31, 2014

Commission file number 001-35934

Fomento Económico Mexicano, S.A.B. de C.V.

(Exact name of registrant as specified in its charter)

Mexican Economic Development, Inc. (Translation of registrant's name into English)

United Mexican States (Jurisdiction of incorporation or organization)

General Anaya No. 601 Pte. Colonia Bella Vista Monterrey, NL 64410 Mexico (Address of principal executive offices)

Juan F. Fonseca General Anaya No. 601 Pte. Colonia Bella Vista Monterrey, NL 64410 Mexico (52-818) 328-6167 investor@femsa.com.mx

(Name, telephone, e-mail and/or facsimile number and address of company contact person)

Securities registered or to be registered pursuant to Section 12(b) of the Act:

Title of each class:

Name of each exchange on which registered:
New York Stock Exchange

American Depositary Shares, each representing 10 BD Units, and each BD Unit consisting of one Series B Share, two Series D-B Shares and two Series D-L Shares, without par value 2.875% Senior Notes due 2023

4.375% Senior Notes due 2043

New York Stock Exchange New York Stock Exchange

Table of Contents Securities registered or to be registered pursuant to Section 12(g) of the Act: None Securities for which there is a reporting obligation pursuant to Section 15(d) of the Act: Indicate the number of outstanding shares of each of the issuer's classes of capital or common stock as of the close of the period covered by the annual report: 2,161,177,770 BD Units, each consisting of one Series B Share, two Series D-B Shares and two Series D-L Shares, without par value. The BD Units represent a total of 2,161,177,770 Series B Shares, 4,322,355,540 Series D-B Shares and 4,322,355,540 Series D-L Shares 1,417,048,500 B Units, each consisting of five Series B Shares without par value. The B Units represent a total of 7,085,242,500 Series B Shares. Indicate by check mark if the registrant is a well-known seasoned issuer, as defined in Rule 405 of the Securities Act. ⊠ Yes \square No If this report is an annual or transition report, indicate by check mark if the registrant is not required to file reports pursuant to Section 13 or 15(d) of the Securities Exchange Act of 1934. ☐ Yes ⊠ No Indicate by check mark whether the registrant has submitted electronically and posted on its corporate Web site, if any, every Interactive Data File required to be submitted and posted pursuant to Rule 405 of Regulation S-T (§232.405 of this chapter) during the preceding 12 months (or for such shorter period that the registrant was required to submit and post such files). N/A ☐ Yes □ No Indicate by check mark whether the registrant: (1) has filed all reports required to be file by Section 13 or 15(d) of the Securities Exchange Act of 1934 during the preceding 12 months (or for such shorter period that the registrant was required to file such reports) and (2) has been subject to such filing requirements for the past 90 days. □ No

Indicate by check mark whether the registrant is a large accelerated filer, an accelerated filer or a non-accelerated filer. See definition of "accelerated

If "Other" has been checked in response to the previous question, indicate by check mark which financial statement item the registrant has elected to

If this is an annual report, indicate by check mark whether the registrant is a shell company (as defined in Rule 12b-2 of the Exchange Act).

Non-accelerated filer \square

□ Item 18

⊠ No

Other

Accelerated filer \square

Indicate by check mark which basis of accounting the registrant has used to prepare the financial statements included in this filing:

IFRS ⊠

filer and large accelerated filer" in Rule 12b-2 of the Exchange Act. (Check one):

□ Item 17

☐ Yes

Large Accelerated filer ⊠

U.S. GAAP □

follow.

EVA Stock Incentive Plan

INTRODUCT	<u>TION</u>	1
	References	1
	Currency Translations and Estimates	1
	Forward-Looking Information	1
ITEMS 1 2.	NOT APPLICABLE	2
ITEM 3.	KEY INFORMATION	2
	Selected Consolidated Financial Data	2
	<u>Dividends</u>	4
	Exchange Rate Information	6
	Risk Factors	7
ITEM 4.	INFORMATION ON THE COMPANY	18
111111 4.	- 	
	<u>The Company</u>	18
	<u>Overview</u>	18
	<u>Corporate Background</u>	18
	Ownership Structure	21
	Significant Subsidiaries	22
	<u>Business Strategy</u>	22
	Coca-Cola FEMSA	23
	FEMSA Comercio	41
	Equity Investment in the Heineken Group	46
	Other Business	46
	<u>Description of Property, Plant and Equipment</u>	46
	<u>Insurance</u>	48
	<u>Capital Expenditures and Divestitures</u>	48
	Regulatory Matters	49
ITEM 4A.	UNRESOLVED STAFF COMMENTS	58
ITEM 5.	OPERATING AND FINANCIAL REVIEW AND PROSPECTS	58
	Overview of Events, Trends and Uncertainties	58
	Recent Developments	59
	Operating Leverage	60
	Critical Accounting Judgments and Estimates	60
	Future Impact of Recently Issued Accounting Standards not yet in Effect	64
	Operating Results	65
	Liquidity and Capital Resources	72
ITEM 6.	DIRECTORS, SENIOR MANAGEMENT AND EMPLOYEES	79
	Directors	79
	Senior Management	86
	Compensation of Directors and Senior Management	89

89

CODE OF ETHICS

ITEM 16B.

	Insurance Policies Ownership by Management Board Practices Employees	90 90 91 92
ITEM 7.	MAJOR SHAREHOLDERS AND RELATED PARTY TRANSACTIONS Major Shareholders Related-Party Transactions Voting Trust Interest of Management in Certain Transactions Business Transactions between FEMSA, Coca-Cola FEMSA and The Coca-Cola Company	93 94 94 94 94
ITEM 8.	FINANCIAL INFORMATION Consolidated Financial Statements Dividend Policy Legal Proceedings Significant Changes	9° 9° 9°
ІТЕМ 9.	THE OFFER AND LISTING Description of Securities Trading Markets Trading on the Mexican Stock Exchange Price History	98 98 99 90 100
ITEM 10.	ADDITIONAL INFORMATION Bylaws Taxation Material Contracts Documents on Display	100 100 100 111 118
ITEM 11.	QUANTITATIVE AND QUALITATIVE DISCLOSURES ABOUT MARKET RISK Interest Rate Risk Foreign Currency Exchange Rate Risk Equity Risk Commodity Price Risk	118 118 12 124 124
ITEM 12.	DESCRIPTION OF SECURITIES OTHER THAN EQUITY SECURITIES	124
ITEM 12A.	<u>DEBT SECURITIES</u>	124
ITEM 12B.	WARRANTS AND RIGHTS	124
ITEM 12C.	OTHER SECURITIES	124
ITEM 12D.	AMERICAN DEPOSITARY SHARES	124
ITEM 13 14.	NOT APPLICABLE	125
ITEM 15.	CONTROLS AND PROCEDURES	125
ITEM 16A.	AUDIT COMMITTEE FINANCIAL EXPERT	12'

127

ITEM 16C.	PRINCIPAL ACCOUNTANT FEES AND SERVICES	128
ITEM 16D.	NOT APPLICABLE	129
ITEM 16E.	PURCHASES OF EQUITY SECURITIES BY THE ISSUER AND AFFILIATED PURCHASERS	129
ITEM 16F.	NOT APPLICABLE	129
ITEM 16G.	CORPORATE GOVERNANCE	129
ITEM 16H.	NOT APPLICABLE	131
ITEM 17.	NOT APPLICABLE	131
ITEM 18.	FINANCIAL STATEMENTS	131
ITFM 19	FXHIRITS	132

INTRODUCTION

This annual report contains information materially consistent with the information presented in the audited consolidated financial statements and is free of material misstatements of fact that are not material inconsistencies with the information in the audited consolidated financial statements.

References

The terms "FEMSA," "our company," "we," "us" and "our," are used in this annual report to refer to Fomento Económico Mexicano, S.A.B. de C.V. and, except where the context otherwise requires, its subsidiaries on a consolidated basis. We refer to our subsidiary Coca-Cola FEMSA, S.A.B. de C.V., as "Coca-Cola FEMSA," our subsidiary FEMSA Comercio, S.A. de C.V., as "FEMSA Comercio," and our subsidiary CB Equity LLP, as "CB Equity."

The term "S.A.B." stands for *sociedad anónima bursátil*, which is the term used in the United Mexican States, or Mexico, to denominate a publicly traded company under the Mexican Securities Market Law (*Ley del Mercado de Valores*), which we refer to as the Mexican Securities Law.

References to "U.S. dollars," "US\$," "dollars" or "\$" are to the lawful currency of the United States of America (which we refer to as the United States). References to "Mexican pesos," "pesos" or "Ps." are to the lawful currency of Mexico. References to "euros" or "€" are to the lawful currency of the European Economic and Monetary Union (which we refer to as the Euro Zone).

Currency Translations and Estimates

This annual report contains translations of certain Mexican peso amounts into U.S. dollars at specified rates solely for the convenience of the reader. These translations should not be construed as representations that the Mexican peso amounts actually represent such U.S. dollar amounts or could be converted into U.S. dollars at the rate indicated. Unless otherwise indicated, such U.S. dollar amounts have been translated from Mexican pesos at an exchange rate of Ps. 14.7500 to US\$ 1.00, the noon buying rate for Mexican pesos on December 31, 2014, as published by the U.S. Federal Reserve Board in its H.10 Weekly Release of Foreign Exchange Rates. On April 17, 2015, this exchange rate was Ps. 15.3190 to US\$ 1.00. See "Item 3. Key Information—Exchange Rate Information" for information regarding exchange rates since 2010.

To the extent estimates are contained in this annual report, we believe that such estimates, which are based on internal data, are reliable. Amounts in this annual report are rounded, and the totals may therefore not precisely equal the sum of the numbers presented.

Per capita growth rates and population data have been computed based upon statistics prepared by the *Instituto Nacional de Estadística*, *Geografía e Informática* of Mexico (National Institute of Statistics, Geography and Information, which we refer to as INEGI), the U.S. Federal Reserve Board and *Banco de México* (Bank of Mexico), local entities in each country and upon our estimates.

Forward-Looking Information

This annual report contains words, such as "believe," "expect" and "anticipate" and similar expressions that identify forward-looking statements. Use of these words reflects our views about future events and financial performance. Actual results could differ materially from those projected in these forward-looking statements as a result of various factors that may be beyond our control, including but not limited to effects on our company from changes in our relationship with or among our affiliated companies, movements in the prices of raw materials, competition, significant developments in Mexico and the other countries in which we operate, our ability to successfully integrate mergers and acquisitions we have completed in recent years, international economic or political conditions or changes in our regulatory environment. Accordingly, we caution readers not to place undue reliance on these forward-looking statements. In any event, these statements speak only as of their respective dates, and we undertake no obligation to update or revise any of them, whether as a result of new information, future events or otherwise.

ITEMS 1-2. NOT APPLICABLE

ITEM 3. KEY INFORMATION

Selected Consolidated Financial Data

This annual report includes (under Item 18) our audited consolidated statements of financial position as of December 31, 2014 and 2013, and the related consolidated income statements, consolidated statements of comprehensive income, changes in equity and cash flows for the years ended December 31, 2014, 2013 and 2012. Our audited consolidated financial statements are prepared in accordance with International Financial Reporting Standards ("IFRS") as issued by the International Accounting Standards Board ("IASB"). Our date of transition to IFRS was January 1, 2011.

Pursuant to IFRS, the information presented in this annual report presents financial information for 2014, 2013, 2012 and 2011 in nominal terms in Mexican pesos, taking into account local inflation of any hyperinflationary economic environment and converting from local currency to Mexican pesos using the official exchange rate at the end of the period published by the local central bank of each country categorized as a hyperinflationary economic environment (for this annual report, only Venezuela). Furthermore, for our Venezuelan entities we were able to convert local currency using one of the three legal exchange rates in that country. For further information, see Notes 3.3 and 3.4 to our audited consolidated financial statements. For each non-hyperinflationary economic environment, local currency is converted to Mexican pesos using the year-end exchange rate for assets and liabilities, the historical exchange rate for equity and the average exchange rate for the income statement. See Note 3.3 to our audited consolidated financial statements.

Our non-Mexican subsidiaries maintain their accounting records in the currency and in accordance with accounting principles generally accepted in the country where they are located. For presentation in our consolidated financial statements, we adjust these accounting records into IFRS and report in Mexican pesos under these standards.

Except when specifically indicated, information in this annual report on Form 20-F is presented as of December 31, 2014 and does not give effect to any transaction, financial or otherwise, subsequent to that date.

The following table presents selected financial information of our company. This information should be read in conjunction with, and is qualified in its entirety by reference to, our audited consolidated financial statements, including the notes thereto. The selected financial information contained herein is presented on a consolidated basis, and is not necessarily indicative of our financial position or results at or for any future date or period; see Note 3 to our audited consolidated financial statements for our significant accounting policies.

			r Ended December 31		
	2014 ⁽¹⁾	2014 ⁽⁸⁾	2013 ⁽²⁾	2012 ⁽³⁾	2011(4)
	(in millions of Mexican pesos or millions of U.S. dollars, except percentages and share and per share data)				
Income Statement Data:					
IFRS					
Total revenues	US\$ 17,861	Ps. 263,449	Ps. 258,097	Ps. 238,309	Ps. 201,540
Gross Profit	7,469	110,171	109,654	101,300	84,296
Income before Income Taxes and Share of the Profit of Associates and					
Joint Ventures Accounted for Using the Equity Method	1,610	23,744	25,080	27,530	23,552
Income taxes	424	6,253	7,756	7,949	7,618
Consolidated net income	1,534	22,630	22,155	28,051	20,901
Controlling interest net income	1,132	16,701	15,922	20,707	15,332
Non-controlling interest net income	402	5,929	6,233	7,344	5,569
Basic controlling interest net income:					
Per Series B Share	0.06	0.83	0.79	1.03	0.77
Per Series D Share	0.07	1.04	1.00	1.30	0.96
Diluted controlling interest net income:					
Per Series B Share	0.06	0.83	0.79	1.03	0.76
Per Series D Share	0.07	1.04	0.99	1.29	0.96
Weighted average number of shares outstanding (in millions):					
Series B Shares	9,246.4	9,246.4	9,246.4	9,246.4	9,246.4
Series D Shares	8,644.7	8,644.7	8,644.7	8,644.7	8,644.7
Allocation of earnings:					
Series B Shares	46.11%	46.11%	46.11%	46.11%	46.11%
Series D Shares	53.89%	53.89%	53.89%	53.89%	53.89%
Financial Position Data:					
IFRS					
Total assets	US\$ 25,503	Ps. 376,173	Ps. 359,192	Ps. 295,942	Ps. 263,362
Current liabilities	3,343	49,319	48,869	48,516	39,325
Long-term debt ⁽⁵⁾	5,623	82,935	72,921	28,640	23,819
Other long-term liabilities	936	13,797	14,852	8,625	8,047
Capital stock	227	3,347	3,346	3,346	3,345
Total equity	15,601	230,122	222,550	210,161	192,171
Controlling interest	11,557	170,473	159,392	155,259	144,222
Non-controlling interest	4,044	59,649	63,158	54,902	47,949
Other Information					
IFRS					
Depreciation	US\$ 612	Ps. 9,029	Ps. 8,805	Ps. 7,175	Ps. 5,694
Capital expenditures ⁽⁶⁾	1,231	18,163	17,882	15,560	12,666
Gross margin ⁽⁷⁾					

^(*) We have not included selected consolidated financial data as of and for the year ended December 31, 2010, as we began presenting our financial statements in accordance with IFRS for the fiscal year ending December 31, 2012, with an official IFRS "adoption date" of January 1, 2012 and a "transition date" to IFRS of January 1, 2011. Based on such adoption and transition dates, we were not required to

- prepare financial statements in accordance with IFRS as of and for the year ended December 31, 2010 and therefore are unable to present selected financial data in accordance with IFRS for this date and period without unreasonable effort and expense.
- (1) Translation to U.S. dollar amounts at an exchange rate of Ps. 14.7500 to US\$ 1.00 solely for the convenience of the reader.
- (2) Includes results of Coca-Cola FEMSA Philippines, Inc., or CCFPI (formerly Coca-Cola Bottlers Philippines, Inc.), from February 2013 using the equity method, Grupo Yoli, S.A. de C.V. "Group Yoli" from June 2013, Companhia Fluminense de Refrigerantes from September 2013, Spaipa S.A. Industria Brasileira de Bebidas ("Spaipa") from November 2013 and other business acquisitions. See "Item 4—Information on the Company—The Company—Corporate Background," Note 10 and Note 4 to our audited consolidated financial statements.
- (3) Includes results of Grupo Fomento Queretano, S.A.P.I. de C.V. "Grupo Fomento Queretano" from May 2012. See "Item 4—Information on the Company—The Company—Corporate Background," and Note 4 to our audited consolidated financial statements.
- (4) Includes results of Administradora de Acciones del Noreste, S.A.P.I. de C.V. "Grupo Tampico" from October 2011 and from Corporación de los Angeles, S.A. de C.V. "Grupo CIMSA" from December 2011. See "Item 4—Information on the Company—The Company—Corporate Background".
- (5) Includes long-term debt minus the current portion of long-term debt.
- (6) Includes investments in property, plant and equipment, intangible and other assets, net of cost of long lived assets sold, and write-off.
- (7) Gross margin is calculated by dividing gross profit by total revenues.
- (8) The exchange rate used to translate our operations in Venezuela as of and for the year ended December 31, 2014 was the SICAD II rate of 49.99 bolivars to US\$ 1.00, compared to the official rate of 6.3 bolivars to US\$ 1.00 that was used for 2013. See "Item 5—Operating and Financial Review and Prospects—Recent Developments".

Dividends

We have historically paid dividends per BD Unit (including in the form of American Depositary Shares, or ADSs) approximately equal to or greater than 1% of the market price on the date of declaration, subject to changes in our results and financial position, including due to extraordinary economic events and to the factors described in "Item 3. Key Information—Risk Factors" that affect our financial condition and liquidity. These factors may affect whether or not dividends are declared and the amount of such dividends. We do not expect to be subject to any contractual restrictions on our ability to pay dividends, although our subsidiaries may be subject to such restrictions. Because we are a holding company with no significant operations of our own, we will have distributable profits and cash to pay dividends only to the extent that we receive dividends from our subsidiaries. Accordingly, we cannot assure you that we will pay dividends or as to the amount of any dividends.

The following table sets forth for each year the nominal amount of dividends per share that we declared in Mexican peso and U.S. dollar amounts and their respective payment dates for the 2010 to 2014 fiscal years:

	Fiscal Year with Respect to which Dividend	Aggregate Amount of Dividend	Day Carries D	D.	u Cautas D	Per Series D	Dec	r Series D
Date Dividend Paid	was Declared	Declared	Share Dividend	Per Series B Share Dividend Share Dividend (7)		Share Dividend		Dividend ⁽⁷⁾
May 4, 2010 and								
November 3, 2010 ⁽¹⁾	2009	Ps. 2,600,000,000	Ps. 0.1296	\$	0.0105	Ps. 0.1621	\$	0.0132
May 4, 2010			Ps. 0.0648	\$	0.0053	Ps. 0.0810	\$	0.0066
November 3, 2010			Ps. 0.0648	\$	0.0053	Ps. 0.0810	\$	0.0066
May 4, 2011 and								
November 2, 2011 ⁽²⁾	2010	Ps. 4,600,000,000	Ps. 0.2294	\$	0.0199	Ps. 0.28675	\$	0.0249
May 4, 2011			Ps. 0.1147	\$	0.0099	Ps. 0.14338	\$	0.0124
November 2, 2011			Ps. 0.1147	\$	0.0085	Ps. 0.14338	\$	0.0106
May 3, 2012 and								
November 6, 2012 ⁽³⁾	2011	Ps. 6,200,000,000	Ps. 0.3092	\$	0.0231	Ps. 0.3865	\$	0.0288
May 3, 2012			Ps. 0.1546	\$	0.0119	Ps. 0.1932	\$	0.0149
November 6, 2012			Ps. 0.1546	\$	0.0119	Ps. 0.1932	\$	0.0149
May 7, 2013 and								
November 7, 2013 ⁽⁴⁾	2012	Ps. 6,684,103,000	Ps. 0.3333	\$	0.0264	Ps. 0.4166	\$	0.0330
May 7, 2013			Ps. 0.1666	\$	0.0138	Ps. 0.2083	\$	0.0173
November 7, 2013			Ps. 0.1666	\$	0.0126	Ps. 0.2083	\$	0.0158
December 18, 2013 ⁽⁵⁾	2012	Ps. 6,684,103,000	Ps. 0.3333	\$	0.0257	Ps. 0.4166	\$	0.0321
May 7, 2015 and								
November 5, 2015 ⁽⁶⁾	2014	Ps. 7,350,000,000	Ps. 0.3665	\$	N/A	Ps. 0.4581	\$	N/A
May 7, 2015			Ps. 0.1833	\$	N/A	Ps. 0.2291	\$	N/A
November 5, 2015			Ps. 0.1833	\$	N/A	Ps. 0.2291	\$	N/A

- (1) The dividend payment for 2009 was divided into two equal payments in Mexican pesos. The first payment was payable on May 4, 2010, with a record date of May 3, 2010, and the second payment was payable on November 3, 2010, with a record date of November 2, 2010.
- (2) The dividend payment for 2010 was divided into two equal payments in Mexican pesos. The first payment was payable on May 4, 2011, with a record date of May 3, 2011, and the second payment was payable on November 2, 2011, with a record date of November 1, 2011.
- (3) The dividend payment for 2011 was divided into two equal payments in Mexican pesos. The first payment was payable on May 3, 2012 with a record date of May 2, 2012, and the second payment was payable on November 6, 2012 with a record date of November 5, 2012.
- (4) The dividend payment for 2012 was divided into two equal payments in Mexican pesos. The first payment was payable on May 7, 2013 with a record date of May 6, 2013, and the second payment was payable on November 7, 2013 with a record date of November 6, 2013.
- (5) The dividend payment declared in December 2013 was payable on December 18, 2013 with a record date of December 17, 2013.
- (6) The dividend payment for 2014 will be divided into two equal payments. The first payment will become payable on May 7, 2015 with a record date of May 6, 2015, and the second payment will become payable on November 5, 2015 with a record date of November 4, 2015. The dividend payment for 2014 will be derived from the balance of the net tax profit account for the fiscal year ended December 31, 2013. **See "Item 4. Information on the Company—Regulatory Matters—Mexican Tax Reform".**
- (7) Translations to U.S. dollars are based on the exchange rates on the dates the payments were made.

At the annual ordinary general shareholders meeting, or AGM, the board of directors submits the financial statements of our company for the previous fiscal year, together with a report thereon by the board of directors. Once the holders of Series B Shares have approved the financial statements, they determine the allocation of our net profits for the preceding year. Mexican law requires the allocation of at least 5% of net profits to a legal reserve, which is not subsequently available for distribution, until the amount of the legal reserve equals 20% of our paid in capital stock. As of the date of this report, the legal reserve of our company is fully constituted. Thereafter, the holders of Series B Shares may determine and allocate a certain percentage of net profits to any general or special reserve, including a reserve for open-market purchases of our shares. The remainder of net profits is available for distribution in the form of dividends to our shareholders. Dividends may only be paid if net profits are sufficient to offset losses from prior fiscal years.

Our bylaws provide that dividends will be allocated among the outstanding and fully paid shares at the time a dividend is declared in such manner that each Series D-B Share and Series D-L Share receives 125% of the dividend distributed in respect of each Series B Share. Holders of Series D-B Shares and Series D-L Shares are entitled to this dividend premium in connection with all dividends paid by us other than payments in connection with the liquidation of our company.

Subject to certain exceptions contained in the deposit agreement dated May 11, 2007, among FEMSA, The Bank of New York Mellon (formerly The Bank of New York), as ADS depositary, and holders and beneficial owners from time to time of our ADSs, evidenced by American Depositary Receipts, or ADRs, any dividends distributed to holders of our ADSs will be paid to the ADS depositary in Mexican pesos and will be converted by the ADS depositary into U.S. dollars. As a result, restrictions on conversion of Mexican pesos into foreign currencies may affect the ability of holders of our ADSs to receive U.S. dollars, and exchange rate fluctuations may affect the U.S. dollar amount actually received by holders of our ADSs.

Exchange Rate Information

The following table sets forth, for the periods indicated, the high, low, average and year-end noon exchange rate, expressed in Mexican pesos per U.S. dollar, as published by the U.S. Federal Reserve Board in its H.10 Weekly Release of Foreign Exchange Rates. The rates have not been restated in constant currency units and therefore represent nominal historical figures.

Year ended December 31,	Exchange Rate			
	High	Low	Average ⁽¹⁾	Year End
2010	13.19	12.16	12.64	12.38
2011	14.25	11.51	12.46	13.95
2012	14.37	12.63	13.14	12.96
2013	13.43	11.98	12.86	13.10
2014	14.79	12.84	13.37	14.75

(1) Average month-end rates.

		2	
	High	Low	Period End
2013:			
First Quarter	Ps.12.88	Ps.12.32	Ps.12.32
Second Quarter	13.41	11.98	12.99
Third Quarter	13.43	12.50	13.16
Fourth Quarter	13.25	12.77	13.10
2014:			
First Quarter	Ps.13.51	Ps.13.00	Ps.13.06
Second Quarter	13.14	12.85	12.97
Third Quarter	13.48	12.93	13.43
Fourth Quarter	14.79	13.39	14.75
October	13.57	13.39	13.48
November	13.92	13.54	13.92
December	14.79	13.94	14.75
2015:			
January	Ps.15.01	Ps.14.56	Ps.15.01
February	15.10	14.75	14.94
March	15.58	14.93	15.25
First Quarter	15.58	14.56	15.25

RISK FACTORS

Risks Related to Our Company

Coca-Cola FEMSA

Coca-Cola FEMSA's business depends on its relationship with The Coca-Cola Company, and changes in this relationship may adversely affect its results and financial condition.

Substantially all of Coca-Cola FEMSA's sales are derived from sales of *Coca-Cola* trademark beverages. Coca-Cola FEMSA produces, markets, sells and distributes *Coca-Cola* trademark beverages through standard bottler agreements in certain territories in the countries in which it operates. **See "Item 4. Information on the Company—Coca-Cola FEMSA—Coca-Cola FEMSA's Territories."** Through its rights under Coca-Cola FEMSA's bottler agreements and as a large shareholder, The Coca-Cola Company has the right to participate in the process for making certain decisions related to Coca-Cola FEMSA's business.

The Coca-Cola Company may unilaterally set the price for its concentrate. In addition, under Coca-Cola FEMSA's bottler agreements, it is prohibited from bottling or distributing any other beverages without The Coca-Cola Company's authorization or consent, and may not transfer control of the bottler rights of any of its territories without prior consent from The Coca-Cola Company.

The Coca-Cola Company also makes significant contributions to Coca-Cola FEMSA's marketing expenses, although it is not required to contribute a particular amount. Accordingly, The Coca-Cola Company may discontinue or reduce such contributions at any time.

Coca-Cola FEMSA depends on The Coca-Cola Company to continue with its bottler agreements. All of Coca-Cola FEMSA's bottler agreements are automatically renewable for ten-year terms, subject to the right of either party to give prior notice that it does not wish to renew the applicable agreement. In addition, these agreements generally may be terminated in the case of material breach. See "Item 10. Additional Information—Material Contracts—Material Contracts Relating to Coca-Cola FEMSA—Bottler Agreements." Termination would prevent Coca-Cola FEMSA from selling Coca-Cola trademark beverages in the affected territory and would have an adverse effect on Coca-Cola FEMSA's business, financial condition, results and prospects.

The Coca-Cola Company has substantial influence on the conduct of Coca-Cola FEMSA's business, which may result in Coca-Cola FEMSA taking actions contrary to the interests of its remaining shareholders.

The Coca-Cola Company has substantial influence on the conduct of Coca-Cola FEMSA's business. As of April 17, 2015, The Coca-Cola Company indirectly owned 28.1% of Coca-Cola FEMSA's outstanding capital stock, representing 37.0% of Coca-Cola FEMSA's shares with full voting rights. The Coca-Cola Company is entitled to appoint five of Coca-Cola FEMSA's maximum of 21 directors and the vote of at least two of them is required to approve certain actions by Coca-Cola FEMSA's board of directors. As of April 17, 2015, we indirectly owned 47.9% of Coca-Cola FEMSA's outstanding capital stock, representing 63.0% of Coca-Cola FEMSA's capital stock with full voting rights. We are entitled to appoint 13 of Coca-Cola FEMSA's maximum of 21 directors and all of its executive officers. We and The Coca-Cola Company together, or only we in certain circumstances, have the power to determine the outcome of all actions requiring the approval of Coca-Cola FEMSA's board of directors, and we and The Coca-Cola Company together, or only we in certain circumstances, have the power to determine the outcome of all actions requiring the approval of Coca-Cola FEMSA's shareholders. See "Item 10. Additional Information—Material Contracts—Material Contracts Relating to Coca-Cola FEMSA—Shareholders Agreement." The interests of The Coca-Cola Company may be different from the interests of Coca-Cola FEMSA's remaining shareholders, which may result in Coca-Cola FEMSA taking actions contrary to the interests of its remaining shareholders.

Changes in consumer preference and public concern about health related issues could reduce demand for some of Coca-Cola FEMSA's products.

The non-alcoholic beverage industry is evolving as a result of, among other things, changes in consumer preferences and regulatory actions. There have been different plans and actions adopted in recent years by governmental authorities in some of the countries where Coca-Cola FEMSA operates that have resulted in increased taxes or the imposition of new taxes on the sale of beverages containing certain sweeteners, and other regulatory measures, such as restrictions on advertising for some of Coca-Cola FEMSA's products. Moreover, researchers, health advocates and dietary guidelines are encouraging consumers to reduce their consumption of certain types of beverages sweetened with sugar and High Fructose Corn Syrup, or HFCS. In addition, concerns over the environmental impact of plastic may reduce the consumption of Coca-Cola FEMSA's products sold in plastic bottles or result in additional taxes that would adversely affect consumer demand. Increasing public concern about these issues, possible new or increased taxes, regulatory measures and governmental regulations could reduce demand for some of Coca-Cola FEMSA's products which would adversely affect its results.

Competition could adversely affect Coca-Cola FEMSA's financial performance.

The beverage industry in the territories in which Coca-Cola FEMSA operates is highly competitive. Coca-Cola FEMSA faces competition from other bottlers of sparkling beverages, such as *Pepsi* products, and from producers of low cost beverages or "B brands." Coca-Cola FEMSA also competes in beverage categories other than sparkling beverages, such as water, juice-based beverages, teas, sport drinks and value-added dairy products. Although competitive conditions are different in each of its territories, Coca-Cola FEMSA competes principally in terms of price, packaging, consumer sales promotions, customer service and product innovation. See "Item 4. Information on the Company—Coca-Cola FEMSA—Competition." There can be no assurances that Coca-Cola FEMSA will be able to avoid lower pricing as a result of competitive pressure. Lower pricing, changes made in response to competition and changes in consumer preferences may have an adverse effect on Coca-Cola FEMSA's financial performance.

Water shortages or any failure to maintain existing concessions could adversely affect Coca-Cola FEMSA's business.

Water is an essential component of all of Coca-Cola FEMSA's products. Coca-Cola FEMSA obtains water from various sources in its territories, including springs, wells, rivers and municipal and state water companies pursuant to either concessions granted by governments in its various territories or pursuant to contracts.

Coca-Cola FEMSA obtains the vast majority of the water used in its production from municipal utility companies and pursuant to concessions to use wells, which are generally granted based on studies of the existing and projected groundwater supply. Coca-Cola FEMSA's existing water concessions or contracts to obtain water may be terminated by governmental authorities under certain circumstances and their renewal depends on receiving necessary authorizations from local and/or federal water authorities. See "Item 4. Information on the Company—Regulatory Matters—Water Supply." In some of its other territories, Coca-Cola FEMSA's existing water supply may not be sufficient to meet its future production needs, and the available water supply may be adversely affected by shortages or changes in governmental regulations and environmental changes.

Water supply in the São Paulo region has been recently affected by low rainfall, which has affected the main water reservoir that serves the greater São Paulo area (Cantareira). Although Coca-Cola FEMSA's Jundiaí plant does not obtain water from this water reservoir, water shortages or changes in governmental regulations aimed at rationalizing water in the region could affect Coca-Cola FEMSA's water supply in its Jundiaí plant.

We cannot assure you that water will be available in sufficient quantities to meet Coca-Cola FEMSA's future production needs or will prove sufficient to meet its water supply needs.

Increases in the prices of raw materials would increase Coca-Cola FEMSA's cost of goods sold and may adversely affect its results.

In addition to water, Coca-Cola FEMSA's most significant raw materials are (1) concentrate, which it acquires from affiliates of The Coca-Cola Company, (2) sweeteners and (3) packaging materials. Prices for *Coca-Cola* trademark beverages concentrate are determined by The Coca-Cola Company as a percentage of the weighted average retail price in local currency, net of applicable taxes. The Coca-Cola Company has unilaterally increased concentrate prices in the past and may do so again in the future. We cannot assure you that The Coca-Cola Company will not increase the price of the concentrate for *Coca-Cola* trademark beverages or change the manner in which such price will be calculated in the future. Coca-Cola FEMSA may not be successful in negotiating or implementing measures to mitigate the negative effect this may have in the pricing of its products or its results. The prices for Coca-Cola FEMSA's remaining raw materials are driven by market prices and local availability, the imposition of import duties and restrictions and fluctuations in exchange rates. Coca-Cola FEMSA is also required to meet all of its supply needs from suppliers approved by The Coca-Cola Company, which may limit the number of suppliers available to it. Coca-Cola FEMSA's sales prices are denominated in the local currency in each country in which it operates, while the prices of certain materials, including those used in the bottling of its products, mainly resin, preforms to make plastic bottles, finished plastic bottles, aluminum cans and HFCS, are paid in or determined with reference to the U.S. dollar, and therefore may increase if the U.S. dollar appreciates against the currency of the countries in which Coca-Cola FEMSA operates. We cannot anticipate whether the U.S. dollar will appreciate or depreciate with respect to such currencies in the future. See "Item 4. Information on the Company—Coca-Cola FEMSA—Raw Materials."

Coca-Cola FEMSA's most significant packaging raw material costs arise from the purchase of resin and plastic preforms to make plastic bottles and from the purchase of finished plastic bottles, the prices of which are related to crude oil prices and global resin supply. The average prices that Coca-Cola FEMSA paid for resin and plastic preforms in U.S. dollars in 2014, as compared to 2013 were lower in Mexico, Central America, Colombia and Argentina, remained flat in Venezuela and were higher in Brazil. We cannot assure you that prices will not increase in future periods. During 2014, average sweetener prices in Mexico, Brazil and Argentina were lower as compared to 2013, remained flat in Colombia and Nicaragua and were higher in Venezuela, Costa Rica and Panama. From 2010 through 2014, international sugar prices were volatile due to various factors, including shifting demands, availability and climate issues affecting production and distribution. In all of the countries in which Coca-Cola FEMSA operates, other than Brazil, sugar prices are subject to local regulations and other barriers to market entry that cause Coca-Cola FEMSA to pay in excess of international market prices. See "Item 4. Information on the Company—Coca-Cola FEMSA—Raw Materials." We cannot assure you that Coca-Cola FEMSA's raw material prices will not further increase in the future. Increases in the prices of raw materials would increase Coca-Cola FEMSA's cost of goods sold and adversely affect its financial performance.

Taxes could adversely affect Coca-Cola FEMSA's business.

The countries in which Coca-Cola FEMSA operates may adopt new tax laws or modify existing tax laws to increase taxes applicable to Coca-Cola FEMSA's business or products. Coca-Cola FEMSA's products are subject to certain taxes in many of the countries in which it operates, such as certain countries in Central America, Mexico, Brazil, Venezuela and Argentina, which impose taxes on sparkling beverages. See "Item 4. Information on the Company—Regulatory Matters—Taxation of Beverages." The imposition of new taxes or increases in existing taxes, or changes in the interpretation of tax laws and regulation by tax authorities, may have a material adverse effect on Coca-Cola FEMSA's business, financial condition, prospects and results.

Tax legislation in some of the countries in which Coca-Cola FEMSA operates have recently been subject to major changes. See "Item 4. Information on the Company—Regulatory Matters—Mexican Tax Reform" and Item 4. Information on the Company—Regulatory Matters—Other Recent Tax Reforms." We cannot assure you that these reforms or other reforms adopted by governments in the countries in which Coca-Cola FEMSA operates will not have a material adverse effect on its business, financial condition and results of operation.

Regulatory developments may adversely affect Coca-Cola FEMSA's business.

Coca-Cola FEMSA is subject to regulation in each of the territories in which it operates. The principal areas in which Coca-Cola FEMSA is subject to regulation are water, environment, labor, taxation, health and antitrust. Regulation can also affect Coca-Cola FEMSA's ability to set prices for its products. See "Item 4. Information on the Company—Regulatory Matters." The adoption of new laws or regulations or a stricter interpretation or enforcement thereof in the countries in which Coca-Cola FEMSA operates may increase its operating costs or impose restrictions on its operations which, in turn, may adversely affect Coca-Cola FEMSA's financial condition, business and results. In particular, environmental standards are becoming more stringent in several of the countries in which Coca-Cola FEMSA operates, and Coca-Cola FEMSA is in the process of complying with these standards; however we cannot assure you that in any event Coca-Cola FEMSA will be able to meet any timelines for compliance established by the relevant regulatory authorities. See "Item 4. Information on the Company—Regulatory Matters—Environmental Matters." Further changes in current regulations may result in an increase in compliance costs, which may have an adverse effect on Coca-Cola FEMSA's future results or financial condition.

Voluntary price restraints or statutory price controls have been imposed historically in several of the countries in which Coca-Cola FEMSA operates. Currently, there are no price controls on Coca-Cola FEMSA's products in any of the territories in which it has operations, except for those in Argentina, where authorities directly supervise five of Coca-Cola FEMSA's products sold through supermarkets as a measure to control inflation, and Venezuela, where the government has imposed price controls on certain of Coca-Cola FEMSA's products, including bottled water, and has recently imposed a limit on profits earned on the sale of goods, including Coca-Cola FEMSA's products, seeking to maintain price stability of, and equal access to, goods and services. If Coca-Cola FEMSA exceeds such limit on profits, it may be forced to reduce the prices of its products in Venezuela, which would in turn adversely affect its business and results of operations. In addition, consumer protection laws in Venezuela are subject to continuing review and changes, and any such changes may have an adverse impact on Coca-Cola FEMSA. We cannot assure you that existing or future regulations in Venezuela relating to goods and services will not result in increased limits on profits or a forced reduction of prices affecting Coca-Cola FEMSA's products, which could have a negative effect on its results of operations. The imposition of these restrictions or voluntary price restraints in other territories may have an adverse effect on Coca-Cola FEMSA's results and financial position. See "Item 4. Information on the Company—Regulatory Matters—Price Controls." We cannot assure you that governmental authorities in any country where Coca-Cola FEMSA operates will not impose statutory price controls or that Coca-Cola FEMSA will not need to implement voluntary price restraints in the future.

Unfavorable results of legal proceedings could have an adverse effect on Coca-Cola FEMSA's results or financial condition.

Coca-Cola FEMSA's operations have from time to time been and may continue to be subject to investigations and proceedings by antitrust authorities, and litigation relating to alleged anticompetitive practices. Coca-Cola FEMSA has also been subject to investigations and proceedings on environmental and labor matters. We cannot assure you that these investigations and proceedings will not have an adverse effect on Coca-Cola FEMSA's results or financial condition. See "Item 8. Financial Information—Legal Proceedings."

Weather conditions may adversely affect Coca-Cola FEMSA's results.

Lower temperatures, higher rainfall and other adverse weather conditions such as typhoons and hurricanes may negatively impact consumer patterns, which may result in lower per capita consumption of Coca-Cola FEMSA's beverage offerings. Additionally, such adverse weather conditions may affect road infrastructure and points of sale in the territories in which Coca-Cola FEMSA operates and limit Coca-Cola FEMSA's ability to sell and distribute its products, thus affecting its results.

Coca-Cola FEMSA may not be able to successfully integrate its recent acquisitions and achieve the operational efficiencies and/or expected synergies.

Coca-Cola FEMSA has and may continue to acquire bottling operations and other businesses. A key element to achieve the benefits and expected synergies of Coca-Cola FEMSA's recent and future acquisitions and/or mergers is to integrate the operation of acquired or merged businesses into its operations in a timely and effective manner. Coca-Cola FEMSA may incur unforeseen liabilities in connection with acquiring, taking control of, or managing bottling operations and other businesses and may encounter difficulties and unforeseen or additional costs in restructuring and integrating them into its operating structure. We cannot assure you that these efforts will be successful or completed as expected by Coca-Cola FEMSA, and Coca-Cola FEMSA's business, results and financial condition could be adversely affected if it is unable to do so.

Political and social events in the countries in which Coca-Cola FEMSA operates may significantly affect its operations.

Political and social events in the countries in which Coca-Cola FEMSA operates, as well as changes in governmental policies may have an adverse effect on Coca-Cola FEMSA's business, results of operations and financial condition. In recent years, some of the governments in the countries in which Coca-Cola FEMSA operates have implemented and may continue to implement significant changes in laws, public policy and/or regulations that could affect the political and social conditions in these countries. Any such changes may have an adverse effect on Coca-Cola FEMSA's business, results of operations and financial condition. We cannot assure you that political or social developments in any of the countries in which Coca-Cola FEMSA operates, such as the election of new administrations, political disagreements, civil disturbances and the rise in violence and perception of violence, over which Coca-Cola FEMSA has no control, will not have a corresponding adverse effect on the local or global markets or on Coca-Cola FEMSA's business, results of operations and financial condition.

FEMSA Comercio

Competition from other retailers in Mexico could adversely affect FEMSA Comercio's business.

The Mexican retail sector is highly competitive. FEMSA participates in the retail sector primarily through FEMSA Comercio. FEMSA Comercio's OXXO stores face competition from small-format stores like 7-Eleven, Extra, Super City, Círculo K stores and other numerous chains of retailers across Mexico, from other regional small-format retailers to small informal neighborhood stores. In particular, small informal neighborhood stores can sometimes avoid regulatory oversight and taxation, enabling them to sell certain products at below market prices. In addition, these small informal neighborhood stores could improve their technological capabilities so as to enable credit card transactions and electronic payment of utility bills, which would diminish FEMSA Comercio's competitive advantage. FEMSA Comercio may face additional competition from new market entrants. Increased competition may limit the number of new locations available to FEMSA Comercio and require FEMSA Comercio to modify its product offering or pricing. In addition, consumers may prefer alternative products or store formats offered by competitors. As a result, FEMSA Comercio's results and financial position may be adversely affected by competition in the future.

Sales of OXXO small-format stores may be adversely affected by changes in economic conditions in Mexico.

Small-format stores often sell certain products at a premium. The small-format store market is thus highly sensitive to economic conditions, since an economic slowdown is often accompanied by a decline in consumer purchasing power, which in turn results in a decline in the overall consumption of FEMSA Comercio's main product categories. During periods of economic slowdown, OXXO stores may experience a decline in traffic per store and purchases per customer, and this may result in a decline in FEMSA Comercio's results.

Regulatory changes may adversely affect FEMSA Comercio's business.

In Mexico, FEMSA Comercio is subject to regulation in areas such as labor, taxation and local permits. The adoption of new laws or regulations, or a stricter interpretation or enforcement of existing laws and regulations, may increase operating costs or impose restrictions on FEMSA Comercio's operations which, in turn, may adversely affect FEMSA Comercio's financial condition, business and results. Further changes in current regulations may negatively impact traffic, revenues, operational costs and commercial practices, which may have an adverse effect on FEMSA Comercio's future results or financial condition.

Taxes could adversely affect FEMSA Comercio's business.

Mexico, where FEMSA Comercio primarily operates, may adopt new tax laws or modify existing laws to increase taxes applicable to FEMSA Comercio's business or products. The imposition of new taxes or increases in existing taxes, or changes in the interpretation of tax laws and regulation by tax authorities, may have a material adverse effect on FEMSA Comercio's business, financial condition, prospects and results. See "Item 4. Information on the Company—Regulatory Matters—Mexican Tax Reform."

FEMSA Comercio may not be able to maintain its historic growth rate.

FEMSA Comercio increased the number of OXXO stores at a compound annual growth rate of 11.1% from 2010 to 2014. The growth in the number of OXXO stores has driven growth in total revenue and results at FEMSA Comercio over the same period. As the overall number of stores increases, percentage growth in the number of OXXO stores is likely to decrease. In addition, as small-format store penetration in Mexico grows, the number of viable new store locations may decrease, and new store locations may be less favorable in terms of same-store sales, average ticket and store traffic. As a result, FEMSA Comercio's future results and financial condition may not be consistent with prior periods and may be characterized by lower growth rates in terms of total revenue and results. In Colombia, FEMSA Comercio may not be able to maintain similar historic growth rates to those in Mexico.

FEMSA Comercio's business depends heavily on information technology.

FEMSA Comercio invests aggressively in information technology (which we refer to as IT) in order to maximize its value generation potential. Given the rapid speed at which FEMSA Comercio adds new services and products to its commercial offerings, the development of IT systems, hardware and software needs to keep pace with the growth of the business. If these systems became obsolete or if planning for future IT investments were inadequate, it could affect FEMSA Comercio's business by reducing the flexibility of its value proposition to consumers or by increasing its operating complexity, either of which could adversely affect FEMSA Comercio's revenue-per-store trends.

FEMSA Comercio's business could be adversely affected by a failure, interruption, or breach of our IT system.

FEMSA Comercio's business relies heavily on its advanced IT system to effectively manage its data, communications, connectivity, and other business processes. Although we constantly improve our IT system and protect it with advanced security measures, it may still be subject to defects, interruptions, or security breaches such as viruses or data theft. Such a defect, interruption, or breach could adversely affect FEMSA Comercio's results or financial position.

FEMSA Comercio's business may be adversely affected by an increase in the price of electricity.

The performance of FEMSA Comercio's stores would be adversely affected by increases in the price of utilities on which the stores depend, such as electricity. Although the price of electricity in Mexico has remained stable recently, it could potentially increase as a result of inflation, shortages, interruptions in supply, or other reasons, and such an increase could adversely affect our results or financial position.

FEMSA Comercio's business acquisitions may lead to decreased profit margins.

FEMSA Comercio has recently entered into new markets through the acquisition of other small-format retail businesses. FEMSA Comercio continued with this strategy in 2014 and may continue it into the future. These new businesses are currently less profitable than OXXO, and might therefore marginally dilute FEMSA Comercio's margins in the short to medium term.

Risks Related to Our Holding of Heineken N.V. and Heineken Holding N.V. Shares

FEMSA does not control Heineken N.V.'s and Heineken Holding N.V.'s decisions.

On April 30, 2010, FEMSA announced the closing of the transaction pursuant to which FEMSA agreed to exchange 100% of its beer operations for a 20% economic interest in Heineken N.V. and Heineken Holding N.V. (which, together with their respective subsidiaries, we refer to as Heineken or the Heineken Group). As a consequence of this transaction, which we refer to as the Heineken transaction, FEMSA now participates in the Heineken Holding N.V. Board of Directors, which we refer to as the Heineken Holding Board, and in the Heineken N.V. Supervisory Board, which we refer to as the Heineken Supervisory Board. However, FEMSA is not a majority or controlling shareholder of Heineken N.V. or Heineken Holding N.V., nor does it control the decisions of the Heineken Holding Board or the Heineken Supervisory Board may not be consistent with or may not consider the interests of FEMSA's shareholders or may be adverse to the interests of FEMSA's shareholders. Additionally, FEMSA has agreed not to disclose non-public information and decisions taken by Heineken.

Heineken is present in a large number of countries.

Heineken is a global brewer and distributor of beer in a large number of countries. As a consequence of the Heineken transaction, FEMSA shareholders are indirectly exposed to the political, economic and social circumstances affecting the markets in which Heineken is present, which may have an adverse effect on the value of FEMSA's interest in Heineken, and, consequently, the value of FEMSA shares.

The Mexican peso may strengthen compared to the Euro.

In the event of a depreciation of the euro against the Mexican peso, the fair value of FEMSA's investment in Heineken's shares will be adversely affected.

Furthermore, the cash flow that is expected to be received in the form of dividends from Heineken will be in euros, and therefore, in the event of a depreciation of the euro against the Mexican peso, the amount of expected cash flow will be adversely affected.

Heineken N.V. and Heineken Holding N.V. are publicly listed companies.

Heineken N.V. and Heineken Holding N.V. are listed companies whose stock trades publicly and is subject to market fluctuation. A reduction in the price of Heineken N.V. or Heineken Holding N.V. shares would result in a reduction in the economic value of FEMSA's participation in Heineken.

Risks Related to Our Principal Shareholders and Capital Structure

A majority of our voting shares are held by a voting trust, which effectively controls the management of our company, and the interests of which may differ from those of other shareholders.

As of March 19, 2015, a voting trust, of which the participants are members of seven families, owned 38.69% of our capital stock and 74.86% of our capital stock with full voting rights, consisting of the Series B Shares. Consequently, the voting trust has the power to elect a majority of the members of our board of directors and to play a significant or controlling role in the outcome of substantially all matters to be decided by our board of directors or our shareholders. The interests of the voting trust may differ from those of our other shareholders. See "Item 7. Major Shareholders and Related Party Transactions" and "Item 10. Additional Information—Bylaws—Voting Rights and Certain Minority Rights."

Holders of Series D-B and D-L Shares have limited voting rights.

Holders of Series D-B and D-L Shares have limited voting rights and are only entitled to vote on specific matters, such as certain changes in the form of our corporate organization, dissolution, or liquidation, a merger with a company with a distinct corporate purpose, a merger in which we are not the surviving entity, a change of our jurisdiction of incorporation, the cancellation of the registration of the Series D-B and D-L Shares and any other matters that expressly require approval from such holders under the Mexican Securities Law. As a result of these limited voting rights, Series D-B and D-L holders will not be able to influence our business or operations. See "Item 7. Major Shareholders and Related Party Transactions—Major Shareholders" and "Item 10. Additional Information—Bylaws—Voting Rights and Certain Minority Rights."

Holders of ADSs may not be able to vote at our shareholder meetings.

Our shares are traded on the New York Stock Exchange, or NYSE, in the form of ADSs. We cannot assure you that holders of our shares in the form of ADSs will receive notice of shareholders' meetings from our ADS depositary in sufficient time to enable such holders to return voting instructions to the ADS depositary in a timely manner. In the event that instructions are not received with respect to any shares underlying ADSs, the ADS depositary will, subject to certain limitations, grant a proxy to a person designated by us in respect of these shares. In the event that this proxy is not granted, the ADS depositary will vote these shares in the same manner as the majority of the shares of each class for which voting instructions are received.

Holders of BD Units in the United States and holders of ADSs may not be able to participate in any future preemptive rights offering and as a result may be subject to dilution of their equity interests.

Under applicable Mexican law, if we issue new shares for cash as a part of a capital increase, other than in connection with a public offering of newly issued shares or treasury stock, we are generally required to grant our shareholders the right to purchase a sufficient number of shares to maintain their existing ownership percentage. Rights to purchase shares in these circumstances are known as preemptive rights. By law, we may not allow holders of our shares or ADSs who are located in the United States to exercise any preemptive rights in any future capital increases unless (1) we file a registration statement with the U.S. Securities and Exchange Commission, which we refer to as the SEC, with respect to that future issuance of shares or (2) the offering qualifies for an exemption from the registration requirements of the U.S. Securities Act of 1933. At the time of any future capital increase, we will evaluate the costs and potential liabilities associated with filing a registration statement with the SEC, as well as the benefits of preemptive rights to holders of our shares in the form of ADSs in the United States and any other factors that we consider important in determining whether to file a registration statement.

We may decide not to file a registration statement with the SEC to allow holders of our shares or ADSs who are located in the United States to participate in a preemptive rights offering. In addition, under current Mexican law, the sale by the ADS depositary of preemptive rights and the distribution of the proceeds from such sales to the holders of our shares in the form of ADSs is not possible. As a result, the equity interest of holders of our shares in the form of ADSs would be diluted proportionately. See "Item 10. Additional Information—Bylaws—Preemptive Rights."

The protections afforded to minority shareholders in Mexico are different from those afforded to minority shareholders in the United States.

Under Mexican law, the protections afforded to minority shareholders are different from, and may be less than, those afforded to minority shareholders in the United States. Mexican laws do not provide a remedy to shareholders relating to violations of fiduciary duties. There is no procedure for class actions as such actions are conducted in the United States and there are different procedural requirements for bringing shareholder lawsuits against directors for the benefit of companies. Therefore, it may be more difficult for minority shareholders to enforce their rights against us, our directors or our controlling shareholders than it would be for minority shareholders of a United States company.

Investors may experience difficulties in enforcing civil liabilities against us or our directors, officers and controlling persons.

FEMSA is organized under the laws of Mexico, and most of our directors, officers and controlling persons reside outside the United States. In addition, nearly all or a substantial portion of our assets and the assets of our subsidiaries are located outside the United States. As a result, it may be difficult for investors to effect service of process within the United States on such persons or to enforce judgments against them, including any action based on civil liabilities under the U.S. federal securities laws. There is doubt as to the enforceability against such persons in Mexico, whether in original actions or in actions to enforce judgments of U.S. courts, of liabilities based solely on the U.S. federal securities laws.

Developments in other countries may adversely affect the market for our securities.

The market value of securities of Mexican companies is, to varying degrees, influenced by economic and securities market conditions in other emerging market countries. Although economic conditions are different in each country, investors' reaction to developments in one country can have effects on the securities of issuers in other countries, including Mexico. We cannot assure you that events elsewhere, especially in emerging markets, will not adversely affect the market value of our securities.

The failure or inability of our subsidiaries to pay dividends or other distributions to us may adversely affect us and our ability to pay dividends to holders of ADSs.

We are a holding company. Accordingly, our cash flows are principally derived from dividends, interest and other distributions made to us by our subsidiaries. Currently, our subsidiaries do not have contractual obligations that require them to pay dividends to us. In addition, debt and other contractual obligations of our subsidiaries may in the future impose restrictions on our subsidiaries' ability to make dividend or other payments to us, which in turn may adversely affect our ability to pay dividends to shareholders and meet our debt and other obligations. As of March 31, 2015, we had no restrictions on our ability to pay dividends. Given the 2010 exchange of 100% of our ownership of the business of Cuauhtémoc Moctezuma Holding, S.A. de C.V. (formerly FEMSA Cerveza, S.A. de C.V.) (which we refer to as Cuauhtémoc Moctezuma or FEMSA Cerveza) for a 20% economic interest in Heineken, our non-controlling shareholder position in Heineken means that we will be unable to require payment of dividends with respect to the Heineken shares.

Risks Related to Mexico and the Other Countries in Which We Operate

Adverse economic conditions in Mexico may adversely affect our financial position and results.

We are a Mexican corporation, and our Mexican operations are our single most important geographic territory. For the year ended December 31, 2014, 68% of our consolidated total revenues were attributable to Mexica and at the net income level the percentage attributable to our Mexican operations is further reduced. During 2011, 2012 and 2013 the Mexican gross domestic product, or GDP, increased by approximately 4.0%, 4.0% and 1.4%, respectively, and in 2014 it only increased by approximately 2.1% on an annualized basis compared to 2013, due to lower performance from the mining, transportation and warehousing sectors in addition to a tough consumer environment. We cannot assure you that such conditions will not have a material adverse effect on our results and financial position going forward. The Mexican economy continues to be heavily influenced by the U.S. economy, and therefore, deterioration in economic conditions in, or delays in recovery of, the U.S. economy may hinder any recovery in Mexico. In the past, Mexico has experienced both prolonged periods of weak economic conditions and deteriorations in economic conditions that have had a negative impact on our results.

Our business may be significantly affected by the general condition of the Mexican economy, or by the rate of inflation in Mexico, interest rates in Mexico and exchange rates for, or exchange controls affecting, the Mexican peso. Decreases in the growth rate of the Mexican economy, periods of negative growth and/or increases in inflation or interest rates may result in lower demand for our products, lower real pricing of our products or a shift to lower margin products. Because a large percentage of our costs and expenses are fixed, we may not be able to reduce costs and expenses upon the occurrence of any of these events, and our profit margins may suffer as a result.

In addition, an increase in interest rates in Mexico would increase the cost of our debt and would cause an adverse effect on our financial position and results. Mexican peso-denominated debt constituted 42.7% of our total debt as of December 31, 2014.

Depreciation of the Mexican peso relative to the U.S. dollar could adversely affect our financial position and results.

Depreciation of the Mexican peso relative to the U.S. dollar increases the cost to us of a portion of the raw materials we acquire, the price of which is paid in or determined with reference to U.S. dollars, and of our debt obligations denominated in U.S. dollars, and thereby negatively affects our financial position and results. A severe devaluation or depreciation of the Mexican peso may result in disruption of the international foreign exchange markets and may limit our ability to transfer or to convert Mexican pesos into U.S. dollars and other currencies for the purpose of making timely payments of interest and principal on our U.S. dollar-denominated debt or obligations in other currencies. The Mexican peso is a free-floating currency and as such, it experiences exchange rate fluctuations relative to the U.S. dollar over time. During 2011, 2012 and 2013, the Mexican peso experienced fluctuations relative to the U.S. dollar consisting of 12.7% of depreciation, 7.1% of recovery and 1.0% of depreciation, respectively, compared to the years of 2010, 2011 and 2012. During 2014, the Mexican peso experienced a depreciation relative to the U.S. dollar of approximately 12.6% compared to 2013. In the first quarter of 2015, the Mexican peso appreciated approximately 3.2% relative to the U.S. dollar compared to the fourth quarter of 2014.

While the Mexican government does not currently restrict, and since 1982 has not restricted, the right or ability of Mexican or foreign persons or entities to convert Mexican pesos into U.S. dollars or to transfer other currencies out of Mexico, the Mexican government could institute restrictive exchange rate policies in the future, as it has done in the past. Currency fluctuations may have an adverse effect on our financial position, results and cash flows in future periods.

When the financial markets are volatile, as they have been in recent periods, our results may be substantially affected by variations in exchange rates and commodity prices, and to a lesser degree, interest rates. These effects include foreign exchange gain and loss on assets and liabilities denominated in U.S. dollars, fair value gain and loss on derivative financial instruments, commodities prices and changes in interest income and interest expense. These effects can be much more volatile than our operating performance and our operating cash flows.

Political events in Mexico could adversely affect our operations.

Mexican political events may significantly affect our operations. Presidential elections in Mexico occur every six years, with the most recent one occurring in July 2012. Enrique Peña Nieto, a member of the *Partido Revolucionario Institucional*, was elected as the president of Mexico and took office on December 1, 2012. In addition, the Mexican Congress has recently approved a number of structural reforms intended to modernize certain sectors of and foster growth in the Mexican economy, and is continuing to approve further reforms. Now two years into his term, President Peña Nieto will face significant challenges as the structural reforms approved by the Mexican Congress begin having an effect on the Mexican economy and population. Furthermore, no single party has a majority in the Senate or the *Cámara de Diputados* (House of Representatives), and the absence of a clear majority by a single party could result in government gridlock and political uncertainty. We cannot provide any assurances that political developments in Mexico, over which we have no control, will not have an adverse effect on our business, financial condition, results and prospects.

Security risks in Mexico could increase, and this could adversely affect our results.

The presence of violence among drug cartels, and between these and the Mexican law enforcement and armed forces, pose a risk to our business. Organized criminal activity and related violent incidents have decreased relative to 2012 and 2013, but remain prevalent in some parts of Mexico. These incidents are relatively concentrated along the northern Mexican border, as well as in certain other Mexican states such as Sinaloa, Michoacán and Guerrero. The north of Mexico is an important region for our retail operations, and an increase in crime rates could negatively affect our sales and customer traffic, increase our security expenses, and result in higher turnover of personnel or damage to the perception of our brands. This situation could worsen and adversely impact our business and financial results because consumer habits and patterns adjust to the increased perceived and real security risks, as people refrain from going out as much and gradually shift some on-premise consumption to off-premise consumption of food and beverages on certain social occasions.

Depreciation of local currencies in other Latin American countries in which we operate may adversely affect our financial position.

The devaluation of the local currencies against the U.S. dollar in our non-Mexican territories can increase our operating costs in these countries, and depreciation of the local currencies against the Mexican peso can negatively affect our results for these countries. In recent years, the value of the currency in the countries in which we operate has been relatively stable relative to the Mexican peso, except in Venezuela. During 2014, in addition to Venezuela, the currencies of Brazil and Argentina also depreciated against the Mexican peso. Future currency devaluation or the imposition of exchange controls in any of these countries, or in Mexico, would have an adverse effect on our financial position and results.

We have operated under exchange controls in Venezuela since 2003, which limits our ability to remit dividends abroad or make payments other than in local currency and that may increase the real price paid for raw materials and services purchased in local currency. We have historically used the official exchange rate (currently 6.30 bolivars to US\$ 1.00) in our Venezuelan operations. Nonetheless, since the beginning of 2014, the Venezuelan government announced a series of changes to the Venezuelan exchange control regime.

In January 2014, the Venezuelan government announced an exchange rate determined by the state-run system known as the *Sistema Complementario de Administración de Divisas*, or SICAD. In March 2014, the Venezuelan government announced a new law that authorized an alternative method of exchanging Venezuelan bolivars to U.S. dollars known as SICAD II. In February 2015, the Venezuelan government announced that it was replacing SICAD II with a new market-based exchange rate determined by the system known as the Sistema Marginal de Divisas, or SIMADI. The SICAD determines the exchange rates based on limited periodic sales of U.S. dollars through auctions in which only entities authorized by the Venezuelan government may participate, while SIMADI determines the exchange rates based on supply and demand of U.S. dollars, in which participation does not require authorization by the Venezuelan government. The SICAD and SIMADI exchange rates in effect as of April 17, 2015, were 12.00 and 196.66 bolivars per US\$ 1.00, respectively.

We translated our results of operations in Venezuela for the full year ended December 31, 2014 into our reporting currency, the Mexican peso, using the SICAD II exchange rate of 49.99 bolivars to US\$ 1.00, which was the exchange rate in effect as of such date. As a result, we recognized a reduction in equity of Ps. 11,836 million as of December 31, 2014 and as of such date, our foreign direct investment in Venezuela was Ps. 4,015 million. This reduction adversely affected our comprehensive income for the year ended December 31, 2014. In addition, the translation of our Venezuelan results adversely affected our financial results of operation in the amount of Ps. 1,895 million for the year ended December 31, 2014.

Based upon our specific facts and circumstances, we anticipate using the SIMADI exchange rate to translate our future results of operations in Venezuela into our reporting currency, the Mexican peso, commencing with our results for the first quarter of 2015. This translation effect will further adversely affect our comprehensive income and financial position. The Venezuelan government may announce further changes to the exchange rate system in the future. To the extent a higher exchange rate is applied to our investment in Venezuela in future periods as a result of changes to existing regulations, subsequently adopted regulations or otherwise, we could be required to further reduce the amount of our foreign direct investment in Venezuela and our comprehensive income in Venezuela and financial condition could be further adversely affected. More generally, future currency devaluations or the imposition of exchange controls in any of the countries in which we operate may potentially increase our operating costs, which could have an adverse effect on our financial position and comprehensive income.

ITEM 4. INFORMATION ON THE COMPANY

The Company

Overview

We are a Mexican company headquartered in Monterrey, Mexico, and our origin dates back to 1890. Our company was incorporated on May 30, 1936 and has a duration of 99 years. The duration can be extended indefinitely by resolution of our shareholders. Our legal name is Fomento Económico Mexicano, S.A.B. de C.V., and in commercial contexts we frequently refer to ourselves as FEMSA. Our principal executive offices are located at General Anaya No. 601 Pte., Colonia Bella Vista, Monterrey, Nuevo León 64410, Mexico. Our telephone number at this location is (52-81) 8328-6000. Our website is www.femsa.com. We are organized as a *sociedad anónima bursátil de capital variable* under the laws of Mexico.

We conduct our operations through the following principal holding companies, each of which we refer to as a principal sub-holding company:

- · Coca-Cola FEMSA, which engages in the production, distribution and marketing of beverages;
- FEMSA Comercio, which operates small-format stores; and
- CB Equity, which holds our investment in Heineken.

Corporate Background

FEMSA traces its origins to the establishment of Mexico's first brewery, Cervecería Cuauhtémoc, S.A., which we refer to as Cuauhtémoc, which was founded in 1890 by four Monterrey businessmen: Francisco G. Sada, José A. Muguerza, Isaac Garza and José M. Schneider. Descendants of certain of the founders of Cuauhtémoc are participants of the voting trust that controls the management of our company.

The strategic integration of our company dates back to 1936 when our packaging operations were established to supply crown caps to the brewery. During this period, these operations were part of what was known as the Monterrey Group, which also included interests in banking, steel and other packaging operations.

In 1974, the Monterrey Group was split between two branches of the descendants of the founding families of Cuauhtémoc. The steel and other packaging operations formed the basis for the creation of Corporación Siderúrgica, S.A. (now Alfa, S.A.B. de C.V.), controlled by the Garza Sada family, and the beverage and banking operations were consolidated under the Valores Industriales, S.A. de C.V. (the corporate predecessor of FEMSA) corporate umbrella controlled by the Garza Lagüera family. FEMSA's shares were first listed on what is now the Bolsa Mexicana de Valores, S.A.B. de C.V. (which we refer to as the Mexican Stock Exchange) on September 19, 1978. Between 1977 and 1981, FEMSA diversified its operations through acquisitions in the soft drinks and mineral water industries, the establishment of the first stores under the trade name OXXO and other investments in the hotel, construction, auto parts, food and fishing industries, which were considered non-core businesses and were subsequently divested.

In the 1990s, we began a series of strategic transactions to strengthen the competitive positions of our operating subsidiaries. These transactions included the sale of a 30% strategic interest in Coca-Cola FEMSA to a wholly-owned subsidiary of The Coca-Cola Company and a subsequent public offering of Coca-Cola FEMSA shares, both of which occurred in 1993. Coca-Cola FEMSA listed its L shares on the Mexican Stock Exchange and, in the form of ADS, on the New York Stock Exchange.

In 1998, we completed a reorganization that changed our capital structure by converting our outstanding capital stock at the time of the reorganization into BD Units and B Units, and united the shareholders of FEMSA and the former shareholders of Grupo Industrial Emprex, S.A. de C.V. (which we refer to as Emprex) at the same corporate level through an exchange offer that was consummated on May 11, 1998. As part of the reorganization, FEMSA listed ADSs on the NYSE representing BD Units, and listed the BD Units and its B Units on the Mexican Stock Exchange.

In May 2003, our subsidiary Coca-Cola FEMSA expanded its operations throughout Latin America by acquiring 100% of Panamerican Beverages, Inc., which we refer to as Panamco, then the largest soft drink bottler in Latin America in terms of sales volume in 2002. Through its acquisition of Panamco, Coca-Cola FEMSA began producing and distributing *Coca-Cola* trademark beverages in additional territories in Mexico, Central America, Colombia, Venezuela and Brazil, along with bottled water, beer and other beverages in some of these territories. The Coca-Cola Company and its subsidiaries received Series D Shares in exchange for their equity interest in Panamco of approximately 25%.

In April 2008, FEMSA shareholders approved a proposal to amend our bylaws in order to preserve the unit structure for our shares that has been in place since May 1998, and to maintain our existing share structure beyond May 11, 2008. Our bylaws previously provided that on May 11, 2008 our Series D-B Shares would convert into Series B Shares and our Series D-L Shares would convert into Series L Shares with limited voting rights. In addition, our bylaws provided that, on May 11, 2008, our current unit structure would cease to exist and each of our B Units would be unbundled into five Series B Shares, while each BD Unit would unbundle into three Series B Shares and two newly issued Series L Shares. Following the April 22, 2008 shareholder approvals, the automatic conversion of our share and unit structures no longer exist, and, absent shareholder action, our share structure will continue to be comprised of Series B Shares, which must represent not less than 51% of our outstanding capital stock, and Series D-B and Series D-L Shares, which together may represent up to 49% of our outstanding capital stock. Our Unit structure, absent shareholder action, will continue to consist of B Units, which bundle five Series B Shares, and BD Units, which bundle one Series B Share, two Series D-B Shares and two Series D-L Shares. See "Item 9. The Offer and Listing—Description of Securities."

In January 2010, FEMSA announced that its Board of Directors unanimously approved a definitive agreement under which FEMSA would exchange its FEMSA Cerveza business for a 20% economic interest in Heineken, one of the world's leading brewers. In April 2010, FEMSA announced the closing of the transaction, after Heineken N.V., Heineken Holding N.V. and FEMSA held their corresponding AGMs and approved the transaction. Under the terms of the agreement, FEMSA received 43,018,320 shares of Heineken Holding N.V. and 43,009,699 shares of Heineken N.V., with an additional 29,172,504 shares of Heineken N.V. (which shares we refer to as the Allotted Shares) delivered pursuant to an allotted share delivery instrument, or the ASDI. Heineken also assumed US\$ 2.1 billion of indebtedness, including FEMSA Cerveza's unfunded pension obligations. The Allotted Shares were delivered to FEMSA in several installments during 2010 and 2011, with the final installment delivered on October 5, 2011. As of December 31, 2014, FEMSA's interest in Heineken N.V. represented 12.53% of Heineken N.V.'s outstanding capital and 14.94% of Heineken Holding N.V.'s outstanding capital, resulting in our 20% economic interest in the Heineken Group. The principal terms of the Heineken transaction documents are summarized below in "Item 10. Additional Information—Material Contracts."

In 2012, Coca-Cola FEMSA began the construction of a production plant in Minas Gerais, Brazil, which was completed and began operations in November 2014. This project required an investment of R\$584 million Brazilian reais (equivalent to approximately US\$ 260 million). It is expected that the plant will generate approximately 700 direct and indirect jobs. The plant is located on a parcel of land 320,000 square meters in size, and it is expected that by the end of 2015 the annual production capacity will be approximately 1.2 billion liters of sparkling beverages (or approximately 200 million unit cases), representing an increase of approximately 62% as compared to the current installed capacity of Coca-Cola FEMSA's plant in Belo Horizonte, Brazil.

In May 2012, Coca-Cola FEMSA closed its merger with Grupo Fomento Queretano, with operations mainly in the state of Querétaro, as well as in parts of the states of Mexico, Hidalgo, and Guanajuato.

On September 24, 2012, FEMSA signed definitive agreements to sell its wholly owned subsidiary Industria Mexicana de Quimicos, S.A. de C.V. (which we refer to as Quimiproductos) to a Mexican subsidiary of Ecolab Inc. (NYSE: ECL). Quimiproductos manufactures and provides cleaning and sanitizing products and services related to food and beverage industrial processes, as well as water treatment. The transaction is consistent with FEMSA's long-standing strategy to divest non-core businesses. Quimiproductos was sold on December 31, 2012, resulting in a gain of Ps. 871 million.

In 2013, Coca-Cola FEMSA began the construction of a production plant in Tocancipá, Colombia, which was completed and began operations in February 2015. This project required an investment of 382 billion Colombian pesos (approximately US\$ 194 million). Coca-Cola FEMSA expects that the plant will generate approximately 800 direct and indirect jobs. Certain permits are currently in process of being obtained, and Coca-Cola FEMSA expects to obtain these pending permits during 2015. Coca-Cola FEMSA is currently operating with water provided by the municipality, as an alternative source. The plant is located on a parcel of land 298,000 square meters in size, and it is expected that by the end of 2015, the annual production capacity will be approximately 730 million liters of sparkling beverages (or approximately 130 million unit cases), representing an increase of approximately 24% as compared to the current installed capacity of Coca-Cola FEMSA's plants in Colombia.

On January 25, 2013, Coca-Cola FEMSA closed the transaction with The Coca-Cola Company to acquire a 51% non-controlling majority stake in CCFPI for US\$ 688.5 million (Ps. 8,904 million) in an all-cash transaction. Coca-Cola FEMSA has an option to acquire the remaining 49% stake in CCFPI at any time during the seven years following the closing date. Coca-Cola FEMSA also has a put option to sell its ownership in CCFPI to The Coca-Cola Company commencing on the fifth anniversary of the closing date and ending on the sixth anniversary of the closing date. Coca-Cola FEMSA currently manages the day-to-day operations of the business; however, during a four-year period ending January 25, 2017 the business plan and other operational decisions must be approved jointly with The Coca-Cola Company. Coca-Cola FEMSA currently recognizes the results of CCFPI using the equity method.

In May 2013, Coca-Cola FEMSA closed its merger with Grupo Yoli, one of the oldest family-owned Coca-Cola bottlers in Mexico, operating mainly in the state of Guerrero as well as in parts of the state of Oaxaca.

On May 2, 2013, FEMSA Comercio through one of its subsidiaries, Cadena Comercial de Farmacias, S.A.P.I. de C.V. (which we refer to as CCF), closed the acquisition of Farmacias YZA, a leading drugstore operator in Southeast Mexico, headquartered in Merida, Yucatan. The founding shareholders of Farmacias YZA hold a 25% stake in CCF. In a separate transaction, on May 13, 2013, CCF acquired Farmacias FM Moderna, a leading drugstore operator in the western state of Sinaloa.

In August 2013, Coca-Cola FEMSA closed its acquisition of Companhia Fluminense de Refrigerantes (which we refer to as Companhia Fluminense), a family owned franchise that operates in parts of the states of São Paulo, Minas Gerais and Rio de Janeiro in Brazil. Companhia Fluminense sold approximately 56.6 million unit cases (including beer) in the twelve months ended March 31, 2013.

In October 2013, the Board of Directors agreed to separate the roles of Chairman of the Board and Chief Executive Officer, ratifying José Antonio Fernández Carbajal as Executive Chairman of the Board and naming Carlos Salazar Lomelín as the new Chief Executive Officer of FEMSA.

In October 2013, Coca-Cola FEMSA closed its acquisition of Spaipa, the second largest family owned franchise in Brazil, with operations in the state of Paraná and in parts of the state of São Paulo.

In December 2013, FEMSA Comercio, through one of its subsidiaries, purchased the operating assets and trademarks of Doña Tota, a leading quick-service restaurant operator in Mexico. The founding shareholders of Doña Tota hold a 20% stake in the FEMSA Comercio subsidiary that now operates the Doña Tota business.

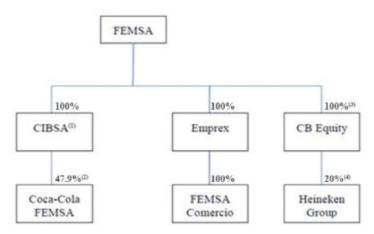
In December 2014, FEMSA Comercio through CCF, agreed to acquire 100% of Farmacias Farmacón, a regional pharmacy chain consisting of 213 stores in the northwestern Mexican states of Sinaloa, Sonora, Baja California and Baja California Sur. The transaction is pending customary regulatory approvals, and is expected to close during the second quarter of 2015.

For more information on Coca-Cola FEMSA's recent transactions, see "Item 4. Information on the Company—Coca-Cola FEMSA."

Ownership Structure

We conduct our business through our principal sub-holding companies as shown in the following diagram and table:

Principal Sub-holding Companies—Ownership Structure As of March 31, 2015



- (1) Compañía Internacional de Bebidas, S.A. de C.V., which we refer to as CIBSA.
- (2) Percentage of issued and outstanding capital stock owned by CIBSA (63.0% of shares with full voting rights).
- (3) Ownership in CB Equity held through various FEMSA subsidiaries.
- (4) Combined economic interest in Heineken N.V. and Heineken Holding N.V.

The following table presents an overview of our operations by reportable segment and by geographic area:

Operations by Segment—Overview Year Ended December 31, 2014 and % of growth (decrease) vs. last year (in million of Mexican pesos, except for employees and percentages)

	Coca-Cola FEI	MSA	FEMSA Come	rcio	CB Equit	ty ⁽¹⁾
Total revenues	Ps. 147,298	(6%)	Ps. 109,624	12%	Ps. —	
Gross Profit	68,382	(6%)	39,386	14%	_	_
Share of the (loss) profit of associates and joint ventures accounted for using the equity						
method, net of taxes	(125)	$(143\%)^{(2)}$	37	236%	5,244	14%
Total assets	212,366	(2%)	43,722	10%	85,742	4%
Employees	83,371	(2%)	110,671	7%	_	_

- (1) CB Equity holds our Heineken N.V. and Heineken Holding N.V. shares.
- (2) Reflects the percentage decrease between the gain of ps. 289 million recorded in 2013 and the loss of ps. 125 million recorded in 2014.

Total Revenues Summary by Segment(1)

	Year Ended December 31,		
	2014	2013	2012
Coca-Cola FEMSA	Ps.147,298	Ps. 156,011	Ps. 147,739
FEMSA Comercio	109,624	97,572	86,433
Other	20,069	17,254	15,899
Consolidated total revenues		Ps.	
	Ps. 263,449	258,097	Ps. 238,309

⁽¹⁾ The sum of the financial data for each of our segments and percentages with respect thereto differ from our consolidated financial information due to intercompany transactions, which are eliminated in consolidation, and certain assets and activities of FEMSA.

Total Revenues Summary by Geographic Area⁽¹⁾

	Year Ended December 31,			
	2014	2013	2012	
Mexico and Central America ⁽²⁾	Ps. 186,736	Ps. 171,726	Ps. 155,576	
South America ⁽³⁾	69,172	55,157	56,444	
Venezuela	8,835	31,601	26,800	
Consolidated total revenues	263,449	258,097	238,309	

- (1) The sum of the financial data for each geographic area differs from our consolidated financial information due to intercompany transactions, which are eliminated in consolidation.
- (2) Central America includes Guatemala, Nicaragua, Costa Rica and Panama. Domestic (Mexico-only) revenues were Ps. 178,125 million, Ps. 163,351 million and Ps. 148,098 million for the years ended December 31, 2014, 2013 and 2012, respectively.
- (3) South America includes Brazil, Colombia and Argentina. South America revenues include Brazilian revenues of Ps. 45,799 million, Ps. 31,138 million and Ps. 30,930 million; Colombian revenues of Ps. 14,207 million, Ps. 13,354 million and Ps. 14,597 million; and Argentine revenues of Ps. 9,714 million, Ps. 10,729 million and Ps. 10,270 million, for the years ended December 31, 2014, 2013 and 2012, respectively.

Significant Subsidiaries

The following table sets forth our significant subsidiaries as of December 31, 2014:

	Jurisdiction of	Percentage
Name of Company	Establishment	Owned
CIBSA:	Mexico	100.0%
Coca-Cola FEMSA	Mexico	47.9%(1)
Emprex:	Mexico	100.0%
FEMSA Comercio	Mexico	100.0%
CB Equity ⁽²⁾	United Kingdom	100.0%

- (1) Percentage of capital stock. FEMSA, through CIBSA, owns 63.0% of the shares of Coca-Cola FEMSA with full voting rights.
- (2) Ownership in CB Equity held through various FEMSA subsidiaries. CB Equity holds our Heineken N.V and Heineken Holding N.V. shares.

Business Strategy

FEMSA is a leading company that participates in the beverage industry through Coca-Cola FEMSA, the largest franchise bottler of Coca-Cola products in the world; and in the beer industry, through its ownership of the second largest equity stake in Heineken, one of the world's leading brewers with operations in over 70 countries. In the retail industry FEMSA participates with FEMSA Comercio, operating various small-format store chains including OXXO, the largest and fastest-growing in the Americas. Additionally, through its strategic businesses, FEMSA provides logistics, point-of-sale refrigeration solutions and plastics solutions to FEMSA's business units and third-party clients.

We understand the importance of connecting with our end consumers by interpreting their needs, and ultimately delivering the right products to them for the right occasions and the optimal value proposition. We strive to achieve this by developing brand value, expanding our significant distribution capabilities, and improving the efficiency of our operations while aiming to reach our full potential. We continue to improve our information gathering and processing systems in order to better know and understand what our consumers want and need, and we are improving our production and distribution by more efficiently leveraging our asset base.

We believe that the competencies that our businesses have developed can be replicated in other geographic regions. This underlying principle guided our consolidation efforts, which led to our current continental footprint. We have presence in Mexico, Central and South America and the Philippines including some of the most populous metropolitan areas in Latin America—which has provided us with opportunities to create value through both an improved ability to execute our strategies and the use of superior marketing tools. We have also increased our capabilities to operate and succeed in other geographic regions, by developing management to gain an understanding of local consumer needs. Going forward, we intend to use those capabilities to continue our international expansion of both Coca-Cola FEMSA and FEMSA Comercio, expanding both our geographic footprint and our presence in the non-alcoholic beverage industry and small box retail formats, as well as taking advantage of potential opportunities to leverage our skill set and key competencies.

Our objective is to create economic, social and environmental value for our stakeholders—including our employees, our consumers, our shareholders and the enterprises and institutions within our society—now and into the future.

Coca-Cola FEMSA

Overview

Coca-Cola FEMSA is the largest franchise bottler of Coca-Cola trademark beverages in the world. It operates in territories in the following countries:

- Mexico a substantial portion of central Mexico, the southeast and northeast of Mexico (including the Gulf region).
- Central America Guatemala (Guatemala City and surrounding areas), Nicaragua (nationwide), Costa Rica (nationwide) and Panama (nationwide).
- Colombia most of the country.
- Venezuela nationwide.
- Brazil a major part of the states of São Paulo and Minas Gerais, the states of Paraná and Mato Grosso do Sul and part of the states of Rio de Janeiro and Goiás.
- · Argentina Buenos Aires and surrounding areas.
- Philippines nationwide (through a joint venture with The Coca-Cola Company).

Coca-Cola FEMSA was incorporated on October 30, 1991 as a stock corporation with variable capital (*sociedad anónima de capital variable*) under the laws of Mexico for a term of 99 years. On December 5, 2006, as required by amendments to the Mexican Securities Market Law, Coca-Cola FEMSA became a publicly traded stock corporation with variable capital (*sociedad anónima bursátil de capital variable*). Coca-Cola FEMSA's legal name is Coca-Cola FEMSA, S.A.B. de C.V. Coca-Cola FEMSA's principal executive offices are located at Calle Mario Pani No. 100, Colonia Santa Fe Cuajimalpa, Delegación Cuajimalpa de Morelos, 05348, México, D.F., México. Coca-Cola FEMSA's telephone number at this location is (52-55) 1519-5000. Coca-Cola FEMSA's website is www.coca-colafemsa.com.

The following is an overview of Coca-Cola FEMSA's operations by consolidated reporting segment in 2014.

Operations by Consolidated Reporting Segment—Overview Year Ended December 31, 2014

	Total Revenues (millions of Mexican pesos)	Percentage of Total Revenues	Gross Profit (millions of Mexican pesos)	Percentage of Gross Profit
Mexico and Central America ⁽¹⁾	71,965	48.9%	36,453	53.3%
South America ⁽²⁾ (excluding Venezuela)	66,367	45.0%	27,372	40.0%
Venezuela	8,966	6.1%	4,557	6.7%
Consolidated	147,298	100.0%	68,382	100.0%

- (1) Includes Mexico, Guatemala, Nicaragua, Costa Rica and Panama.
- (2) Includes Colombia, Brazil and Argentina.

Corporate History

Coca-Cola FEMSA commenced operations in 1979, when one of our subsidiaries acquired certain sparkling beverage bottlers. In 1991, we transferred our ownership in the bottlers to FEMSA Refrescos, S.A. de C.V., the corporate predecessor to Coca-Cola FEMSA, S.A.B. de C.V.

In June 1993, a subsidiary of The Coca-Cola Company subscribed for 30% of Coca-Cola FEMSA's capital stock in the form of Series D shares. In September 1993, we sold Series L shares that represented 19.0% of Coca-Cola FEMSA's capital stock to the public, and Coca-Cola FEMSA listed these shares on the Mexican Stock Exchange and, in the form of ADSs, on the New York Stock Exchange.

In a series of transactions since 1994, Coca-Cola FEMSA has acquired new territories, brands and other businesses which today comprise Coca-Cola FEMSA's business. In May 2003, Coca-Cola FEMSA acquired Panamco and began producing and distributing *Coca-Cola* trademark beverages in additional territories in the central and gulf regions of Mexico and in Central America (Guatemala, Nicaragua, Costa Rica and Panama), Colombia, Venezuela and Brazil, along with bottled water, beer and other beverages in some of these territories.

In November 2006, we acquired 148,000,000 of Coca-Cola FEMSA's Series D shares from certain subsidiaries of The Coca-Cola Company, which increased our ownership of Coca-Cola FEMSA to 53.7%.

In November 2007, Coca-Cola FEMSA acquired together with The Coca-Cola Company 100% of the shares of capital stock of Jugos del Valle, S.A.P.I. de C.V., or Jugos del Valle. In 2008, Coca-Cola FEMSA, The Coca-Cola Company and all Mexican and Brazilian *Coca-Cola* bottlers entered into a joint business for the Mexican and Brazilian operations, respectively, of Juegos del Valle.

In December 2007 and May 2008, Coca-Cola FEMSA sold most of its proprietary brands to The Coca-Cola Company. The proprietary brands are now being licensed back to Coca-Cola FEMSA by The Coca-Cola Company pursuant to its bottler agreements.

In May 2008, Coca-Cola FEMSA entered into a transaction with The Coca-Cola Company to acquire its wholly owned bottling franchise Refrigerantes Minas Gerais, Ltda., or REMIL, located in the State of Minas Gerais in Brazil.

In July 2008, Coca-Cola FEMSA acquired the Agua De Los Angeles bulk water business in the Valley of Mexico (Mexico City and surrounding areas) from Grupo Embotellador CIMSA, S.A. de C.V., at the time one of the Coca-Cola bottling franchises in Mexico. The trademarks remain with The Coca-Cola Company. Coca-Cola FEMSA subsequently merged Agua De Los Angeles into its bulk water business under the *Ciel* brand.

In February 2009, Coca-Cola FEMSA together with The Coca-Cola Company acquired the *Brisa* bottled water business in Colombia from Bavaria, S.A., a subsidiary of SABMiller plc. Coca-Cola FEMSA acquired the production assets and the distribution territory and The Coca-Cola Company acquired the *Brisa* brand.

In May 2009, Coca-Cola FEMSA entered into an agreement to manufacture, distribute and sell the *Crystal* trademark water products in Brazil jointly with The Coca-Cola Company.

In August 2010, Coca-Cola FEMSA acquired from The Coca-Cola Company along with other Brazilian Coca-Cola bottlers Leão Alimentos e Bebidas, Ltda. or Leão Alimentos, manufacturer and distributor of the *Matte Leão* tea brand.

In March 2011, Coca-Cola FEMSA together with The Coca-Cola Company acquired Grupo Industrias Lacteas, S.A. (also known as Estrella Azul), a Panamanian conglomerate that participates in the dairy and juice-based beverage categories in Panama.

In October 2011, Coca-Cola FEMSA merged with Grupo Tampico, one of the largest family-owned *Coca-Cola* bottlers in Mexico in terms of sales volume with operations in the states of Tamaulipas, San Luis Potosí, and Veracruz, as well as in parts of the states of Hidalgo, Puebla and Queretaro.

In December 2011, Coca-Cola FEMSA merged with Grupo CIMSA and its shareholders, a Mexican family-owned *Coca-Cola* bottler with operations mainly in the states of Morelos and Mexico, as well as in parts of the states of Guerrero and Michoacán. As part of its merger with Grupo CIMSA, Coca-Cola FEMSA also acquired a 13.2% equity interest in Promotora Industrial Azucarera, S.A de C.V., or PIASA.

In May 2012, Coca-Cola FEMSA merged with Grupo Fomento Queretano, one of the oldest family-owned beverage players in the *Coca-Cola* system in Mexico, with operations mainly in the state of Querétaro, as well as in parts of the states of Mexico, Hidalgo and Guanajuato. For further information, see Note 4 to our audited consolidated financial statements. As part of Coca-Cola FEMSA's merger with Grupo Fomento Queretano it also acquired an additional 12.9% equity interest in PIASA.

In August 2012, Coca-Cola FEMSA acquired, through Jugos del Valle, an indirect participation in Santa Clara Mercantil de Pachuca, S.A. de C.V., or Santa Clara, a producer of milk and dairy products in Mexico.

In January 2013, Coca-Cola FEMSA together with The Coca-Cola Company acquired a 51% non- controlling majority stake in CCFPI in an all-cash transaction.

In May 2013, Coca-Cola FEMSA merged with Grupo Yoli, one of the oldest family-owned Coca-Cola bottlers in Mexico, with operations mainly in the state of Guerrero as well as in parts of the state of Oaxaca. For further information, see Note 4 to our audited consolidated financial statements. As part of its merger with Grupo Yoli, Coca-Cola FEMSA also acquired an additional 10.1% equity interest in PIASA for a total ownership of 36.3%.


In August 2013, Coca-Cola FEMSA acquired Companhia Fluminense, a family owned franchise that operates in parts of the states of São Paulo, Minas Gerais and Rio de Janeiro in Brazil. For further information, see Note 4 to our audited consolidated financial statements. As part of Coca-Cola FEMSA's acquisition of Companhia Fluminense, Coca-Cola FEMSA also acquired an additional 1.2% equity interest in Leão Alimentos.

In October 2013, Coca-Cola FEMSA acquired Spaipa, the second largest family owned franchise in Brazil, with operations in the state of Paraná and in parts of the state of São Paulo. For further information, see Note 4 to our audited consolidated financial statements. As part of its acquisition of Spaipa, Coca-Cola FEMSA also acquired an additional 5.8% equity interest in Leão Alimentos, for a total ownership as of April 10, 2015 of 24.4%, and a 50.0% stake in Fountain Água Mineral Ltda., a joint venture to develop the water category together with The Coca-Cola Company.

For further information see "Item 7. Major Shareholders and Related Party Transactions—Related Party Transactions—Business Transactions between Coca-Cola FEMSA, FEMSA and The Coca-Cola Company."

Capital Stock

As of April 17, 2015, we indirectly owned Series A shares equal to 47.9% of Coca-Cola FEMSA's capital stock (63.0% of Coca-Cola FEMSA's capital stock with full voting rights). As of April 17, 2015, The Coca-Cola Company indirectly owned Series D shares equal to 28.1% of the capital stock of Coca-Cola FEMSA (37.0% of the capital stock with full voting rights). Series L shares with limited voting rights, which trade on the Mexican Stock Exchange and in the form of ADSs on the New York Stock Exchange, constitute the remaining 24.0% of Coca-Cola FEMSA's capital stock.



Business Strategy

Coca-Cola FEMSA operates with a large geographic footprint in Latin America. In January 2015, Coca-Cola FEMSA restructured its operations under four new divisions: (1) Mexico (covering certain territories in Mexico); (2) Latin America (covering certain territories in Guatemala, and all of Nicaragua, Costa Rica and Panama, certain territories in Argentina, most of Colombia and all of Venezuela), (3) Brazil (covering a major part of the states of São Paulo and Minas Gerais, the states of Paraná and Mato Grosso do Sul and part of the states of Rio de Janeiro and Goiás), and (4) Asia (covering all of the Philippines through a joint venture with The Coca-Cola Company). Through these divisions, Coca-Cola FEMSA has created a more flexible structure to execute its strategies and continue with its track record of growth. Coca-Cola FEMSA has also aligned its business strategies more efficiently, ensuring a faster introduction of new products and categories, and a more rapid and effective design and deployment of commercial models.

One of Coca-Cola FEMSA's goals is to maximize growth and profitability to create value for its shareholders. Coca-Cola FEMSA's efforts to achieve this goal are based on: (1) transforming its commercial models to focus on its customers' value potential and using a value-based segmentation approach to capture the industry's value potential; (2) implementing multi-segmentation strategies in its major markets to target distinct market clusters divided by consumption occasion, competitive intensity and socioeconomic levels; (3) implementing well-planned product, packaging and pricing strategies through different distribution channels; (4) driving product innovation along its different product categories; (5) developing new businesses and distribution channels; and (6) achieving the full operating potential of its commercial models and processes to drive operational efficiencies throughout its company. In furtherance of these efforts, Coca-Cola FEMSA intends to continue to focus on, among other initiatives, the following:

- working with The Coca-Cola Company to develop a business model to continue exploring and participating in new lines of beverages, extending
 existing product lines and effectively advertising and marketing its products;
- developing and expanding its still beverage portfolio through innovation, strategic acquisitions and by entering into agreements to acquire companies with The Coca-Cola Company;

- expanding its bottled water strategy with The Coca-Cola Company through innovation and selective acquisitions to maximize profitability across its market territories;
- strengthening its selling capabilities and go-to-market strategies, including pre-sale, conventional selling and hybrid routes, in order to get closer to its clients and help them satisfy the beverage needs of consumers;
- implementing selective packaging strategies designed to increase consumer demand for its products and to build a strong returnable base for the *Coca-Cola* brand;
- · replicating its best practices throughout the value chain;
- · rationalizing and adapting its organizational and asset structure in order to be in a better position to respond to a changing competitive environment;
- · building a multi-cultural collaborative team, from top to bottom; and
- broadening its geographic footprint through organic growth and strategic joint ventures, mergers and acquisitions.

Coca-Cola FEMSA seeks to increase per capita consumption of its products in the territories in which it operates. To that end, Coca-Cola FEMSA's marketing teams continuously develop sales strategies tailored to the different characteristics of its various territories and distribution channels. Coca-Cola FEMSA continues to develop its product portfolio to better meet market demand and maintain its overall profitability. To stimulate and respond to consumer demand, Coca-Cola FEMSA continues to introduce new categories, products and presentations. See "—Product and Packaging Mix." In addition, because Coca-Cola FEMSA views its relationship with The Coca-Cola Company as integral to its business, Coca-Cola FEMSA uses market information systems and strategies developed with The Coca-Cola Company to improve its business and marketing strategies. See "—Marketing."

Coca-Cola FEMSA also continuously seeks to increase productivity in its facilities through infrastructure and process reengineering for improved asset utilization. Coca-Cola FEMSA's capital expenditure program includes investments in production and distribution facilities, bottles, cases, coolers and information systems. Coca-Cola FEMSA believes that this program will allow it to maintain its capacity and flexibility to innovate and to respond to consumer demand for its products.

In early 2015, Coca-Cola FEMSA redesigned its corporate structure to strengthen the core functions of its organization. Through this restructuring, Coca-Cola FEMSA created specialized departments, focused on its supply chain, commercial, and IT innovation areas (*centros de excelencia*). These departments not only enable centralized collaboration and knowledge sharing, but also drive standards of excellence and best practices in Coca-Cola FEMSA's key strategic capabilities. Coca-Cola FEMSA's priorities include enhanced manufacturing efficiency, improved distribution and logistics, and cutting-edge IT-enabled commercial innovation.

Coca-Cola FEMSA focuses on management quality as a key element of its growth strategy and remains committed to fostering the development of quality management at all levels. Coca-Cola FEMSA's Strategic Talent Management Model is designed to enable it to reach its full potential by developing the capabilities of its employees and executives. This holistic model works to build the skills necessary for Coca-Cola FEMSA's employees and executives to reach their maximum potential, while contributing to the achievement of its short- and long-term objectives. To support this capability development model, Coca-Cola FEMSA's board of directors has allocated a portion of its yearly operating budget to fund these management training programs.

Sustainable development is a comprehensive part of Coca-Cola FEMSA's strategic framework for business operation and growth. Coca-Cola FEMSA bases its efforts in its core foundation, its ethics and values. Coca-Cola FEMSA focuses on three core areas, (i) its people, by encouraging the comprehensive development of its employees and their families; (ii) its communities, by promoting the generation of sustainable communities in which it serves, an attitude of health, self-care, adequate nutrition and physical activity, and evaluating the impact of its value chain; and (iii) the planet, by establishing guidelines that it believes will result in efficient use of natural resources to minimize the impact that its operations might have on the environment and create a broader awareness of caring for the environment.

CCFPI Joint Venture

On January 25, 2013, as part of Coca-Cola FEMSA's efforts to expand its geographic reach, it acquired a 51% non-controlling majority stake in CCFPI. Coca-Cola FEMSA currently manages the day-to-day operations of the business; however, during a four-year period ending January 25, 2017 the business plan and other operational decisions must be approved jointly with The Coca-Cola Company. As of December 31, 2014, Coca-Cola FEMSA's investment under the equity method in CCFPI was Ps. 9,021 million. See Notes 10 and 26 to our audited consolidated financial statements. Coca-Cola FEMSA's product portfolio in the Philippines consists of *Coca-Cola* trademark beverages and Coca-Cola FEMSA's total sales volume in 2014 reached 513 million unit cases. The operations of CCFPI are comprised of 19 production plants and serve close to 853,242 customers.

The Philippines has one of the highest per capita consumption rates of *Coca-Cola* products in the region and presents significant opportunities for further growth. *Coca-Cola* has been present in the Philippines since the start of the 20th century and since 1912 it has been locally producing *Coca-Cola* products. The Philippines received the first Coca-Cola bottling and distribution franchise in Asia. Coca-Cola FEMSA's strategic framework for growth in the Philippines is based on three pillars: portfolio, route to market and supply chain.

Coca-Cola FEMSA's Territories

The following map shows Coca-Cola FEMSA's territories, giving estimates in each case of the population to which it offer products, the number of retailers of its beverages and the per capita consumption of its beverages as of December 31, 2014:



Per capita consumption data for a territory is determined by dividing total beverage sales volume within the territory (in unit cases) by the estimated population within such territory, and is expressed on the basis of the number of eight-ounce servings of Coca-Cola FEMSA's products consumed annually per capita. In evaluating the development of local volume sales in Coca-Cola FEMSA's territories and to determine product potential, Coca-Cola FEMSA and The Coca-Cola Company measure, among other factors, the per capita consumption of all their beverages.

Coca-Cola FEMSA's Products

Coca-Cola FEMSA produces, markets, sells and distributes *Coca-Cola* trademark beverages. The *Coca-Cola* trademark beverages include: sparkling beverages (colas and flavored sparkling beverages), waters and still beverages (including juice drinks, coffee, teas, milk, value-added dairy and isotonic drinks). The following table sets forth Coca-Cola FEMSA's main brands as of December 31, 2014:

Colas:		Mexico and Central America ⁽¹⁾	South America ⁽²⁾	Venezuela
Coca-Cola		ü	ü	ü
Coca-Cola Light		ü	ü	ü
Coca-Cola Zero		ü	ü	
Coca-Cola Life		ü	ü	
Flavored sparkling beverages:		Mexico and Central America ⁽¹⁾	South America ⁽²⁾	Venezuela
Ameyal		ü		
Canada Dry		ü		
Chinotto				ü
Crush			ü	
Escuis		ü		
Fanta		ü	ü	
Fresca		ü		
Frescolita		ü		ü
Hit				ü
Kist		ü		
Kuat			ü	
Lift		ü		
Mundet		ü		
Quatro			ü	
Schweppes		ü	ü	ü
Simba			ü	
Sprite		ü	ü	
Victoria		ü		
Yoli		ü		
Water:		Mexico and Central America ⁽¹⁾	South America ⁽²⁾	Venezuela
Alpina	-	ü		
Aquarius ⁽³⁾			ü	
Bonaqua			ü	
Brisa			ü	
Ciel		ü		
Crystal			ü	
Dasani		ü		
Manantial			ü	
Nevada				ü
	1	Mexico and Central	South	2
Other Categories:		America ⁽¹⁾	America ⁽²⁾	Venezuela
Cepita ⁽⁴⁾			ü	
Del Prado ⁽⁵⁾		ü		
Estrella Azul ⁽⁶⁾		ü		
FUZE Tea		ü		ü
Hi-C ⁽⁷⁾		ü	ü	
Santa Clara ⁽⁸⁾		ü		
Jugos dal Valla(4)				

Jugos del Valle⁽⁴⁾

Matte Leão(9)

Powerade⁽¹⁰⁾

Valle Frut⁽¹¹⁾

ü

ü

ü

ü

ü

ü

⁽¹⁾ Includes Mexico, Guatemala, Nicaragua, Costa Rica and Panama.

- (2) Includes Colombia, Brazil and Argentina.
- (3) Flavored water. In Brazil, also a flavored sparkling beverage.
- (4) Juice-based beverage.
- (5) Juice-based beverage in Central America.
- (6) Milk and value-added dairy and juices.
- (7) Juice-based beverage. Includes Hi-C Orangeade in Argentina.
- (8) Milk, value-added dairy and coffee.
- (9) Ready to drink tea.
- (10) Isotonic drinks.
- (11) Orangeade. Includes Del Valle Fresh in Costa Rica, Nicaragua, Panama, Colombia and Venezuela.

Sales Overview

Coca-Cola FEMSA measures total sales volume in terms of unit cases. "Unit case" refers to 192 ounces of finished beverage product (24 eight-ounce servings) and, when applied to soda fountains, refers to the volume of syrup, powders and concentrate that is required to produce 192 ounces of finished beverage product. The following table illustrates Coca-Cola FEMSA's historical sales volume for each of its consolidated territories.

	Year Ended December 31,		
	2014	2013 ⁽¹⁾	2012 ⁽²⁾
	(millions of unit cases)		ises)
Mexico and Central America			
Mexico	1,754.9	1,798.0	1,720.3
Central America ⁽³⁾	163.6	155.6	151.2
South America (excluding Venezuela)			
Colombia	298.4	275.7	255.8
$Brazil^{(4)}$	733.5	525.2	494.2
Argentina	225.8	227.1	217.0
Venezuela	241.1	222.9	207.7
Consolidated Volume	3,417.3	3,204.5	3,046.2

- (1) Includes volume from the operations of Grupo Yoli from June 2013, Companhia Fluminense from September 2013 and Spaipa from November 2013.
- (2) Includes volume from the operations of Grupo Fomento Queretano from May 2012.
- (3) Includes Guatemala, Nicaragua, Costa Rica and Panama.
- (4) Excludes beer sales volume.

Product and Packaging Mix

Out of the more than 116 brands and line extensions of beverages that Coca-Cola FEMSA sells and distributes, Coca-Cola FEMSA's most important brand, *Coca-Cola*, together with its line extensions, *Coca-Cola Light*, *Coca-Cola Life* and *Coca-Cola Zero*, accounted for 61.0% of total sales volume in 2014. Coca-Cola FEMSA's next largest brands, *Ciel* (a water brand from Mexico and its line extensions), *Fanta* (and its line extensions), *Sprite* (and its line extensions) and *ValleFrut* (and its line extensions) accounted for 11.6%, 5.1%, 2.8% and 2.7%, respectively, of total sales volume in 2014. Coca-Cola FEMSA uses the term line extensions to refer to the different flavors in which it offers its brands. Coca-Cola FEMSA produces, markets, sells and distributes *Coca-Cola* trademark beverages in each of its territories in containers authorized by The Coca-Cola Company, which consist of a variety of returnable and non-returnable presentations in the form of glass bottles, cans and plastic bottles mainly made of polyethylene terephthalate, which we refer to as PET.

Coca-Cola FEMSA uses the term presentation to refer to the packaging unit in which it sells its products. Presentation sizes for Coca-Cola FEMSA's *Coca-Cola* trademark beverages range from a 6.5-ounce personal size to a 3-liter multiple serving size. For all of Coca-Cola FEMSA's products excluding water, Coca-Cola FEMSA considers a multiple serving size as equal to, or larger than, 1.0 liter. In general, personal sizes have a higher price per unit case as compared to multiple serving sizes. Coca-Cola FEMSA offers both returnable and non-returnable

presentations, which allow it to offer portfolio alternatives based on convenience and affordability to implement revenue management strategies and to target specific distribution channels and population segments in its territories. In addition, Coca-Cola FEMSA sells some *Coca-Cola* trademark beverage syrups in containers designed for soda fountain use, which we refer to as fountain. Coca-Cola FEMSA also sells bottled water products in bulk sizes, which refer to presentations equal to or larger than 5.0 liters, which have a much lower average price per unit case than its other beverage products.

The characteristics of Coca-Cola FEMSA's territories are very diverse. Central Mexico and Coca-Cola FEMSA's territories in Argentina are densely populated and have a large number of competing beverage brands as compared to the rest of its territories. Coca-Cola FEMSA's territories in Brazil are densely populated but have lower per capita consumption of beverage products as compared to Mexico. Portions of southern Mexico, Central America and Colombia are large and mountainous areas with lower population density, lower per capita income and lower per capita consumption of beverages. In Venezuela, Coca-Cola FEMSA faces operational disruptions from time to time, which may have an effect on its volumes sold, and consequently, may result in lower per capita consumption.

The following discussion analyzes Coca-Cola FEMSA's product and packaging mix by its consolidated reporting segments. The volume data presented is for the years 2014, 2013 and 2012.

Mexico and Central America. Coca-Cola FEMSA's product portfolio consists of *Coca-Cola* trademark beverages, including the *Jugos del Valle* line of juice-based beverages. Per capita consumption of Coca-Cola FEMSA's beverage products in Mexico and Central America was 607.5 and 189.1 eight-ounce servings, respectively, in 2014.

The following table highlights historical sales volume and mix in Mexico and Central America for Coca-Cola FEMSA's products:

	Year	Year Ended December 31,		
	2014	2013 ⁽¹⁾	2012 ⁽²⁾	
Total Sales Volume				
Total (millions of unit cases)	1,918.5	1,953.6	1,871.5	
Growth (%)	(1.8)	4.4	23.9	
		(in percentages))	
Unit Case Volume Mix by Category				
Sparkling beverages	73.2	73.1	73.0	
Water ⁽³⁾	21.3	21.2	21.4	
Still beverages	5.5	5.7	5.6	
Total	100.0	100.0	100.0	
1500	100.0	100.0	100.0	

- (1) Includes volume from the operations of Grupo Yoli from June 2013.
- (2) Includes volume from the operations of Grupo Fomento Queretano from May 2012.
- (3) Includes bulk water volumes.

In 2014, multiple serving presentations represented 64.5% of total sparkling beverages sales volume in Mexico, a 170 basis points decrease compared to 2013; and 54.7% of total sparkling beverages sales volume in Central America, a 16 basis points decrease compared to 2013. Coca-Cola FEMSA's strategy is to foster consumption of single serve presentations while maintaining multiple serving volumes. In 2014, returnable packaging, as a percentage of total sparkling beverage sales volume accounted for 37.9% in Mexico, a 290 basis points increase as compared to 2013; and 34.8% in Central America, a 1,160 basis points increase as compared to 2013.

In 2014, Coca-Cola FEMSA's sparkling beverages volume as a percentage of total sales volume in its Mexico and Central America division increased marginally to 73.2% as compared with 2013.

Total sales volume in Coca-Cola FEMSA's Mexico and Central America division (including Grupo Yoli) reached 1,918.5 million unit cases in 2014, a decrease of 1.8% compared to 1,953.6 million unit cases in 2013. The sales volume for Coca-Cola FEMSA's sparkling beverage category decreased 1.6%, mainly driven by the impact of price increase to compensate the excise tax to sweetened beverages. Coca-Cola FEMSA's bottled water portfolio, excluding bulk water, grew 4.2%, mainly driven by the performance of the *Ciel* brand in Mexico. Coca-Cola FEMSA's still beverage category decreased 5.5% mainly due to the performance of the Jugos del Valle portfolio in the division. Organically, excluding the non-comparable effect of Grupo Yoli in 2014, total sales volume for Mexico and Central America division reached 1,878.9 million unit cases in 2014, a decrease of 3.8% as compared to 2013. On the same basis, Coca-Cola FEMSA's sparkling beverage category decreased 3.9%, its bottled water portfolio, excluding bulk water, remained flat, and its still beverage category decreased 7.1%

In 2013, multiple serving presentations represented 66.2% of total sparkling beverages sales volume in Mexico (including Grupo Fomento Queretano and Grupo Yoli), a 10 basis points decrease compared to 2012; and 56.3% of total sparkling beverages sales volume in Central America, a 50 basis points increase compared to 2012. In 2013, returnable packaging, as a percentage of total sparkling beverage sales volume, accounted for 35.0% in Mexico (including Grupo Fomento Queretano and Grupo Yoli), a 160 basis points increase compared to 2012; and 23.2% in Central America, a 160 basis points decrease compared to 2012.

In 2013, Coca-Cola FEMSA's sparkling beverages volume as a percentage of total sales volume in its Mexico and Central America division (including Grupo Fomento Queretano and Grupo Yoli) increased marginally to 73.1% as compared with 2012.

Total sales volume in Coca-Cola FEMSA's Mexico and Central America division (including Grupo Fomento Queretano and Grupo Yoli) reached 1,953.6 million unit cases in 2013, an increase of 4.4% compared to 1,871.5 million unit cases in 2012. The integration of Grupo Fomento Queretano and Grupo Yoli in Mexico contributed 89.3 million unit cases in 2013 of which sparkling beverages were 72.2%, water was 9.9%, bulk water was 13.4% and still beverages were 4.5%. Excluding the integration of these territories, volume decreased 0.4% to 1,864.2 million unit cases. Organically, Coca-Cola FEMSA's bottled water portfolio grew 5.1%, mainly driven by the performance of the *Ciel* brand in Mexico. On the same basis, Coca-Cola FEMSA's still beverage category grew 3.7% mainly due to the performance of the Jugos del Valle portfolio in the division. These increases partially compensated for the flat volumes in sparkling beverages and a 3.5% decline in the bulk water business.

South America (Excluding Venezuela). Coca-Cola FEMSA's product portfolio in South America consists mainly of *Coca-Cola* trademark beverages, including the *Jugos del Valle* line of juice-based beverages in Colombia and Brazil, and the *Heineken* beer brands, including *Kaiser* beer brands, in Brazil, which we sell and distribute.

During 2013, as part of Coca-Cola FEMSA's efforts to foster sparkling beverage per capita consumption in Brazil, it reinforced the 2.0-liter returnable plastic bottle for the *Coca-Cola* brand and introduced two single-serve 0.2 and 0.3 liter presentations. During 2014, in an effort to increase sales in its still beverage portfolio in the region, Coca-Cola FEMSA reinforced its *Jugos del Valle* line of business and *Powerade* brand. Per capita consumption of Coca-Cola FEMSA's beverages in Colombia, Brazil and Argentina was 152.7, 244.2 and 470.4 eight-ounce servings, respectively, in 2014.

The following table highlights historical total sales volume and sales volume mix in South America (excluding Venezuela), not including beer:

	rear El	Year Elided Decelliber 3		
	2014	2013(1)	2012	
Total Sales Volume				
Total (millions of unit cases)	1,257.7	1,028.1	967.0	
Growth (%)	22.6	6.3	2.0	
	(in	percentages)		
Unit Case Volume Mix by Category				
Sparkling beverages	84.1	84.1	84.9	
Water ⁽²⁾	9.7	10.1	10.0	
Still beverages	6.2	5.8	5.1	
Total	100.0	100.0	100.0	

⁽¹⁾ Includes volume from the operations of Companhia Fluminense from September 2013 and Spaipa from November 2013.

⁽²⁾ Includes bulk water volume.

Total sales volume in Coca-Cola FEMSA's South America division, excluding Venezuela, increased 22.6% to 1,257.7 million unit cases in 2014 as compared to 2013, as a result of stronger sales volumes in its recently integrated territories in Brazil and better volume performance in Colombia. The still beverage category grew 31.8%, mainly driven by the Jugos del Valle line of business in Colombia and Brazil and the performance of *FUZE tea* and *Leão tea* in the division. Coca-Cola FEMSA's sparkling portfolio increased 22.6% mainly driven by the performance of the *Coca-Cola* brand and other core products in its operations. Coca-Cola FEMSA's bottled water portfolio, including bulk water, increased 16.9% driven by performance of the *Bonaqua* brand in Argentina and the *Crystal* brand in Brazil. Organically, excluding the non-comparable effect of Companhia Fluminense and Spaipa in 2014, total sales volume in South America division excluding Venezuela, increased 3.7% as compared to 2013. On the same basis, Coca-Cola FEMSA's still beverage category grew 15.3% mainly driven by the Jugos del Valle line of business in the region, its bottled water portfolio, including bulk water, increased 6.9% mainly driven by the performance of the *Crystal* brand in Brazil, and its sparkling beverage category increased 2.5%.

In 2014, returnable packaging, as a percentage of total sparkling beverage sales volume, accounted for 32.0% in Colombia, a decrease of 520 basis points as compared to 2013; 19.7% in Argentina, a decrease of 230 basis points and 15.5% in Brazil a 50 basis points decrease compared to 2013. In 2014, multiple serving presentations represented 69.8%, 85.3% and 75.0% of total sparkling beverages sales volume in Colombia, Argentina and Brazil, respectively.

Total sales volume in Coca-Cola FEMSA's South America division, excluding Venezuela, increased 6.3% to 1,028.1 million unit cases in 2013 as compared to 2012, as a result of growth in Colombia and Argentina and the integration of Companhia Fluminense and Spaipa in its Brazilian territories. These effects compensated for an organic volume decline in Brazil. Organically, excluding the non-comparable effect of Companhia Fluminense and Spaipa, volumes remained flat as compared with the previous year. On the same basis, the still beverage category grew 14.3%, mainly driven by the Jugos del Valle line of business in Colombia and Brazil and the performance of *FUZE* tea in the division. Coca-Cola FEMSA's bottled water portfolio, including bulk water, increased 3.8% mainly driven by the *Bonaqua* brand in Argentina and the *Brisa* brand in Colombia. These increases compensated for a 1.2% decline in the sparkling beverage portfolio.

In 2013, returnable packaging, as a percentage of total sparkling beverage sales volume, accounted for 37.2% in Colombia, a decrease of 320 basis points as compared to 2012; 22.0% in Argentina, a decrease of 690 basis points and 16.0% in Brazil, excluding the non-comparable effect of Companhia Fluminense and Spaipa, a 170 basis points increase compared to 2012. In 2013, multiple serving presentations represented 66.7%, 85.2% and 72.9% of total sparkling beverages sales volume in Colombia, Argentina and Brazil on an organic basis, respectively.

Coca-Cola FEMSA continues to distribute and sell the *Heineken* beer portfolio, including *Kaiser* beer brands, in its Brazilian territories through the 20-year term, consistent with the arrangements in place since 2006 with Cervejarias Kaiser, a subsidiary of the Heineken Group. Beginning in the second quarter of 2005, Coca-Cola FEMSA ceased including beer that it distributes in Brazil in its reported sales volumes.

Venezuela. Coca-Cola FEMSA's product portfolio in Venezuela consists of *Coca-Cola* trademark beverages. Per capita consumption of Coca-Cola FEMSA's beverages in Venezuela during 2014 was 190.0 eight-ounce servings. At the end of 2011, Coca-Cola FEMSA launched *Del Valle Fresh*, an orangeade, in Venezuela, which contributed significantly to incremental volume growth in this country during 2012. During 2014, Coca-Cola FEMSA's *Powerade* brand in the country contributed to its sales growth in the still beverage category.

The following table highlights historical total sales volume and sales volume mix in Venezuela:

	Year E	Year Ended December 3		
	2014	2013	2012	
Total Sales Volume				
Total (millions of unit cases)	241.1	222.9	207.7	
Growth (%)	8.2	7.3	9.4	
	(iı	ı percentage	:s)	
Unit Case Volume Mix by Category				
Sparkling beverages	85.7	85.6	87.9	
Water ⁽¹⁾	6.5	6.9	5.6	
Still beverages	7.8	7.5	6.5	
Total	100.0	100.0	100.0	

(1) Includes bulk water volume.

Coca-Cola FEMSA has implemented a product portfolio rationalization strategy that allows it to minimize the impact of certain operating disruptions that have been recurrent in Venezuela over the last several years related to difficulties in accessing raw materials due to the delay in obtaining the corresponding import authorizations. In addition, from time to time, Coca-Cola FEMSA experiences operating disruptions due to prolonged negotiations of collective bargaining agreements.

Despite these difficulties, total sales volume increased 8.2% to 241.1 million unit cases in 2014, as compared to 222.9 million unit cases in 2013. The sales volume in the sparkling beverage category grew 8.3%, driven by the strong performance of the *Coca-Cola* brand, which grew 15.3%. The bottled water business, including bulk water, grew 1.6% mainly driven by the *Nevada* brand. The still beverage category increased 10.8%, due to the performance of the *Del Valle Fresh* orangeade and *Powerade* brand.

In 2014, multiple serving presentations represented 81.9% of total sparkling beverages sales volume in Venezuela, a 100 basis points increase as compared to 2013. In 2014, returnable presentations represented 6.9% of total sparkling beverages sales volume in Venezuela, a 20 basis points increase as compared to 2013.

Total sales volume increased 7.3% to 222.9 million unit cases in 2013, as compared to 207.7 million unit cases in 2012. The sales volume in the sparkling beverage category grew 4.5%, driven by the strong performance of the *Coca-Cola* brand, which grew 10.0%. The bottled water business, including bulk water, grew 33.2% mainly driven by the *Nevada* brand. The still beverage category increased 23.5%, due to the performance of the *Del Valle Fresh* orangeade and *Kapo*.

In 2013, multiple serving presentations represented 80.9% of total sparkling beverages sales volume in Venezuela, a 100 basis points increase compared to 2012. In 2013, returnable presentations represented 6.8% of total sparkling beverages sales volume in Venezuela, an 80 basis points decrease compared to 2012.

Seasonality

Sales of Coca-Cola FEMSA's products are seasonal, as its sales levels generally increase during the summer months of each country and during the Christmas holiday season. In Mexico, Central America, Colombia and Venezuela, Coca-Cola FEMSA typically achieves its highest sales during the summer months of April through September as well as during the Christmas holidays in December. In Brazil and Argentina, Coca-Cola FEMSA's highest sales levels occur during the summer months of October through March and the Christmas holidays in December.

Marketing

Coca-Cola FEMSA, in conjunction with The Coca-Cola Company, has developed a marketing strategy to promote the sale and consumption of its products. Coca-Cola FEMSA relies extensively on advertising, sales promotions and retailer support programs to target the particular preferences of its consumers. Coca-Cola FEMSA's consolidated marketing expenses in 2014, net of contributions by The Coca-Cola Company, were Ps. 3,488 million. The Coca-Cola Company contributed an additional Ps. 4,118 million in 2014, which mainly includes contributions for coolers, bottles and cases. Through the use of advanced information technology, Coca-Cola FEMSA has collected customer and consumer information that allow it to tailor its marketing strategies to target different types of customers located in each of its territories and to meet the specific needs of the various markets it serves.

Retailer Support Programs. Support programs include providing retailers with point-of-sale display materials and consumer sales promotions, such as contests, sweepstakes and the giveaway of product samples.

Coolers. Coolers play an integral role in Coca-Cola FEMSA's clients' plans for success. Increasing both cooler coverage and the number of cooler doors among its retailers is important to ensure that Coca-Cola FEMSA's wide variety of products are properly displayed, while strengthening its merchandising capacity in the traditional sales channel to significantly improve its point-of-sale execution.

Advertising. Coca-Cola FEMSA advertises in all major communications media. Coca-Cola FEMSA focuses its advertising efforts on increasing brand recognition by consumers and improving its customer relations. National advertising campaigns are designed and proposed by The Coca-Cola Company's local affiliates in the countries in which Coca-Cola FEMSA operates, with Coca-Cola FEMSA's input at the local or regional level. Point-of-sale merchandising and advertising efforts are proposed and implemented by Coca-Cola FEMSA, with a focus on increasing its connection with customers and consumers.

Channel Marketing. In order to provide more dynamic and specialized marketing of its products, Coca-Cola FEMSA's strategy is to classify its markets and develop targeted efforts for each consumer segment or distribution channel. Coca-Cola FEMSA's principal channels are small retailers, "on-premise" consumption such as restaurants and bars, supermarkets and third party distributors. Presence in these channels entails a comprehensive and detailed analysis of the purchasing patterns and preferences of various groups of beverage consumers in each of the different types of locations or distribution channels. In response to this analysis, Coca-Cola FEMSA tailors its product, price, packaging and distribution strategies to meet the particular needs of and exploit the potential of each channel.

Multi-Segmentation. Coca-Cola FEMSA has implemented a multi-segmentation strategy in all of its markets. These strategies consist of the implementation of different product/price/package portfolios by market cluster or group. These clusters are defined based on consumption occasion, competitive intensity and socio-economic levels, rather than solely on the types of distribution channels.

Client Value Management. Coca-Cola FEMSA continues transforming its commercial models to focus on its customers' value potential using a value-based segmentation approach to capture the industry's potential. Coca-Cola FEMSA started the rollout of this new model in its Mexico, Central America, Colombia and Brazil operations in 2009. As of the end of 2014, Coca-Cola FEMSA has covered the totality of the volumes in every operation except for Venezuela (where Coca-Cola FEMSA has partially covered the volumes) and the recently integrated franchises of Companhia Fluminense and Spaipa in Brazil.

Coca-Cola FEMSA believes that the implementation of these strategies described above also enables it to respond to competitive initiatives with channel-specific responses as opposed to market-wide responses. In addition, it allows Coca-Cola FEMSA to be more efficient in the way it goes to market and invests its marketing resources in those segments that could provide a higher return. Coca-Cola FEMSA's marketing, segmentation and distribution activities are facilitated by its management information systems. Coca-Cola FEMSA has invested significantly in creating these systems, including in hand-held computers to support the gathering of product, consumer and delivery information for most of the sales routes throughout its territories.

Product Sales and Distribution

The following table provides an overview of Coca-Cola FEMSA's distribution centers and the retailers to which it sells its products:

	As	As of December 31, 2014			
	Mexico and Central America ⁽¹⁾	South America ⁽²⁾	Venezuela		
Distribution centers	176	66	33		
Retailers ⁽³⁾	955,383	814,864	181,605		

- 1) Includes Mexico, Guatemala, Nicaragua, Costa Rica and Panama.
- (2) Includes Colombia, Brazil and Argentina.
- Estimated.

Coca-Cola FEMSA continuously evaluates its distribution model in order to fit with the local dynamics of the marketplace and analyze the way it goes to market, recognizing different service needs from its customers, while looking for a more efficient distribution model. As part of this strategy, Coca-Cola FEMSA is rolling out a variety of new distribution models throughout its territories looking for improvements in its distribution network.

Coca-Cola FEMSA uses several sales and distribution models depending on market, geographic conditions and the customer's profile: (1) the pre-sale system, which separates the sales and delivery functions, permitting trucks to be loaded with the mix of products that retailers have previously ordered, thereby increasing both sales and distribution efficiency, (2) the conventional truck route system, in which the person in charge of the delivery makes immediate sales from inventory available on the truck, (3) a hybrid distribution system, where the same truck carries product available for immediate sale and product previously ordered through the pre-sale system, (4) the telemarketing system, which could be combined with pre-sales visits and (5) sales through third-party wholesalers of Coca-Cola FEMSA's products.

As part of the pre-sale system, sales personnel also provide merchandising services during retailer visits, which Coca-Cola FEMSA believes enhance the shopper experience at the point of sale. Coca-Cola FEMSA believes that an adequate number of service visits to retailers and frequency of deliveries are essential elements in an effective selling and distribution system for its products.

Coca-Cola FEMSA's distribution centers range from large warehousing facilities and re-loading centers to small deposit centers. In addition to Coca-Cola FEMSA's fleet of trucks, Coca-Cola FEMSA distributes its products in certain locations through electric carts and hand-trucks in order to comply with local environmental and traffic regulations. In some of Coca-Cola FEMSA's territories, it retains third parties to transport its finished products from the bottling plants to the distribution centers.

Mexico. Coca-Cola FEMSA contracts with one of our subsidiaries for the transportation of finished products to its distribution centers from its production facilities. From the distribution centers, Coca-Cola FEMSA then distributes its finished products to retailers through its own fleet of trucks.

In Mexico, Coca-Cola FEMSA sells a majority of its beverages at small retail stores to consumers who may take the beverages for consumption at home or elsewhere. Coca-Cola FEMSA also sells products through the "on-premise" consumption segment, supermarkets and other locations. The "on-premise" consumption segment consists of sales through sidewalk stands, restaurants, bars and various types of dispensing machines as well as sales through point-of-sale programs in stadiums, concert halls, auditoriums and theaters.

Brazil. In Brazil, Coca-Cola FEMSA sold 33% of its total sales volume through modern distribution channels in 2014. Also in Brazil, Coca-Cola FEMSA distributes its finished products to retailers through a combination of its own fleet of trucks and third party distributors, while Coca-Cola FEMSA maintains control over the selling function. In designated zones in Brazil, third-party distributors purchase its products at a discount from the wholesale price and resell the products to retailers.

Territories other than Mexico and Brazil. Coca-Cola FEMSA distributes its finished products to retailers through a combination of its own fleet of trucks and third party distributors. In most of Coca-Cola FEMSA's territories, an important part of its total sales volume is sold through small retailers, with low supermarket penetration.

Competition

Although Coca-Cola FEMSA believes that its products enjoy wider recognition and greater consumer loyalty than those of its principal competitors, the markets in the territories in which Coca-Cola FEMSA operates are highly competitive. Coca-Cola FEMSA's principal competitors are local *Pepsi* bottlers and other bottlers and distributors of national and regional beverage brands. Coca-Cola FEMSA faces increased competition in many of its territories from producers of low price beverages, commonly referred to as "B brands." A number of Coca-Cola FEMSA's competitors in Central America, Venezuela, Brazil and Argentina offer beer in addition to sparkling beverages, still beverages, and water, which may enable them to achieve distribution efficiencies.

Price discounting and packaging have joined consumer sales promotions, customer service and non-price retailer incentives as the primary means of competition among bottlers. Coca-Cola FEMSA competes by seeking to offer products at an attractive price in the different segments in its markets and by building on the value of its brands. Coca-Cola FEMSA believes that the introduction of new products and new presentations has been a significant competitive technique that allows it to increase demand for its products, provide different options to consumers and increase new consumption opportunities. See "—Product and Packaging Mix."

Mexico and Central America. Coca-Cola FEMSA's principal competitors in Mexico are bottlers of *Pepsi* products, whose territories overlap but are not co-extensive with its own. Coca-Cola FEMSA competes with Organización Cultiba, S.A.B. de C.V., a joint venture formed by Grupo Embotelladoras Unidas, S.A.B. de C.V., the former *Pepsi* bottler in central and southeast Mexico, a subsidiary of PepsiCo, and Empresas Polar, S.A., the leading beer distributor and *Pepsi* bottler in Venezuela. Coca-Cola FEMSA's main competition in the juice category in Mexico is Grupo Jumex. In the water category, *Bonafont*, a water brand owned by Grupo Danone, is Coca-Cola FEMSA's main competition. In addition, Coca-Cola FEMSA competes with Cadbury Schweppes in sparkling beverages and with other national and regional brands in its Mexican territories, as well as "B brand" producers, such as Ajemex, S.A. de C.V. and Consorcio AGA, S.A. de C.V., that offer various presentations of sparkling and still beverages.

In the countries that comprise Coca-Cola FEMSA's Central America region, its main competitors are *Pepsi* and *Big Cola* bottlers. In Guatemala and Nicaragua, Coca-Cola FEMSA competes with a joint venture between AmBev and The Central American Bottler Corporation. In Costa Rica, Coca-Cola FEMSA's principal competitor is Florida Bebidas S.A., subsidiary of Florida Ice and Farm Co. In Panama, Coca-Cola FEMSA's main competitor is Cervecería Nacional, S.A. Coca-Cola FEMSA also faces competition from "B brands" offering multiple serving size presentations in some Central American countries.

South America (excluding Venezuela). Coca-Cola FEMSA's principal competitor in Colombia is Postobón, a well-established local bottler that sells flavored sparkling beverages (under the brands *Postobón* and *Colombiana*), some of which have a wide consumption preference, such as *manzana Postobón* (apple Postobón), which is the second most popular flavor in the Colombian sparkling beverage industry in terms of total sales volume. Postobón also sells *Pepsi* products. Postobón is a vertically integrated producer, the owners of which hold other significant commercial interests in Colombia. Coca-Cola FEMSA also competes with low-price producers, such as the producers of *Big Cola*, which principally offer multiple serving size presentations in the sparkling and still beverage industry.

In Brazil, Coca-Cola FEMSA competes against AmBev, a Brazilian company with a portfolio of brands that includes *Pepsi*, local brands with flavors such as guaraná, and proprietary beer brands. Coca-Cola FEMSA also competes against "B brands" or "Tubainas," which are small, local producers of low-cost flavored sparkling beverages that represent a significant portion of the sparkling beverage market.

In Argentina, Coca-Cola FEMSA's main competitor is Buenos Aires Embotellador S.A., or BAESA, a *Pepsi* bottler, which is owned by Argentina's principal brewery, Quilmes Industrial S.A., and indirectly controlled by AmBev. In addition, Coca-Cola FEMSA competes with a number of competitors offering generic, low-priced sparkling beverages as well as many other generic products and private label proprietary supermarket brands.

Venezuela. In Venezuela, Coca-Cola FEMSA's main competitor is Pepsi-Cola Venezuela, C.A., a joint venture formed between PepsiCo and Empresas Polar, S.A., the leading beer distributor in the country. Coca-Cola FEMSA also competes with the producers of *Big Cola* in part of this country.

Raw Materials

Pursuant to its bottler agreements, Coca-Cola FEMSA is authorized to manufacture, sell and distribute *Coca-Cola* trademark beverages within specific geographic areas, and Coca-Cola FEMSA is required to purchase in all of its territories for all *Coca-Cola* trademark beverages concentrate from companies designated by The Coca-Cola Company and sweeteners from companies authorized by The Coca-Cola Company. Concentrate prices for *Coca-Cola* trademark beverages are determined as a percentage of the weighted average retail price in local currency net of applicable taxes. Although The Coca-Cola Company has the right to unilaterally set the price of concentrates, in practice this percentage has historically been set pursuant to periodic negotiations with The Coca-Cola Company.

In the past, The Coca-Cola Company has increased concentrate prices for *Coca-Cola* trademark beverages in some of the countries in which Coca-Cola FEMSA operates. In 2014, The Coca-Cola Company informed Coca-Cola FEMSA that it will gradually increase concentrate prices for certain *Coca-Cola* trademark beverages over a five year period in Costa Rica and Panama beginning in 2014. Based on Coca-Cola FEMSA's estimates, it currently does not expect these increases to have a material adverse effect on its results of operation. Most recently, The Coca-Cola Company also informed Coca-Cola FEMSA that it will gradually increase concentrate prices for flavored water over a four year period in Mexico beginning in April 2015. The Coca-Cola Company may unilaterally increase concentrate prices again in the future and Coca-Cola FEMSA may not be successful in negotiating or implementing measures to mitigate the negative effect this may have in the prices of its products or its results. See "Item 10. Additional Information—Material Contracts—Material Contracts Relating to Coca-Cola FEMSA—Cooperation Framework with The Coca-Cola Company."

In addition to concentrate, Coca-Cola FEMSA purchases sweeteners, carbon dioxide, resin and preforms to make plastic bottles, finished plastic and glass bottles, cans, caps and fountain containers, as well as other packaging materials and raw materials. Sweeteners are combined with water to produce basic syrup, which is added to the concentrate as the sweetener for most of Coca-Cola FEMSA's beverages. Coca-Cola FEMSA's bottler agreements provide that, with respect to *Coca-Cola* trademark beverages, these materials may be purchased only from suppliers approved by The Coca-Cola Company, including certain of our affiliates. Prices for packaging materials and HFCS historically have been determined with reference to the U.S. dollar, although the local currency equivalent in a particular country is subject to price volatility in accordance with changes in exchange rates. Coca-Cola FEMSA's most significant packaging raw material costs arise from the purchase of resin, plastic preforms to make plastic bottles and finished plastic bottles, which Coca-Cola FEMSA obtains from international and local producers. The prices of these materials are related to crude oil prices and global resin supply. In recent years Coca-Cola FEMSA has experienced volatility in the prices we pay for these materials. Across its territories, Coca-Cola FEMSA's average price for resin in U.S. dollars decreased 4.6% in 2014 as compared to 2013.

Under Coca-Cola FEMSA's agreements with The Coca-Cola Company, it may use raw or refined sugar or HFCS as sweeteners in its products. Sugar prices in all of the countries in which Coca-Cola FEMSA operates, other than Brazil, are subject to local regulations and other barriers to market entry that cause Coca-Cola FEMSA to pay in excess of international market prices for sugar in certain countries. In recent years, international sugar prices experienced significant volatility. Across Coca-Cola FEMSA's territories, its average price for sugar in U.S. dollars decreased approximately 1.7% in 2014 as compared to 2013.

Coca-Cola FEMSA categorizes water as a raw material in its business. Coca-Cola FEMSA obtains water for the production of some of its natural spring water products, such as *Manantial* in Colombia and *Crystal* in Brazil, from spring water pursuant to concessions granted.

None of the materials or supplies that Coca-Cola FEMSA uses is presently in short supply, although the supply of specific materials could be adversely affected by strikes, weather conditions, governmental controls, national emergency situations, water shortages or the failure to maintain its existing water concessions.

Mexico and Central America. In Mexico, Coca-Cola FEMSA purchases its returnable plastic bottles from Graham Packaging México, S.A. de C.V., known as Graham, which is the exclusive supplier of returnable plastic bottles for The Coca-Cola Company and its bottlers in Mexico. Coca-Cola FEMSA mainly purchases resin from Indorama Ventures Polymers México, S. de R.L. de C.V. (formerly Arteva Specialties, S. de R.L. de C.V.), M. & G. Polímeros México, S.A. de C.V. and DAK Resinas Americas Mexico, S.A. de C.V., which Alpla México, S.A. de C.V., known as Alpla, and Envases Universales de México, S.A.P.I. de C.V. manufacture into non-returnable plastic bottles for Coca-Cola FEMSA.

Coca-Cola FEMSA purchases all its cans from Fábricas de Monterrey, S.A. de C.V. and Envases Universales de México, S.A.P.I. de C.V., through Promotora Mexicana de Embotelladoras, S.A. de C.V., known as PROMESA, a cooperative of *Coca-Cola* bottlers, in which, as of April 10, 2015, Coca-Cola FEMSA held a 35.0% equity interest. Coca-Cola FEMSA mainly purchases its glass bottles from EXCO Integral Services, S.A. de C.V. (formerly Compañía Vidriera, S.A. de C.V.), FEVISA Industrial, S.A. de C.V., and Glass & Silice, S.A. de C.V.

Coca-Cola FEMSA purchases sugar from, among other suppliers, PIASA and Beta San Miguel, S.A. de C.V., both sugar cane producers in which, as of April 10, 2015, Coca-Cola FEMSA held a 36.3% and 2.7% equity interest, respectively. Coca-Cola FEMSA purchases HFCS from Ingredion México, S.A. de C.V., Almidones Mexicanos, S.A. de C.V. and Cargill de México, S.A. de C.V.

Sugar prices in Mexico are subject to local regulations and other barriers to market entry that cause Coca-Cola FEMSA to pay higher prices than those paid in the international market. As a result, prices in Mexico have no correlation to international market prices. In 2014, sugar prices in Mexico decreased approximately 7.0% as compared to 2013.

In Central America, the majority of Coca-Cola FEMSA's raw materials such as glass and plastic bottles are purchased from several local suppliers. Coca-Cola FEMSA purchases all of its cans from PROMESA. Sugar is available from suppliers that represent several local producers. In Costa Rica, Coca-Cola FEMSA acquires plastic non-returnable bottles from Alpla C.R. S.A., and in Nicaragua Coca-Cola FEMSA acquires such plastic bottles from Alpla Nicaragua, S.A.

South America (excluding Venezuela). In Colombia, Coca-Cola FEMSA uses sugar as a sweetener in most of its products, which it buys from several domestic sources. Coca-Cola FEMSA purchases plastic bottles from Amcor Rigid Plastics de Colombia, S.A. and Tapón Corona de Colombia S.A. Coca-Cola FEMSA has historically purchased all of its glass bottles from Peldar O-I; however, it has engaged new suppliers and has recently acquired glass bottles from Al Tajir and Frigoglass in both cases from the United Arab Emirates. Coca-Cola FEMSA purchases all of its cans from Crown Colombiana, S.A., which are only available through this local supplier. Grupo Ardila Lulle, owners of Coca-Cola FEMSA's competitor Postobón, own a minority equity interest in Peldar O-I and Crown Colombiana, S.A.

Sugar is available in Brazil at local market prices, which historically have been similar to international prices. Sugar prices in Brazil decreased approximately 4.1% as compared to 2013. **See "Item 11. Quantitative and Qualitative Disclosures about Market Risk—Commodity Price Risk."** Coca-Cola FEMSA purchases glass bottles, plastic bottles and cans from several domestic and international suppliers.

In Argentina, Coca-Cola FEMSA mainly uses HFCS that it purchases from several different local suppliers as a sweetener in its products. Coca-Cola FEMSA purchases glass bottles, plastic cases and other raw materials from several domestic sources. Coca-Cola FEMSA purchases plastic preforms, as well as returnable plastic bottles, at competitive prices from Andina Empaques S.A., a local subsidiary of Embotelladora Andina S.A., a Coca-Cola bottler with operations in Chile, Argentina, Brazil and Paraguay, and other local suppliers. Coca-Cola FEMSA also acquires plastic preforms from Alpla Avellaneda, S.A. and other suppliers.

Venezuela. In Venezuela, Coca-Cola FEMSA uses sugar as a sweetener in most of its products, which it purchase mainly from the local market. Since 2003, from time to time, Coca-Cola FEMSA has experienced a sugar shortage due to lower domestic production and the inability of the predominant sugar importers to obtain permission to import in a timely manner. While sugar distribution to the food and beverages industry and to retailers is controlled by the government, Coca-Cola FEMSA did not experience any disruptions during 2014 with respect to access to sufficient sugar supply.

However, we cannot assure you that Coca-Cola FEMSA will not experience disruptions in its ability to meet its sugar requirements in the future should the Venezuelan government impose restrictive measures. Coca-Cola FEMSA buys glass bottles from one local supplier, Productos de Vidrio, S.A., the only supplier authorized by The Coca-Cola Company. Coca-Cola FEMSA acquires most of its plastic non-returnable bottles from Alpla de Venezuela, S.A. and most of its aluminum cans from a local producer, Dominguez Continental, C.A.

Under current regulations promulgated by the Venezuelan authorities, Coca-Cola FEMSA's ability and that of its suppliers to import some of the raw materials and other supplies used in its production could be limited, and access to the official exchange rate for these items, including, among others, concentrate, resin, aluminum, plastic caps, distribution trucks and vehicles is only achieved by obtaining proper approvals from the relevant authorities.

FEMSA Comercio

Overview and Background

FEMSA Comercio operates the largest chain of small-format stores in Mexico, measured in terms of number of stores as of December 31, 2014, mainly under the trade name OXXO. As of December 31, 2014, FEMSA Comercio operated 12,853 OXXO stores, of which 12,812 are located throughout the country, with a particularly strong presence in the northern part of Mexico, and the remaining 41 stores are located in Bogotá, Colombia.

FEMSA Comercio was established by FEMSA in 1978 when two OXXO stores were opened in Monterrey, one store in Mexico City and another store in Guadalajara. The motivating factor behind FEMSA's entrance into the retail industry was to enhance beer sales through company-owned retail outlets as well as to gather information on customer preferences. In 2014, a typical OXXO store carried 2,744 different store keeping units (SKUs) in 31 main product categories.

In recent years, FEMSA Comercio has represented an effective distribution channel for our beverage products, as well as a rapidly growing point of contact with our consumers. Based on the belief that location plays a major role in the long-term success of a retail operation such as a small-format store, as well as a role in our continually improving ability to accelerate and streamline the new-store development process, FEMSA Comercio has focused on a strategy of rapid, profitable growth. FEMSA Comercio opened 1,040, 1,120 and 1,132 net new OXXO stores in 2012, 2013 and 2014, respectively. The accelerated expansion in the number of OXXO stores yielded total revenue growth of 12.4% to reach Ps. 109,624 million in 2014. OXXO same-store sales increased an average of 2.7%, driven by an increased average customer ticket without any change in same-store traffic. FEMSA Comercio performed approximately 3.4 billion transactions in 2014 compared to 3.2 billion transactions in 2013.

Business Strategy

A fundamental element of FEMSA Comercio's business strategy is to utilize its position in the small-format store market to grow in a cost-effective and profitable manner. As a market leader in small-format store retailing, based on internal company surveys, management believes that FEMSA Comercio has an indepth understanding of its markets and significant expertise in operating a national store chain. FEMSA Comercio intends to continue increasing its store base while capitalizing on the market knowledge gained at existing stores.

FEMSA Comercio has developed proprietary models to assist in identifying appropriate store locations, store formats and product categories. Its model utilizes location-specific demographic data and FEMSA Comercio's experience in similar locations to fine tune the store format and product offerings to the target market. Market segmentation is becoming an important strategic tool, and it should increasingly allow FEMSA Comercio to improve the operating efficiency of each location and the overall profitability of the chain.

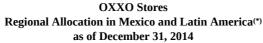
FEMSA Comercio has made and will continue to make significant investments in IT to improve its ability to capture customer information from its existing OXXO stores and to improve its overall operating performance. The majority of products carried through OXXO stores are bar-coded, and all OXXO stores are equipped with point-of-sale systems that are integrated into a company-wide computer network. To implement revenue management strategies, FEMSA Comercio created a division in charge of product category management for products, such as beverages, fast food and perishables, to enhance and better utilize its consumer information base and market intelligence capabilities.

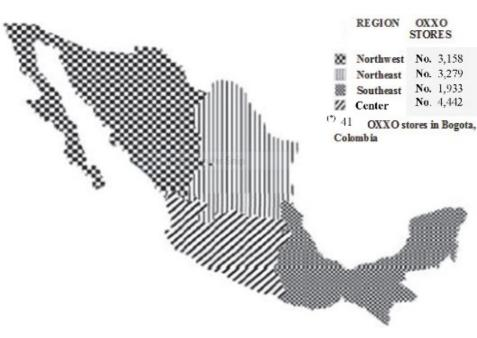
FEMSA Comercio utilizes a technology platform supported by an enterprise resource planning (ERP) system, as well as other technological solutions such as merchandising and point-of-sale systems, which will allow FEMSA Comercio to continue redesigning its key operating processes and enhance the usefulness of its market information going forward. In addition, FEMSA Comercio has expanded its operations by opening 3 new OXXO stores in Bogotá, Colombia in 2014.

FEMSA Comercio has adopted innovative promotional strategies in order to increase store traffic and sales. In particular, FEMSA Comercio sells high-frequency items such as beverages, snacks and cigarettes at competitive prices. FEMSA Comercio's ability to implement this strategy profitably is partly attributable to the size of the OXXO stores chain, as FEMSA Comercio is able to work together with its suppliers to implement their revenue-management strategies through differentiated promotions. OXXO stores' national and local marketing and promotional strategies are an effective revenue driver and a means of reaching new segments of the population while strengthening the OXXO brand. For example, the organization has refined its expertise in executing cross promotions (discounts on multi-packs or sales of complementary products at a special price) and targeted promotions to attract new customer segments, such as housewives, by expanding the offerings in the grocery product category in certain stores. FEMSA Comercio is also strengthening its capabilities to increasingly provide consumers with services such as utility bill payment and other basic transactions.

Store Locations

With 12,812 OXXO stores in Mexico and 41 OXXO stores in Colombia as of December 31, 2014, FEMSA Comercio operates the largest small-format store chain in Latin America measured by number of stores. OXXO stores are concentrated in the northern part of Mexico, but also have a growing presence in the rest of the country.





FEMSA Comercio has aggressively expanded its number of OXXO stores over the past several years. The average investment required to open a new OXXO store varies, depending on location and format and whether the store is opened in an existing retail location or requires construction of a new store. FEMSA Comercio is generally able to use supplier credit to fund the initial inventory of new OXXO stores.

OXXO Stores Total Growth

		Year Ended December 31,			
	2014	2013	2012	2011	2010
Total OXXO stores	12,853	11,721	10,601	9,561	8,426
Store growth (% change over previous year)	9.7%	10.6%	10.9%	13.5%	14.9%

FEMSA Comercio currently expects to continue the OXXO stores growth trend established over the past several years by emphasizing growth in areas of high economic potential in existing markets and by expanding in underserved and unexploited markets. Management believes that the southeast part of Mexico is particularly underserved by the small-format store industry.

The identification of locations and pre-opening planning in order to optimize the results of new OXXO stores are important elements in FEMSA Comercio's growth plan. FEMSA Comercio continuously reviews store performance against certain operating and financial benchmarks to optimize the overall performance of the chain. OXXO stores unable to maintain benchmark standards are generally closed. Between December 31, 2010 and 2014, the total number of OXXO stores increased by 4,427, which resulted from the opening of 4,573 new stores and the closing of 146 existing stores.

Competition

FEMSA Comercio, mainly through OXXO stores, competes in the overall retail market, which we believe is highly competitive. OXXO stores face competition from small-format stores like 7-Eleven, Super Extra, Super City, Círculo K stores and other numerous chains of retailers across Mexico, from other regional small-format retailers to small informal neighborhood stores. OXXO competes both for consumers and for new locations for stores and the managers to operate those stores. FEMSA Comercio operates in the 32 Mexican states and has much broader geographical coverage than any of its competitors in Mexico.

Market and Store Characteristics

Market Characteristics

FEMSA Comercio is placing increased emphasis on market segmentation and differentiation of store formats to more appropriately serve the needs of customers on a location-by-location basis. The principal segments include residential neighborhoods, commercial and office locations and stores near schools and universities, along with other types of specialized locations.

Approximately 64.3% of OXXO stores' customers are between the ages of 15 and 35. FEMSA Comercio also segments the market according to demographic criteria, including income level.

OXXO Store Characteristics

The average size of an OXXO store is approximately 104 square meters of selling space, excluding space dedicated to refrigeration, storage or parking. The average constructed area of a store is approximately 187 square meters and, when parking areas are included, the average store size is approximately 421 square meters.

FEMSA Comercio—Operating Indicators

		Year Ended December 31,			
	2014	2013	2012	2011	2010
		(percentage increase compared to			
		previous year)			
Total FEMSA Comercio revenues	12.4%	12.9%	16.6%	19.0%	16.3%
OXXO same-store sales ⁽¹⁾	2.7%	2.4%	7.7%	9.2%	5.2%

Same-store sales growth is calculated by comparing the sales of stores for each year that have been in operation for more than 12 months with the sales of
those same stores during the previous year.

Beer, cigarettes, soft drinks and other beverages and snacks represent the main product categories for OXXO stores. FEMSA Comercio has a distribution agreement with Cuauhtémoc Moctezuma (which is now part of the Heineken Group). As a result of this agreement, OXXO stores only carry beer brands produced and distributed by Cuauhtémoc Moctezuma. OXXO stores will continue to benefit from the existing relationship under which Cuauhtémoc Moctezuma will continue to be the exclusive supplier of beer to OXXO until June 2020.

Approximately 59% of OXXO stores are operated by independent managers responsible for all aspects of store operations. The managers are commission agents and are not employees of FEMSA Comercio. Each store manager is the legal employer of the store's staff, which typically numbers six people per store. FEMSA Comercio continually invests in on-site operating personnel, with the objective of promoting loyalty, customer service and low personnel turnover in the stores.

Advertising and Promotion

FEMSA Comercio's marketing efforts for OXXO stores include both specific product promotions and image advertising campaigns. These strategies seek to increase store traffic and sales, and to reinforce the OXXO name and market position.

FEMSA Comercio manages its advertising for OXXO stores on three levels depending on the nature and scope of the specific campaign: local or store-specific, regional and national. Store-specific and regional campaigns are closely monitored to ensure consistency with the overall corporate image of OXXO stores and to avoid conflicts with national campaigns. FEMSA Comercio primarily uses point of purchase materials, flyers, handbills and print and radio media for promotional campaigns, although television is used occasionally for the introduction of new products and services. The OXXO store chain's image and brand name are presented consistently across all stores, irrespective of location.

Inventory and Purchasing

FEMSA Comercio has placed considerable emphasis on improving operating performance. As part of these efforts, FEMSA Comercio continues to invest in extensive information management systems to improve inventory management. Electronic data collection has enabled FEMSA Comercio to reduce average inventory levels. Inventory replenishment decisions are carried out on a store-by-store basis.

Management believes that the OXXO store chain's scale of operations provides FEMSA Comercio with a competitive advantage in its ability to realize strategic alliances with suppliers. General category offerings are determined on a national level, although purchasing decisions are implemented on a local, regional or national level, depending on the nature of the product category. Given the fragmented nature of the retail industry in Mexico in general, Mexican producers of beer, soft drinks, bread, dairy products, snacks, cigarettes and other high-frequency products have established proprietary distribution systems with extensive direct distribution routes. As a result, approximately 53% of the OXXO store chain's total sales consist of products that are delivered directly to the stores by suppliers. Other products with longer shelf lives are distributed to stores by FEMSA Comercio's distribution system, which includes 16 regional warehouses located in Monterrey, Guadalajara, Mexicali, Mérida, León, Obregón, Puebla, Queretaro, Chihuahua, Reynosa, Saltillo, Tijuana, Toluca, Villahermosa and two in Mexico City. The distribution centers operate a fleet of approximately 792 trucks that make deliveries to each store approximately twice per week.

Seasonality

OXXO stores experience periods of high demand in December, as a result of the holidays, and in July and August, as a result of increased consumption of beer and soft drinks during the hot summer months. The months of November and February are generally the weakest sales months for OXXO stores. In general, colder weather during these months reduces store traffic and consumption of cold beverages.

Entry into Drugstore Market

During 2013, FEMSA Comercio entered the drugstore market in Mexico through two transactions. FEMSA Comercio through CCF, closed the acquisition of Farmacias YZA, a leading drugstore operator in Southeast Mexico, headquartered in Merida, Yucatan. The founding shareholders of Farmacias YZA hold a 25% stake in CCF. Following this transaction, on May 13, 2013, CCF acquired Farmacias Moderna, a leading drugstore operator in the western state of Sinaloa.

In December 2014, FEMSA Comercio through CCF agreed to acquire 100% of Farmacias Farmacón, a a regional pharmacy chain consisting of 213 stores in the northwestern Mexican states of Sinaloa, Sonora, Baja California and Baja California Sur. With this transaction, FEMSA Comercio will reach a total of approximately 803 pharmacy stores. The transaction is pending customary regulatory approvals, and is expected to close during the second quarter of 2015.

The rationale for entering this new market is anchored on our belief that FEMSA Comercio has developed certain capabilities and skills that should be applicable and useful in the operation of other small retail formats. These capabilities include site selection, logistics, business processes, human resources, inventory and supplier management. The drugstore market in Mexico is very fragmented and FEMSA Comercio believes it is well equipped to create value by entering this market and pursuing a growth strategy that maximizes the opportunity.

Entry into Quick Service Restaurant Market

Following the same rationale that its capabilities and skills are well suited to different types of small-format retail, during 2013 FEMSA Comercio also entered the quick service restaurant market in Mexico through the 80% acquisition of Doña Tota. This is a leading regional chain specializing in Mexican food with a particularly strong presence in the northeast of the country. This acquisition presented FEMSA Comercio with the opportunity to grow Doña Tota's standalone store base across the country, while also offering the benefit of advancing FEMSA Comercio's prepared food capabilities and expertise.

Gas Station Market

Since 1995, FEMSA Comercio has been providing services and assets for the operation of gasoline service stations through agreements with third parties that own Petroleos Mexicanos (PEMEX) franchises, using the commercial brand OXXO Gas. As of December 31, 2014 there were 227 OXXO Gas stations, most of them adjacent to OXXO stores.

Mexican legislation has historically precluded FEMSA Comercio from participating in the retail sale of gasoline and therefore precluded ownership of PEMEX franchises, given our foreign institutional investor base. In response to recent changes in this legislation, FEMSA Comercio has agreed to acquire the related PEMEX franchises from the aforementioned third parties and plans to lease, acquire or open more gasoline service stations in the future.

Other Stores

FEMSA Comercio also operates other small-format stores, which include soft discount stores with a focus on perishables and liquor stores.

Equity Investment in the Heineken Group

As of December 31, 2014, FEMSA owned a non-controlling interest in the Heineken Group, one of the world's leading brewers. As of December 31, 2014, our 20% economic interest in the Heineken Group was comprised of 43,018,320 shares of Heineken Holding N.V. and 72,182,203 shares of Heineken N.V. For 2014, FEMSA recognized equity income of Ps. 5,244 million regarding its 20% economic interest in the Heineken Group; see Note 10 to our audited consolidated financial statements.

As described above, FEMSA Comercio has a distribution agreement with Cuauhtémoc Moctezuma (which is now a part of the Heineken Group) pursuant to which OXXO stores only carry beer brands produced and distributed by Cuauhtémoc Moctezuma. OXXO stores will continue to benefit from the existing relationship under which Cuauhtémoc Moctezuma will continue to be the exclusive supplier of beer to OXXO until June 2020. As of April 30, 2010, Coca-Cola FEMSA has agreed with Cervejarias Kaiser (also now part of the Heineken Group) to continue to distribute and sell the Kaiser beer portfolio in Coca-Cola FEMSA's Brazilian territories for a 20-year term beginning in 2003, consistent with the arrangement already in place. In addition, our logistic services subsidiary provides certain services to Cuauhtémoc Moctezuma and its subsidiaries.

Other Business

Our other business consists of the following smaller operations that support our core operations:

- Our logistics services subsidiary provides a broad range of logistics and vehicle maintenance services to Coca-Cola FEMSA, FEMSA Comercio and third-party clients in the beverages, consumer products and retail industries. It has operations in Mexico, Brazil, Colombia, Panama, Costa Rica, Nicaragua and Perú.
- Our refrigeration business produces vertical and horizontal commercial refrigerators for the soft drink, beer and food industries, with an annual capacity of 535,800 units at December 31, 2014. In 2014, this business sold 418,064 refrigeration units, 30% of which were sold to Coca-Cola FEMSA, and the remainder of which were sold to third parties.
- Our corporate services subsidiary employs our corporate staff, including the personnel managing the areas of finance, corporate accounting, taxation, legal, financial and strategic planning, human resources, corporate affairs and internal audit. Through this subsidiary, we direct, control, supervise and review the operations of our sub-holding companies. As of December 31, 2014, FEMSA Comercio and our other business subsidiaries pay management fees for the services provided to them. In addition, Coca-Cola FEMSA has entered into a services agreement pursuant to which it pays for specific services.

Description of Property, Plant and Equipment

As of December 31, 2014, we owned all of our manufacturing facilities and substantially all of our warehouses and distribution centers. Our properties primarily consisted of production and distribution facilities for our soft drink operations and office space. In addition, FEMSA Comercio owns approximately 11.2% of the OXXO store locations, while the other stores are located in properties that are rented under long-term lease arrangements with third parties.

The table below summarizes by country the installed capacity and percentage utilization of Coca-Cola FEMSA's production facilities:

Bottling Facility Summary As of December 31, 2014

Country	Installed Capacity (thousands of unit cases)	Utilization ⁽¹⁾ (%)
Mexico	2,939,936	58%
Guatemala	45,500	69%
Nicaragua	67,700	68%
Costa Rica	81,200	56%
Panama	56,700	57%
Colombia	532,616	56%
Venezuela	275,542	86%
Brazil	1,044,932	67%
Argentina	340,397	65%

(1) Annualized rate.

The table below summarizes by country the location and facility area of each of Coca-Cola FEMSA's production facilities.

Bottling Facility by Location As of December 31, 2014

Country	Plant	Facility Area
<u>country</u>		(thousands
		of sq. meters)
Mexico	San Cristóbal de las Casas, Chiapas	45
	Cuautitlán, Estado de México	35
	Los Reyes la Paz, Estado de México	50
	Toluca, Estado de México	317
	León, Guanajuato	124
	Morelia, Michoacán	50
	Ixtacomitán, Tabasco	117
	Apizaco, Tlaxcala	80
	Coatepec, Veracruz	142
	La Pureza Altamira, Tamaulipas	300
	Poza Rica, Veracruz	42
	Pacífico, Estado de México	89
	Cuernavaca, Morelos	37
	Toluca, Estado de México (Ojuelos)	41
	San Juan del Río, Querétaro	84
	Querétaro, Querétaro	80
	Cayaco, Acapulco	104
Guatemala	Guatemala City	46
Nicaragua	Managua	54
Costa Rica	Calle Blancos, San José	52
	Coronado, San José	14
Panama	Panama City	29
Colombia	Barranquilla	37
	Bogotá, DC	105
	Bucaramanga	26
	Cali	76
	Manantial, Cundinamarca	67
	Tocancipá	298
	Medellín	47

Country	Plant	Facility Area (thousands
Venezuela	Antímano	of sq. meters) 15
	Barcelona	141
	Maracaibo	68
	Valencia	100
Brazil	Campo Grande	36
	Jundiaí	191
	Mogi das Cruzes	119
	Belo Horizonte	73
	Porto Real	108
	Maringá	160
	Marilia	159
	Curitiba	119
	Baurú	39
	Itabirito	320
Argentina	Alcorta, Buenos Aires	73
	Monte Grande, Buenos Aires	32

Insurance

We maintain an "all risk" insurance policy covering our properties (owned and leased), machinery and equipment and inventories as well as losses due to business interruptions. The policy covers damages caused by natural disaster, including hurricane, hail, earthquake and damages caused by human acts, including explosion, fire, vandalism and riot. We also maintain a freight transport insurance policy that covers damages to goods in transit. In addition, we maintain a liability insurance policy that covers product liability. We purchase our insurance coverage through an insurance broker. In 2014, the policies for "all risk" property insurance, freight transport insurance and liability insurance were issued by ACE Seguros, S.A. Our "all risk" coverage was partially reinsured in the international reinsurance market. We believe that our coverage is consistent with the coverage maintained by similar companies.

Capital Expenditures and Divestitures

Our consolidated capital expenditures, net of disposals, for the years ended December 31, 2014, 2013 and 2012 were Ps. 18,163 million, Ps. 17,882 million and Ps. 15,560 million respectively, and were for the most part financed from cash from operations generated by our subsidiaries. These amounts were invested in the following manner:

		Year Ended December 31,		
		2014	2013	2012
		(In mil	lions of Mexican pe	sos)
Coca-Cola FEMSA	P	s. 11,313	Ps. 11,703	Ps. 10,259
FEMSA Comercio		5,191	5,683	4,707
Other		1,659	496	594
Total	Pe	s. 18.163	Ps. 17.882	Ps. 15,560

Coca-Cola FEMSA

In 2014, Coca-Cola FEMSA focused its capital expenditures on investments in (1) increasing production capacity, (2) placing coolers with retailers, (3) returnable bottles and cases, (4) improving the efficiency of its distribution infrastructure and (5) information technology. Through these measures, Coca-Cola FEMSA strives to improve its profit margins and overall profitability.

FEMSA Comercio

FEMSA Comercio's principal investment activity is the construction and opening of new stores. During 2014, FEMSA Comercio opened 1,132 net new OXXO stores. FEMSA Comercio invested Ps. 5,191 million in 2014 in the addition of new stores, warehouses and improvements to leased properties.

Regulatory Matters

Antitrust Legislation

The Ley Federal de Competencia Económica (Federal Antitrust Law) became effective on June 22, 1993, regulating monopolistic practices and requiring Mexican government approval of certain mergers and acquisitions. The Federal Antitrust Law subjects the activities of certain Mexican companies, including us, to regulatory scrutiny.

In June 2013, following a comprehensive reform to the Mexican Constitution, a new antitrust authority with autonomy was created: the Federal Antitrust Commission (*Comisión Federal de Competencia Económica*, or the CFCE). As a result of these amendments, new antitrust and telecommunications specialized courts were created and commenced hearing cases in August 2013. In July 2014, a new Federal Antitrust Law came into effect based on the amended constitutional provisions.

These amendments granted more power to the CFCE, including the ability to regulate essential facilities, order the divestment of assets and eliminate barriers to competition, set higher fines for violations of the Federal Antitrust Law, implement important changes to rules governing mergers and anti-competitive behavior and limit the availability of legal defenses against the application of the law. Management believes that we are currently in compliance in all material respects with Mexican antitrust legislation.

In Mexico and in some of the other countries in which we operate, we are involved in different ongoing competition related proceedings. We believe that the outcome of these proceedings will not have a material adverse effect on our financial position or results. See "Item 8. Financial Information—Legal Proceedings—Coca-Cola FEMSA."

Price Controls

Voluntary price restraints or statutory price controls have been imposed historically in several of the countries in which Coca-Cola FEMSA operates. Currently, there are no price controls on Coca-Cola FEMSA's products in any of the territories in which it has operations, except for those in Argentina, where authorities directly supervise five products sold through supermarkets as a measure to control inflation, and Venezuela, where the government has imposed price controls on certain products, including bottled water. In addition, in January 2014, the Venezuelan government passed the Fair Prices Law (*Ley Orgánica de Precios Justos*), which was amended in November 2014 mainly to increase applicable fines and penalties. This law substitutes both the Access to Goods and Services Defense Law (*Ley para la Defensa y Acceso a las Personas a los Bienes y Servicios*) and the Fair Costs and Prices Law (*Ley de Costos y Precios Justos*), which have both been repealed. The purpose of this law is to establish regulations and administrative processes to impose a limit on profits earned on the sale of goods, including our products, seeking to maintain price stability of, and equal access to, goods and services. This law imposes an obligation to manufacturing companies to label products with the fair or maximum sales' price for each product. Coca-Cola FEMSA is currently in the process of implementing the necessary procedures and expects to be in compliance with this requirement by the imposed deadline. This law also creates the National Office of Costs and Prices which main role is to oversee price controls and set maximum retail prices on certain consumer goods and services. We cannot assure you that Coca-Cola FEMSA will be in compliance at all times with these laws based on changes, market dynamics in these two countries and the lack of clarity of certain basic aspects of the applicable law in Venezuela. Any such changes and potential violations may have an adverse impact on Coca-Cola FEMSA. See "Item 3. Key Information—Ri

Mexican Tax Reform

In December of 2013, the Mexican government enacted a package of tax reforms (the "2014 Tax Reform") which includes several significant changes to tax laws, discussed in further detail below, that entered into effect on January 1, 2014. The most significant changes are as follows:

- The introduction of a new withholding tax at the rate of 10% for dividends and/or distributions of earnings generated in 2014 and beyond;
- The elimination of the exemption on gains from the sale of shares through a stock exchange recognized under applicable Mexican tax law. The gain will be taxable at the rate of 10% and will be paid by the shareholder based on the information provided by the financial intermediary. Transferors that are residents of a country with which Mexico has entered into a tax treaty for the avoidance of double taxation will be exempt. **See "Item 10. Additional Information—Taxation—Mexican Taxation."**
- A fee of one Mexican peso per liter on the sale and import of flavored beverages with added sugar, and an excise tax of 8% on food with caloric content equal to, or greater than 275 kilocalories per 100 grams of product;
- The prior 11% value added tax (VAT) rate that applied to transaction in the border region was raised to 16%, matching the general VAT rate
 applicable in the rest of Mexico;
- The elimination of the tax on cash deposits (IDE) and the business flat tax (IETU);
- Deductions on exempt payroll items for workers are limited to 53%;
- The income tax rate in 2013 and 2012 was 30%. Scheduled decreases to the income tax rate that would have reduced the rate to 29% in 2014 and 28% in 2015 and thereafter, were canceled in connection with the 2014 Tax Reform;
- The repeal of the existing tax consolidation regime, which is effective as of January 1, 2014, modified the payment term of a tax on assets payable of Ps. 180, which will be paid over the following 5 years instead of an indefinite term; and
- The introduction of a new optional tax integration regime (a modified form of tax consolidation), which replaces the previous tax consolidation regime. The new optional tax integration regime requires an equity ownership of at least 80% for qualifying subsidiaries and would allow us to defer the annual tax payment of our profitable participating subsidiaries for a period equivalent to 3 years to the extent their individual tax expense exceeds the integrated tax expense of the Company.

Similar to other affected entities in the industry, Coca-Cola FEMSA has filed constitutional challenges (*amparo*) against the new special tax referred to above on the production, sale and importation of beverages with added sugar and HFCS. Coca-Cola FEMSA cannot ensure that these measures will have the desired effect or that Coca-Cola FEMSA will prevail in its constitutional challenge.

Other Recent Tax Reforms

On January 1, 2015, a general tax reform became effective in Colombia. This reform included the imposition of a new temporary tax on net equity through 2017 to Colombian residents and non-residents who own property in Colombia directly or indirectly through branches or permanent establishments. The relevant taxable base will be determined annually based on a formula. For net equity that exceeds 5.0 billion Colombian pesos (approximately US\$ 2.1 million) the rate will be 1.15% in 2015, 1.00% in 2016 and 0.40% in 2017. In addition, the tax reform in Colombia imposed that the supplementary income tax at a rate of 9% as contributions to social programs, which was previously scheduled to decrease to 8% by 2015, will remain indefinitely. Additionally, this tax reform included the imposition of a temporary contribution to social programs at a rate of 5%, 6%, 8% and 9% for the years 2015, 2016, 2017 and 2018, respectively. Finally, this reform establishes an income tax deduction of 2% of value-added tax paid in the acquisition or import of hard assets, such as tangible and amortizable assets that are not sold or transferred in the ordinary course of business and that are used for the production of goods or services.

In Guatemala, the income tax rate for 2014 was 28% and it decreased for 2015 to 25%, as scheduled.

On November 18, 2014, a tax reform became effective in Venezuela. This reform included changes on how the carrying value of operating losses is reported. The reform established that operating losses carried forward year over year (but limited to three fiscal years) may not exceed 25% of the taxable income in the relevant period. The reform also eliminated the possibility to carry over losses relating to inflationary adjustments and included changes that grant Venezuelan tax authorities broader powers and authority in connection with their ability to enact administrative rulings related to income tax withholding and to collect taxes and increase fines and penalties for tax-related violations, including the ability to confiscate assets without a court order.

Taxation of Beverages

All the countries in which Coca-Cola FEMSA operates, except for Panama, impose a value-added tax on the sale of sparkling beverages, with a rate of 16% in Mexico, 12% in Guatemala, 15% in Nicaragua, 16.2% in Costa Rica, 16% in Colombia (applied only to the first sale in the supply chain), 12% in Venezuela, 21% in Argentina, and in Brazil 17% in the states of Mato Grosso do Sul and Goiás and 18% in the states of São Paulo, Minas Gerais, Paraná and Rio de Janeiro. The state of Rio de Janeiro also charges an additional 1% as a contribution to a poverty eradication fund. In Brazil the value-added tax is grossed-up and added, along with federal sales tax, at the taxable basis. In addition, Coca-Cola FEMSA is responsible for charging and collecting the value-added tax from each of its retailers in Brazil, based on average retail prices for each state where it operates, defined primarily through a survey conducted by the government of each state, which in 2014 represented an average taxation of approximately 9.4% over net sales.

In addition, several of the countries in which Coca-Cola FEMSA operates impose the following excise or other taxes:

- Mexico imposes an excise tax of Ps. 1.00 per liter on the production, sale and importation of beverages with added sugar and HFCS as of January 1, 2014. This tax is applied only to the first sale and Coca-Cola FEMSA is responsible for charging and collecting this excise tax.
- Guatemala imposes an excise tax of 0.18 cents in local currency (Ps. 0.3489 as of December 31, 2014) per liter of sparkling beverage.
- Costa Rica imposes a specific tax on non-alcoholic bottled beverages based on the combination of packaging and flavor, currently assessed at 18.35 colones (Ps. 0.4955 as of December 31, 2014) per 250 ml, and an excise tax currently assessed at 6.373 colones (approximately Ps. 0.174 as of December 31, 2014) per 250 ml.
- Nicaragua imposes a 9.0% tax on consumption, and municipalities impose a 1.0% tax on our Nicaraguan gross income.
- Panama imposes a 5.0% tax based on the cost of goods produced and a 10.0% selective consumption tax on syrups, powders and concentrate.
- Argentina imposes an excise tax of 8.7% on sparkling beverages containing less than 5.0% lemon juice or less than 10.0% fruit juice, and an excise tax of 4.2% on sparkling water and flavored sparkling beverages with 10.0% or more fruit juice, although this excise tax is not applicable to some of Coca-Cola FEMSA's products.
- Brazil assesses an average production tax of approximately 4.8% and an average sales tax of approximately 8.8% over net sales. These taxes are fixed by the federal government based on national average retail prices obtained through surveys. The national average retail price of each product and presentation is multiplied by a fixed rate combined with specific multipliers for each presentation, to obtain a fixed tax per liter, per product and presentation. These taxes are applied only to the first sale and Coca-Cola FEMSA is responsible for charging and collecting these taxes from each of its retailers. Beginning on May 1, 2015, these federal taxes will be applied based on the price sold, as detailed in Coca-Cola FEMSA's invoices, instead of an average retail price combined with a fixed tax rate and multiplier per presentation. Based on this new calculation, Coca-Cola FEMSA expects production tax will range between 3.2% and 4.0% and sales tax will range between 8.3% and 11.7%.
- Colombia's municipalities impose a sales tax that varies between 0.35% and 1.2% of net sales.
- Venezuela's municipalities impose a variable excise tax applied only to the first sale that varies between 0.6% and 2.5% of net sales.

Environmental Matters

In all of our territories, our operations are subject to federal and state laws and regulations relating to the protection of the environment.

Mexico

The Mexican federal authority in charge of overseeing compliance with the federal environmental laws is the *Secretaria del Medio Ambiente y Recursos Naturales or* Secretary of Environment and Natural Resources, which we refer to as "SEMARNAT". An agency of SEMARNAT, the *Procuraduría Federal de Protección al Ambiente* or Federal Environmental Protection Agency, which we refer to as "PROFEPA", has the authority to enforce the Mexican federal environmental laws. As part of its enforcement powers, PROFEPA can bring administrative, civil and criminal proceedings against companies and individuals that violate environmental laws, regulations and Mexican Official Standards and has the authority to impose a variety of sanctions. These sanctions may include, among other things, monetary fines, revocation of authorizations, concessions, licenses, permits or registrations, administrative arrests, seizure of contaminating equipment, and in certain cases, temporary or permanent closure of facilities. Additionally, as part of its inspection authority, PROFEPA is entitled to periodically inspect the facilities of companies whose activities are regulated by the Mexican environmental legislation and verify compliance therewith. Furthermore, in special situations or certain areas where federal jurisdiction is not applicable or appropriate, the state and municipal authorities can administer and enforce certain environmental regulations of their respective jurisdictions.

In Mexico, the principal legislation relating to environmental matters is the *Ley General de Equilibrio Ecológico y Protección al Ambiente* (Federal General Law for Ecológical Equilibrium and Environmental Protection, or the Mexican Environmental Law) and the *Ley General para la Prevención y Gestión Integral de los Residuos* (General Law for the Prevention and Integral Management of Waste). Under the Mexican Environmental Law, rules have been promulgated concerning water, air and noise pollution and hazardous substances. In particular, Mexican environmental laws and regulations require that we file periodic reports with respect to air and water emissions and hazardous wastes and set forth standards for waste water discharge that apply to our operations. We are also subject to certain minimal restrictions on the operation of delivery trucks in Mexico City. We have implemented several programs designed to facilitate compliance with air, waste, noise and energy standards established by current Mexican federal and state environmental laws, including a program that installs catalytic converters and liquid petroleum gas in delivery trucks for our operations in Mexico City.

In addition, we are subject to the *Ley de Aguas Nacionales de 1992* (as amended, the 1992 Water Law), enforced by the *Comisión Nacional del Agua* (National Water Commission). Adopted in December 1992, and amended in 2004, the 1992 Water Law provides that plants located in Mexico that use deep water wells to supply their water requirements must pay a fee to the local governments for the discharge of residual waste water to drainage. Pursuant to this law, certain local authorities test the quality of the waste water discharge and charge plants an additional fee for measurements that exceed certain standards published by the National Water Commission. In the case of non-compliance with the law, penalties, including closures, may be imposed. All of Coca-Cola FEMSA's bottling plants located in Mexico have met these standards. In addition, Coca-Cola FEMSA's plants in Apizaco and San Cristóbal are certified with ISO 14001.

In Coca-Cola FEMSA's Mexican operations, it established a partnership with The Coca-Cola Company and ALPLA, a supplier of plastic bottles to Coca-Cola FEMSA in Mexico, to create *Industria Mexicana de Reciclaje* (IMER), a PET recycling facility located in Toluca, Mexico. This facility started operations in 2005 and has a recycling capacity of approximately 25,000 metric tons per year from which 15,000 metric tons can be re-used in PET bottles for food packaging purposes. Coca-Cola FEMSA has also continued contributing funds to a nationwide recycling company, *Ecología y Compromiso Empresarial* (Environmentally Committed Companies). In addition, Coca-Cola FEMSA's plants located in Toluca, Reyes, Cuautitlán, Apizaco, San Cristóbal, Morelia, Ixtacomitan, Coatepec, Poza Rica, Ojuelos, Pacífico and Cuernavaca have received or are in the process of receiving a Certificado de Industria Limpia (Certificate of Clean Industry).

Additionally, several of our subsidiaries have entered into long-term wind power purchase agreements with wind park developers in Mexico to receive electrical energy for use at production and distribution facilities of FEMSA and Coca-Cola FEMSA throughout Mexico, as well as for a significant number of OXXO stores.

Central America

Coca-Cola FEMSA's Central American operations are subject to several federal and state laws and regulations relating to the protection of the environment, which have been enacted in the last ten years, as awareness has increased in this region about the protection of the environment and the disposal of hazardous and toxic materials as well as water usage. Coca-Cola FEMSA's Costa Rica and Panama operations have participated in a joint effort along with the local division of The Coca-Cola Company called *Misión Planeta* (Mission Planet) for the collection and recycling of non-returnable plastic bottles.

Colombia

Coca-Cola FEMSA's Colombian operations are subject to several Colombian federal and state laws and regulations related to the protection of the environment and the disposal of treated water and toxic and hazardous materials. These laws include the control of atmospheric emissions, noise emissions, disposal of treated water and strict limitations on the use of chlorofluorocarbons. In addition, on February 6, 2012, Colombia promulgated Decree No. 303, which requires Coca-Cola FEMSA to apply for an authorization to discharge its water into public waterways. Coca-Cola FEMSA is engaged in nationwide reforestation programs, and campaigns for the collection and recycling of glass and plastic bottles. Coca-Cola FEMSA has also obtained and maintained the ISO 9001, ISO 14001, OHSAS 18001, FSSC 22000 and PAS 220 certifications for its plants located in Medellin, Cali, Bogota, Barranquilla, Bucaramanga and La Calera, as recognition for the highest quality and food harmlessness in its production processes, which is evidence of its strict level of compliance with relevant Colombian regulations. Coca-Cola FEMSA's six plants joined a small group of companies that have obtained these certifications. Coca-Cola FEMSA's new plant located in Tocancipá commenced operations in February 2015 and Coca-Cola FEMSA expects that it will obtain the Leadership in Energy and Environmental Design (LEED) certification.

Venezuela

Coca-Cola FEMSA's Venezuelan operations are subject to several Venezuelan federal, state and municipal laws and regulations related to the protection of the environment. The most relevant of these laws are the *Ley Orgánica del Ambiente* (Organic Environmental Law), the *Ley Sobre Sustancias, Materiales y Desechos Peligrosos* (Substance, Material and Dangerous Waste Law), the *Ley Penal del Ambiente* (Criminal Environmental Law) and the *Ley de Aguas* (Water Law). Since the enactment of the Organic Environmental Law in 1995, Coca-Cola FEMSA's Venezuelan subsidiary has presented the proper authorities with plans to bring their production facilities and distribution centers into compliance with applicable laws, which mainly consist of building or expanding the capacity of water treatment plants in Coca-Cola FEMSA's bottling facilities. Coca-Cola FEMSA currently has water treatment plants in its bottling facilities located in the city of Barcelona, Valencia and in its Antimano bottling plant in Caracas and Coca-Cola FEMSA is concluding the construction and expansion of its current water treatment plant in its bottling facility in Maracaibo, which is expected to commence operations in the fourth quarter of 2015. In December 2011, Coca-Cola FEMSA obtained the ISO 14000 certification for all of its plants in Venezuela.

In addition, in December 2010, the Venezuelan government approved the *Ley Integral de Gestión de la Basura* (Comprehensive Waste Management Law), which regulates solid waste management and which may be applicable to manufacturers of products for mass consumption. The full scope of this law has not yet been established.

Brazil

Coca-Cola FEMSA's Brazilian operations are subject to several federal, state and municipal laws and regulations related to the protection of the environment. Among the most relevant laws and regulations are those dealing with the emission of toxic and hazardous gases, disposal of wastewater and solid waste, and soil contamination by hazardous chemicals, which impose penalties, such as fines, facility closures or criminal charges depending upon the level of non-compliance.

Coca-Cola FEMSA's production plant located in Jundiaí has been recognized by the Brazilian authorities for its compliance with environmental regulations and for having standards well above those imposed by the law. The plant of Jundiaí has been certified for GAO-Q and GAO-E. In addition, the plants of Jundiaí, Mogi das Cruzes, Campo Grande, Marília, Maringá, Curitiba and Bauru have been certified for (i) ISO 9001: 2008; (ii) ISO 14001: 2004 and; (iii) norm OHSAS 18001: 2007. In 2012, the Jundiaí, Campo Grande, Bauru, Marília, Curitiba, Maringá, Porto Real and Mogi das Cruzes plants were certified in standard FSSC22000.

In Brazil, a municipal regulation of the City of São Paulo, implemented pursuant to Law 13.316/2002, came into effect in May 2008. This regulation requires Coca-Cola FEMSA to collect for recycling a specified annual percentage of plastic bottles made from PET sold in the City of São Paulo; such percentage increases each year. Beginning in May 2011, Coca-Cola FEMSA was required to collect 90% of the PET bottles sold in the city of São Paulo for recycling. Currently, Coca-Cola FEMSA is not able to collect the entire required volume of PET bottles it has sold in the City of São Paulo for recycling. Since Coca-Cola FEMSA does not meet the requirements of this regulation, which we believe to be more onerous than those imposed by the countries with the highest recycling standards, it could be fined and be subject to other sanctions, such as the suspension of operations in any of its plants and/or distribution centers located in the City of São Paulo. In May 2008, Coca-Cola FEMSA, together with other bottlers in the city of São Paulo, through the Associação Brasileira das Indústrias de Refrigerantes e de Bebidas Não-alcoólicas (Brazilian Soft Drink and Non-Alcoholic Beverage Association, or ABIR), filed a motion requesting a court to overturn this regulation due to the impossibility of compliance. In addition, in November 2009, in response to a municipal authority request for Coca-Cola FEMSA to demonstrate the destination of the PET bottles sold by it in the City of São Paulo, Coca-Cola FEMSA filed a motion showing all of its recycling programs and requesting a more practical timeline to comply with the requirements of the law. In October 2010, the municipal authority of the City of São Paulo levied a fine on Coca-Cola FEMSA's Brazilian operating subsidiary of 250,000 Brazilian reais (approximately Ps. 1.4 million as of December 31, 2014) on the grounds that the report submitted by Coca-Cola FEMSA's Brazilian operating subsidiary did not comply with the 75% proper disposal requirement for the period from May 2008 to May 2010. Coca-Cola FEMSA filed an appeal against this fine, which was denied by the municipal authority in May 2013, and the administrative stage is therefore closed. Coca-Cola FEMSA is currently evaluating next steps. In July 2012, the State Appellate Court of São Paulo rendered a decision admitting an interlocutory appeal filed on behalf of ABIR suspending the fines and other sanctions to ABIR's associated companies, including Coca-Cola FEMSA's Brazilian subsidiary, for alleged noncompliance with the recycling municipal regulation up to the final resolution of the lawsuit. Coca-Cola FEMSA is currently awaiting final resolution of the lawsuit filed on behalf of ABIR. We cannot assure you that these measures will have the desired effect or that Coca-Cola FEMSA will prevail in its judicial challenge.

In August 2010, Law No. 12.305/2010 established the Brazilian National Solid Waste Policy. This policy is based on the principle of shared responsibility between the government, companies and the public, and provides for the post-consumption return of products to companies and requires public authorities to implement waste management programs. This law is regulated by Federal Decree No. 7.404/2010, and was published in December 2010. In response to the Brazilian National Solid Waste Policy, in December 2012, a proposal was provided to the Ministry of the Environment by almost 30 associations involved in the packaging sector, including ABIR in its capacity as representative for The Coca-Cola Company, Coca-Cola FEMSA's Brazilian subsidiary, and other bottlers. The proposal involved creating a "coalition" to implement systems for reverse logistics packaging non-dangerous waste that makes up the dry portion of municipal solid waste or its equivalent. The goal of the proposal is to create methodologies for sustainable development, and protect the environment, society, and the economy. Coca-Cola FEMSA is currently awaiting a final resolution from the Ministry of Environment, which it expect to receive during 2015.

Argentina

Coca-Cola FEMSA's Argentine operations are subject to federal and municipal laws and regulations relating to the protection of the environment. The most significant of these are regulations concerning waste water discharge, which are enforced by the *Secretaría de Ambiente y Desarrollo Sustentable* (Ministry of Natural Resources and Sustainable Development) and the Organismo Provincial para el Desarrollo Sostenible (Provincial Organization for Sustainable Development) for the province of Buenos Aires. Coca-Cola FEMSA's Alcorta plant is in compliance with environmental standards and Coca-Cola FEMSA has been certified for ISO 14001:2004 for its plants and operative units in Buenos Aires.

For all of Coca-Cola FEMSA's plant operations, it employs an environmental management system: *Sistema de Administración Ambiental* (Environmental Administration System, or EKOSYSTEM) that is contained within *Sistema Integral de Calidad* (Integral Quality System, or SICKOF).

Coca-Cola FEMSA has expended, and may be required to expend in the future, funds for compliance with and remediation under local environmental laws and regulations. Currently, we do not believe that such costs will have a material adverse effect on Coca-Cola FEMSA's results or financial condition. However, since environmental laws and regulations and their enforcement are becoming increasingly more stringent in Coca-Cola FEMSA's territories, and there is increased recognition by local authorities of the need for higher environmental standards in the countries where it operates, changes in current regulations may result in an increase in costs, which may have an adverse effect on Coca-Cola FEMSA's future results or financial condition. Coca-Cola FEMSA is not aware of any significant pending regulatory changes that would require a significant amount of additional remedial capital expenditures.

We do not believe that Coca-Cola FEMSA's business activities pose a material risk to the environment, and we believe that Coca-Cola FEMSA is in material compliance with all applicable environmental laws and regulations.

Other Regulations

In December 2009, the Venezuelan government issued a decree requiring a reduction in energy consumption by at least 20% for industrial companies whose consumption is greater than two megawatts per hour and to submit an energy-usage reduction plan. Some of Coca-Cola FEMSA's bottling operations in Venezuela outside of Caracas met this threshold and it submitted a plan, which included the purchase of generators for its plants. In January 2010, the Venezuelan government subsequently implemented power cuts and other measures for all industries in Caracas whose consumption was above 35 kilowatts per hour. In 2011, Coca-Cola FEMSA installed electrical generators in its Antimano, Barcelona, Maracaibo and Valencia bottling facilities to mitigate any such risks and filed the respective energy usage reduction plans with the authorities. In addition, since January 2010, the Venezuelan government has implemented power cuts and other measures for all industries in Caracas whose consumption is above 35 kilowatts per hour and continues to do so.

In August 2010, the Mexican government approved a decree which regulated the sale of food and beverages by elementary and middle schools. In May 2014, the decree was replaced by a new decree that establishes mandatory guidelines applicable to the entire national education system (from elementary school through college). According to the decree, the sale of specific sparkling beverages and still beverages that contain sugar or HFCS by schools is prohibited. Schools are still allowed to sell water and certain still beverages, such as juices and juice-based beverages, that comply with the guidelines established in such decree. We cannot assure you that the Mexican government will not further restrict sales of other of Coca-Cola FEMSA's products by such schools. These restrictions and any further restrictions could have an adverse impact on Coca-Cola FEMSA's results of operations.

In January 2012, the Costa Rican government approved a decree which regulates the sale of food and beverages in public schools. The decree came into effect in 2012. According to the decree, the sale of specific sparkling beverages and still beverages that contain sugar, syrup or HFCS in any type of presentation in schools is prohibited. Coca-Cola FEMSA is still allowed to sell water and certain still beverages in schools. In December 2014, the Costa Rican government announced that it will be stricter in the enforcement of this decree. Although Coca-Cola FEMSA is in compliance with this law, we cannot assure you that the Costa Rican government will not further restrict sales of other of Coca-Cola FEMSA's products in schools in the future; these restrictions and any further restrictions could have an adverse impact on Coca-Cola FEMSA's results of operations.

In May 2012, the Venezuelan government adopted significant changes to labor regulations. This amendment to Venezuela's labor regulations had a negative impact on Coca-Cola FEMSA's business and operations. The principal changes that impacted Coca-Cola FEMSA's operations are: (i) the requirement that employee terminations are now subject to governmental authorization; (ii) retroactive assessments for any modifications to Coca-Cola FEMSA's severance payment system; (iii) a reduction in the maximum daily and weekly working hours (from 44 to 40 weekly); (iv) an increase in mandatory weekly breaks, prohibiting a reduction in salaries as a result of such increase; and (v) the requirement that all third party contractors participating in the manufacturing and sales processes of Coca-Cola FEMSA's products be included in its payroll by no later than May 2015. Coca-Cola FEMSA is currently in compliance with these labor regulations and expects to include all third party contractors to its payroll by the imposed deadline.

In November 2014, the Venezuelan government amended the Foreign Investment Law. As part of the amendments made, the law now provides that at least 75% of the value of foreign investment must be comprised of assets located in Venezuela, which may include equipment, supplies or other goods or tangible assets required at the early stages of operations. By the end of the first fiscal year after commencement of operations in Venezuela, investors will be authorized to repatriate up to 80% of the profits derived from their investment. Any profits not otherwise repatriated in a fiscal year, may be accumulated and be repatriated the following fiscal year, together with profits generated during such year. In the event of liquidation, a company may repatriate up to 85% of the value of the foreign investment. Currently, the scope of this law is not entirely clear with respect to the liquidation process.

In September 2012, the Brazilian government issued Law No. 12,619 (Law of Professional Drivers), which regulates the working hours of professional drivers who distribute Coca-Cola FEMSA's products from its plants to the distribution centers and to retailers and points of sale. Pursuant to this law, employers must keep a record of working hours, including overtime hours, of professional drivers in a reliable manner, such as electronic logbooks or worksheets. Coca-Cola FEMSA is currently in compliance with this law as we follow all these requirements.

In June 2014, the Brazilian government issued Law No. 12,997 (Law of Motorcycle Drivers) which imposes a risk premium of 30% of the base salary payable to all employees who drive motorcycles in their job. This risk premium became enforceable in October 2014, when the related rules and regulations were issued by the Ministry of Labor and Employment. Coca-Cola FEMSA believes that these rules and regulations were unduly issued by such Ministry since it did not comply with all the essential requirements established in Law No. 12,997. In November 2014, Coca-Cola FEMSA, in conjunction with other bottlers of the Coca-Cola system in Brazil and through the ABIR, filed an action against the Ministry of Labor and Employment to suspend the effects of such law. ABIR's associated companies, including Coca-Cola FEMSA's Brazilian subsidiary, were issued a preliminary injunction suspending the effects of the law and exempting us from paying the risk premium. We cannot assure you that the Brazilian government will not appeal the injunction with the competent courts in Brazil in order to restore the effects of Law No. 12,997.

In June 2013, following a comprehensive amendment to the Mexican Constitution, a new antitrust authority with autonomy was created: the CFCE. As a result of these amendments, new antitrust and telecommunications specialized courts were created and commenced hearing cases in August 2013. In July 2014, a new federal antitrust law came into effect based on the amended constitutional provisions. As part of these amendments, two new relative monopolistic practices were included: reductions in margins between prices to access essential raw materials and end-user prices of such raw materials and limitation or restriction on access to essential raw materials or supplies. Furthermore, the ability to close a merger or acquisition without antitrust clearance from the CFCE was eliminated. The regular waiting period for authorization has been extended to 60 business days. We cannot assure you that these new amendments and the creation of new governmental bodies and courts will not have an adverse effect on our business or our inorganic growth plans.

In 2013, the government of Argentina imposed a withholding tax at a rate of 10% on dividends paid by Argentine companies to non-Argentine holders. Similarly, in 2013, the government of Costa Rica repealed a tax exemption on dividends paid to Mexican residents. Future dividends will be subject to withholding tax at a rate of 15%.

In January 2014, a new Anti-Corruption Law in Brazil came into effect, which regulates bribery, corruption practices and fraud in connection with agreements entered into with governmental agencies. The main purpose of this law is to impose liability on companies carrying out such practices, establishing fines that can reach up to 20% of a company's gross revenues in the previous fiscal year. Although Coca-Cola FEMSA believes it is in compliance with this law, if it was found liable for any of these practices, this law would have an adverse effect on its business.

Water Supply

In Mexico, Coca-Cola FEMSA obtains water directly from municipal utility companies and pumps water from its own wells pursuant to concessions obtained from the Mexican government on a plant-by-plant basis. Water use in Mexico is regulated primarily by the 1992 Water Law, and regulations issued thereunder, which created the National Water Commission. The National Water Commission is in charge of overseeing the national system of water use. Under the 1992 Water Law, concessions for the use of a specific volume of ground or surface water generally run from five- to fifty-year terms, depending on the supply of groundwater in each region as projected by the National Water Commission. Concessionaires may request that concession terms be extended before they expire. The Mexican government is authorized to reduce the volume of ground or surface water granted for use by a concession by whatever volume of water that is not used by the concessionaire for two consecutive years. However, because the current concessions for each of Coca-Cola FEMSA's plants in Mexico do not match each plant's projected needs for water in future years, we successfully negotiated with the Mexican government the right to transfer the unused volume under concessions from certain plants to other plants anticipating greater water usage in the future. These concessions may be terminated if, among other things, we use more water than permitted or we fail to pay required concession-related fees and do not cure such situations in a timely manner.

Although we have not undertaken independent studies to confirm the sufficiency of the existing groundwater supply, we believe that our existing concessions satisfy our current water requirements in Mexico.

In Brazil, Coca-Cola FEMSA buys water directly from municipal utility companies and we also capture water from underground sources, wells or surface sources (i.e., rivers), pursuant to concessions granted by the Brazilian government for each plant. According to the Brazilian Constitution, water is considered an asset of common use and can only be exploited for the national interest by Brazilians or companies formed under Brazilian law. Concessionaires and users have the responsibility for any damage to the environment. The exploitation and use of water is regulated by the *Código de Mineração* (Code of Mining, Decree Law No. 227/67), the *Código de Águas Minerais* (Mineral Water Code, Decree Law No. 7841/45), the National Water Resources Policy (Law No. 9433/97) and by regulations issued thereunder. The companies that exploit water are supervised by the *Departamento Nacional de Produção Mineiral—DNPM* (National Department of Mineral Production) and the National Water Agency in connection with federal health agencies, as well as state and municipal authorities. In Coca-Cola FEMSA's Jundiaí, Marília, Curitiba, Maringá, Porto Real and Belo Horizonte plants, it does not exploit spring water. In its Mogi das Cruzes, Bauru and Campo Grande plants, it has all the necessary permits for the exploitation of spring water.

In Argentina, a state water company provides water to Coca-Cola FEMSA's Alcorta plant on a limited basis; however, we believe the authorized amount meets Coca-Cola FEMSA's requirements for this plant. In Coca-Cola FEMSA's Monte Grande plant in Argentina, it pumps water from its own wells, in accordance with Law 25.688.

In Colombia, in addition to natural spring water, Coca-Cola FEMSA obtains water directly from its own wells and from utility companies. Coca-Cola FEMSA is required to have a specific concession to exploit water from natural sources. Water use in Colombia is regulated by Law No. 9 of 1979 and Decrees No. 1594 of 1984 and No. 2811 of 1974. In addition, on February 6, 2012, Colombia promulgated Decree No. 303, which requires Coca-Cola FEMSA to apply for water concessions and for authorization to discharge its water into public waterways. The National Institute of National Resources supervises companies that use water as a raw material for their business.

In Nicaragua, the use of water is regulated by the *Ley General de Aguas Nacionales* (National Water Law), and Coca-Cola FEMSA obtains water directly from its own wells. In Costa Rica, the use of water is regulated by the Ley de Aguas (Water Law). In both of these countries, Coca-Cola FEMSA owns and exploits its own water wells granted to it through governmental concessions. In Guatemala, no license or permits are required to exploit water from the private wells in Coca-Cola FEMSA's own plants. In Panama, Coca-Cola FEMSA acquires water from a state water company, and the use of water is regulated by the *Reglamento de Uso de Aguas de Panamá* (Panama Use of Water Regulation). In Venezuela, Coca-Cola FEMSA uses private wells in addition to water provided by the municipalities, and it has taken the appropriate actions, including actions to comply with water regulations, to have water supply available from these sources, regulated by the *Ley de Aquas* (Water Law).

In addition, Coca-Cola FEMSA obtains water for the production of some of its natural spring water products, such as *Manantial* in Colombia and *Crystal* in Brazil, from spring water pursuant to concessions granted.

We cannot assure you that water will be available in sufficient quantities to meet Coca-Cola FEMSA's future production needs, that it will be able to maintain its current concessions or that additional regulations relating to water use will not be adopted in the future in its territories. We believe that we are in material compliance with the terms of our existing water concessions and that we are in compliance with all relevant water regulations.

ITEM 4A. UNRESOLVED STAFF COMMENTS

None.

ITEM 5. OPERATING AND FINANCIAL REVIEW AND PROSPECTS

The following discussion should be read in conjunction with, and is entirely qualified by reference to, our audited consolidated financial statements and the notes to those financial statements. Our consolidated financial statements were prepared in accordance with IFRS as issued by the IASB.

Overview of Events, Trends and Uncertainties

Management currently considers the following events, trends and uncertainties to be important to understanding its results and financial position during the periods discussed in this section:

- Coca-Cola FEMSA has continued to grow organic volumes at a steady but moderate pace and has successfully integrated its Grupo Yoli Mexican operations, Fluminense and Spaipa Brazilian operations. However, in the short term there is some pressure from the new tax measures in Mexico implemented in January 2014 and from macroeconomic uncertainty in certain South American markets, including currency volatility. Volume growth is mainly driven by the *Coca-Cola* brand across markets, together with the solid performance of Coca-Cola FEMSA's still beverage portfolio.
- FEMSA Comercio has maintained high rates of OXXO store openings and continues to grow in terms of total revenues. FEMSA Comercio has lower operating margins than our beverage business. Given that FEMSA Comercio has lower operating margins and given its fixed cost structure, it is more sensitive to changes in sales which could negatively affect operating margins. In addition, the integration of the new small-format retail businesses could also affect margins at the FEMSA Comercio level, given that these businesses have lower margins than the OXXO business.

• Our consolidated results of operations are also significantly affected by the performance of the Heineken Group, as a result of our 20% economic interest. Our consolidated net income for 2014 included Ps. 5,244 million related to our non-controlling interest in the Heineken Group, as compared to Ps. 4,587 for 2013.

Our results and financial position are affected by the economic and market conditions in the countries where our subsidiaries conduct their operations, particularly in Mexico. Changes in these conditions are influenced by a number of factors, including those discussed in "Item 3. Key Information—Risk Factors."

Recent Developments

In February 2015, the Venezuelan government eliminated the SICAD II exchange rate system. As of December 31, 2014, the last day the SICAD II exchange rate was available, the SICAD II exchange rate was 49.99 bolivars to US\$ 1.00. We decided to use this SICAD II exchange rate to translate our results for the fourth quarter and the full year 2014 into our reporting currency, the Mexican peso. As a result, we recognized a reduction in equity of Ps. 11,836 million as of December 31, 2014 based on the valuation of our net investment in Venezuela at the SICAD II exchange rate of 49.99 bolivars per U.S. dollar. As of December 31, 2014, our foreign direct investment in Venezuela was Ps. 4,015 million, using the SICAD II exchange rate of 49.99 bolivars per US\$ 1.00.

As of February 2015, there are three exchange rates in Venezuela. The official rate of 6.30 bolivars per U.S. dollar rate, the exchange rate determined by the state-run system known as SICAD, and a new exchange rate determined by the state-run system known as SIMADI. The SICAD determines the exchange rates based on limited periodic sales of U.S. dollars through auctions. The SIMADI determines the exchange rates based on supply and demand of U.S. dollars. The SICAD and SIMADI exchange rates in effect as of April 17, 2015, were 12.00 and 196.66 bolivars per US\$ 1.00, respectively. The Venezuelan government has established that imports of certain of our raw materials into Venezuela qualify as transactions that may be settled using the official exchange rate of 6.30 bolivars per US\$ 1.00. To the extent that imports of these raw materials continue to be so qualified, we will continue to account for these transactions using the official exchange rate. However, we will continue to monitor any changes that may effect the applicable exchange rate that we use to settle imports of our raw materials into Venezuela.

In November 2014, we announced that Federico Reyes Garcia, FEMSA's Vice President of Corporate Development, would retire on April 1, 2015. Mr. Reyes Garcia will remain on the boards of directors and Finance Committees of FEMSA and Coca-Cola FEMSA. Javier Astaburuaga Sanjines, FEMSA's Chief Financial and Corporate Officer, replaced Mr. Reyes Garcia as Vice President of Corporate Development. From his new position, Mr. Astaburuaga Sanjines will be closely involved in FEMSA's strategic and M&A-related processes, and he will also continue to serve on the boards of directors of FEMSA and Coca-Cola FEMSA, as well as on the Heineken Supervisory Board. Effective January 1, 2015, Daniel Alberto Rodríguez Cofré joined FEMSA and on April 1, 2015 he replaced Mr. Astaburuaga Sanjines as Chief Financial and Corporate Officer, and he also serves on the boards of directors of FEMSA and Coca-Cola FEMSA.

Effects of Changes in Economic Conditions

Our results are affected by changes in economic conditions in Mexico, Brazil and in the other countries in which we operate. For the years ended December 31, 2014, 2013, and 2012, 68%, 63% and 62%, respectively, of our total sales were attributable to Mexico. As a result, we have significant exposure to the economic conditions of certain countries, particularly those in Central America, Colombia, Venezuela, Brazil and Argentina, although we continue to generate a substantial portion of our total sales from Mexico. Other than Venezuela, the participation of these other countries as a percentage of our total sales has not changed significantly during the last five years.

The Mexican economy is gradually recovering from a downturn as a result of the impact of the global financial crisis on many emerging economies in 2009. According to INEGI, Mexican GDP expanded by 2.1% in 2014 and by approximately 1.4% and 4.0% in 2013 and 2012, respectively. According to the Banco Nacional de México survey regarding the economic expectations of specialists, Mexican GDP is expected to increase by 3.08% in 2015, as of the latest estimate, published on March 5, 2015. The Mexican economy continues to be heavily influenced by the U.S. economy, and therefore, deterioration in economic conditions in, or delays in the recovery of, the U.S. economy may hinder any recovery in Mexico.

Our results are affected by the economic conditions in the countries where we conduct operations. Most of these economies continue to be heavily influenced by the U.S. economy, and therefore, deterioration in economic conditions in the U.S. economy may affect these economies. Deterioration or prolonged periods of weak economic conditions in the countries where we conduct operations may have, and in the past have had, a negative effect on our company and a material adverse effect on our results and financial condition. Our business may also be significantly affected by the interest rates, inflation rates and exchange rates of the currencies of the countries in which we operate. Decreases in growth rates, periods of negative growth and/or increases in inflation or interest rates may result in lower demand for our products, lower real pricing of our products or a shift to lower margin products. In addition, an increase in interest rates would increase the cost to us of variable rate funding, which would have an adverse effect on our financial position.

Beginning in the fourth quarter of 2012 and through 2014, the exchange rate between the Mexican peso and the U.S. dollar fluctuated from a low of Ps. 11.98 per U.S. dollar, to a high of Ps. 14.79 per U.S. dollar. At December 31, 2014, the exchange rate (noon buying rate) was Ps. 14.75 to US\$ 1.00. On April 17, 2015, the exchange rate was Ps. 15.3190 to US\$ 1.00. See "Item 3. Key Information—Exchange Rate Information." A depreciation of the Mexican peso or local currencies in the countries in which we operate relative to the U.S. dollar increases our cost of raw materials priced in U.S. dollars, including raw materials whose prices are set with reference to the U.S. dollar. In addition, a depreciation of the Mexican peso or local currencies in the countries in which we operate relative to the U.S. dollar will increase our U.S. dollar-denominated debt obligations, which could negatively affect our financial position and results. However, this effect could be offset by a corresponding appreciation of our U.S. dollar denominated cash position.

Operating Leverage

Companies with structural characteristics that result in margin expansion in excess of sales growth are referred to as having high "operating leverage."

The operating subsidiaries of Coca-Cola FEMSA are engaged, to varying degrees, in capital-intensive activities. The high utilization of the installed capacity of the production facilities results in better fixed cost absorption, as increased output results in higher revenues without additional fixed costs. Absent significant increases in variable costs, gross profit margins will expand when production facilities are operated at higher utilization rates. Alternatively, higher fixed costs will result in lower gross profit margins in periods of lower output.

In addition, the commercial operations of Coca-Cola FEMSA are carried out through extensive distribution networks, the principal fixed assets of which are warehouses and trucks and are designed to handle large volumes of beverages. Fixed costs represent an important proportion of the total distribution expense of Coca-Cola FEMSA. Generally, the higher the volume that passes through the distribution system, the lower the fixed distribution cost as a percentage of the corresponding revenues. As a result, operating margins improve when the distribution capacity is operated at higher utilization rates. Alternatively, periods of decreased utilization because of lower volumes will negatively affect our operating margins.

FEMSA Comercio operations result in a low margin business with relatively fixed costs. These two characteristics make FEMSA Comercio a business with an operating margin that might be affected more easily by a change in sales levels.

Critical Accounting Judgments and Estimates

In the application of our accounting policies, which are described in Note 2.3 to our audited consolidated financial statements, management is required to make judgments, estimates and assumptions about the carrying amounts of assets and liabilities that are not readily apparent from other sources. The estimates and associated assumptions are based on historical experience and other factors that are considered to be relevant. Actual results may differ from these estimates. The estimates and underlying assumptions are reviewed on an ongoing basis. Revisions to accounting estimates are recognized in the period in which the estimate is revised if the revision affects only that period or in the period of the revision and future periods if the revision affects both current and future periods.

The following are the key assumptions concerning the future and other key sources of estimation uncertainty at the end of the reporting period that have a significant risk of causing a material adjustment to the carrying amounts of assets and liabilities within the next financial year. Existing circumstances and assumptions about future developments, however, may change due to market changes or circumstances arising beyond our control. Such changes are reflected in the assumptions when they occur.

Impairment of indefinite lived intangible assets, goodwill and depreciable long-lived assets

Intangible assets with indefinite lives including goodwill are subject to annual impairment tests. Impairment exists when the carrying value of an asset or cash generating unit (CGU) exceeds its recoverable amount, which is the higher of its fair value less costs to sell and its value in use. The fair value less costs to sell calculation is based on available data from binding sales transactions in arm's length transactions of similar assets or observable market prices less incremental costs for disposing of the asset. In order to determine whether such assets are impaired, we initially calculate an estimation of the value in use of the cash-generating units to which such assets have been allocated. The value in use calculation requires management to estimate the future cash flows expected to arise from the cash-generating unit and a suitable discount rate in order to calculate present value. We review annually the carrying value of our intangible assets with indefinite lives and goodwill for impairment based on recognized valuation techniques. While we believe that our estimates are reasonable, different assumptions regarding such estimates could materially affect our evaluations. Impairment losses are recognized in current earnings in the period the related impairment is determined. The key assumptions used to determine the recoverable amount for our CGUs, including a sensitivity analysis, are further explained in Notes 3.16 and 12 to our audited consolidated financial statements.

We assess at each reporting date whether there is an indication that an asset may be impaired. If any indication exists, or when annual impairment testing for an asset is required, we estimate the asset's recoverable amount. When the carrying amount of an asset or CGU exceeds its recoverable amount, the asset is considered impaired and is written down to its recoverable amount. In assessing value in use, the estimated future cash flows are discounted to their present value using a pre-tax discount rate that reflects current market assessments of the time value of money and the risks specific to the asset. In determining fair value less costs to sell, recent market transactions are taken into account, if available. If no such transactions can be identified, an appropriate valuation model is used. These calculations are corroborated by valuation multiples, quoted share prices for publicly traded subsidiaries or other available fair value indicators.

Useful lives of property, plant and equipment and intangible assets with defined useful lives

Property, plant and equipment, including returnable bottles as they are expected to provide benefits over a period of more than one year, as well as intangible assets with defined useful lives, are depreciated/amortized over their estimated useful lives. We base our estimates on the experience of our technical personnel as well as on our experience in the industry for similar assets; see Notes 3.12, 3.14, 11 and 12 to our audited consolidated financial statements.

Post-employment and other long-term employee benefits

We regularly evaluate the reasonableness of the assumptions used in our post-employment and other long-term employee benefit computations. Information about such assumptions is described in Note 16 to our audited consolidated financial statements.

Income taxes

Deferred income tax assets and liabilities are determined based on the differences between the financial statement carrying amounts and the tax basis of assets and liabilities. We regularly review our deferred tax assets for recoverability, and record a deferred tax asset based on our judgment regarding the probability of historical taxable income continuing in the future, projected future taxable income and the expected timing of the reversals of existing temporary differences; see Note 24 to our audited consolidated financial statements.

Tax, labor and legal contingencies and provisions

We are subject to various claims and contingencies, related to tax, labor and legal proceedings as described in Note 25 to our audited consolidated financial statements. Due to their nature, such legal proceedings involve inherent uncertainties including, but not limited to, court rulings, negotiations between affected parties and governmental actions. Management periodically assesses the probability of loss for such contingencies and accrues a provision and/or discloses the relevant circumstances, as appropriate. If the potential loss of any claim or legal proceeding is considered probable and the amount can be reasonably estimated, we accrue a provision for the estimated loss. Management's judgment must be exercised to determine the likelihood of such a loss and an estimate of the amount, due to the subjective nature of the loss.

Valuation of financial instruments

We are required to measure all derivative financial instruments at fair value. The fair values of derivative financial instruments are determined considering quoted prices in recognized markets. If such instruments are not traded, fair value is determined by applying techniques based upon technical models supported by sufficient reliable and verifiable data, recognized in the financial sector. We base our forward price curves upon market price quotations. Management believes that the chosen valuation techniques and assumptions used are appropriate in determining the fair value of financial instruments; see Note 20 to our audited consolidated financial statements.

Business combinations

Acquisitions of businesses are accounted for using the acquisition method. The consideration transferred in a business combination is measured at fair value, which is calculated as the sum of the acquisition-date fair values of the assets transferred by us, liabilities assumed by us to the former owners of the acquiree and the equity interests issued by us in exchange for control of the acquiree.

At the acquisition date, the identifiable assets acquired and the liabilities assumed are recognized at their fair value, except that:

- Deferred tax assets or liabilities, and assets or liabilities related to employee benefit arrangements are recognized and measured in accordance with IAS 12, "*Income Taxes*" and IAS 19, "*Employee Benefits*", respectively;
- Liabilities or equity instruments related to share-based payment arrangements of the acquiree or to our share-based payment arrangements entered into to replace share-based payment arrangements of the acquiree are measured in accordance with IFRS 2, "Share-based Payment" at the acquisition date, see Note 3.24 to our audited consolidated financial statements; and
- Assets (or disposal groups) that are classified as held for sale in accordance with IFRS 5, "Non-current Assets Held for Sale and Discontinued
 Operations" are measured in accordance with that Standard.

Management's judgment must be exercised to determine the fair value of assets acquired and liabilities assumed.

Goodwill is measured as the excess of the sum of the consideration transferred, the amount of any non-controlling interests in the acquiree, and the fair value of our previously held equity interest in the acquiree (if any) over the net of the acquisition-date amounts of the identifiable assets acquired and the liabilities assumed. If, after reassessment, the net of the acquisition-date amounts of the identifiable assets acquired and liabilities assumed exceeds the sum of the consideration transferred, the amount of any non-controlling interests in the acquiree and the fair value of our previously held interest in the acquiree (if any), the excess is recognized immediately in profit or loss as a bargain purchase gain.

For each business combination, with respect to the non-controlling present ownership interests in the acquiree that entitle their holders to a proportionate share of net assets in liquidation, we elect whether to measure such interests at fair value or at the proportionate share of the acquiree's identifiable net assets.

Investments in associates

If we hold, directly or indirectly, 20 per cent or more of the voting power of the investee, it is presumed that we have significant influence, unless it can be clearly demonstrated that this is not the case. If we hold, directly or indirectly, less than 20 per cent of the voting power of the investee, it is presumed that we do not have significant influence, unless such influence can be clearly demonstrated. Decisions regarding the propriety of utilizing the equity method of accounting for a less than 20 per cent-owned corporate investee require a careful evaluation of voting rights and their impact on our ability to exercise significant influence. Management considers the existence of the following circumstances which may indicate that we are in a position to exercise significant influence over a less than 20 per cent-owned corporate investee:

- Representation on the board of directors or equivalent governing body of the investee;
- Participation in policy-making processes, including participation in decisions about dividends or other distributions;
- Material transactions between us and the investee;
- · Interchange of managerial personnel; or
- Provision of essential technical information.

Management also considers the existence and effect of potential voting rights that are currently exercisable or currently convertible when assessing whether we have significant influence.

In addition, we evaluate certain indicators that provide evidence of significant influence, such as:

- Whether the extent of our ownership is significant relative to other shareholders (i.e. a lack of concentration of other shareholders);
- · Whether our significant shareholders, fellow subsidiaries or officers hold additional investment in the investee; and
- · Whether we are part of significant investee committees, such as the executive committee or the finance committee.

Joint arrangements

An arrangement can be a joint arrangement even though not all of its parties have joint control of the arrangement. When we are a party to an arrangement we assess whether the contractual arrangement gives all the parties or a group of the parties, control of the arrangement collectively; joint control exists only when decisions about the relevant activities require the unanimous consent of the parties that control the arrangement collectively. Management needs to apply judgment when assessing whether all the parties, or a group of the parties, have joint control of an arrangement. When assessing joint control, management considers the following facts and circumstances:

- Whether all the parties, or a group of the parties, control the arrangement, considering the definition of joint control, as described in note 3.11.2 to our audited consolidated financial statements; and
- · Whether decisions about the relevant activities require the unanimous consent of all the parties, or of a group of the parties.

As mentioned elsewhere in this report and in Note 10 to our audited consolidated financial statements, on January 25, 2013, Coca-Cola FEMSA closed the acquisition of 51% of CCFPI. Coca-Cola FEMSA jointly controls CCFPI with The Coca-Cola Company. This is based on the following factors: (i) during the initial four-year period, some relevant activities require joint approval between Coca-Cola FEMSA and The Coca-Cola Company; and (ii) potential voting rights to acquire the remaining 49% of CCFPI are not likely to be exercised in the foreseeable future due to the fact that the call option was "out of the money" as of December 31, 2014 and 2013. See "Item 4. Information on the Company—Corporate Background."

Venezuela exchange rates

As is further explained in Note 3.3 to our audited consolidated financial statements, the exchange rate used to account for foreign currency denominated monetary items arising in Venezuela, and also the exchange rate used to translate the financial statements of our Venezuelan subsidiary for group reporting purposes are both key sources of estimation uncertainty in preparing our consolidated financial statements.

Future Impact of Recently Issued Accounting Standards not yet in Effect

We have not applied the following new and revised IFRS and IAS that have been issued but were not yet effective as of December 31, 2014:

- *IFRS* 9, "Financial Instruments": On July 2014, the IASB issued the final version of IFRS 9 which reflects all phases of the financial instruments project and replaces IAS 39, "Financial Instruments: Recognition and Measurement," and all previous versions of IFRS 9. The standard introduces new requirements for classification and measurement, impairment and hedge accounting. IFRS 9 is effective for annual periods beginning on or after January 1, 2018, with early application permitted. The transition to IFRS 9 differs in its requirements and is partly retrospective and partly prospective. Early application of previous versions of IFRS 9 (2009, 2010 and 2013) is permitted if the date of initial application is before February 1, 2015. We have not early adopted this IFRS and we have yet to complete our evaluation of whether it will have a material impact on our consolidated financial statements.
- IFRS 15, "Revenue from Contracts with Customers was issued in May 2014 and applies to annual reporting periods beginning on or after January 1, 2017, although earlier application is permitted. Revenue is recognized as control is passed, either over time or at a point in time. The standard outlines a single comprehensive model for entities to use in accounting for revenue arising from contracts with customers and supersedes most current revenue recognition guidance, including industry—specific guidance. In applying the revenue model to contracts within its scope, an entity will: 1) Identify the contract(s) with a customer; 2) Identify the performance obligations in the contract; 3) Determine the transaction price; 4) Allocate the transaction price to the performance obligations in the contract; 5) Recognize revenue when (or as) the entity satisfies a performance obligation. Also, an entity needs to disclose sufficient information to enable users of financial statements to understand the nature, amount, timing and uncertainty of revenue and cash flows arising from contracts with customers. We have yet to complete our evaluation of whether these changes will have a significant impact on our consolidated financial statements.
- Amendments to IAS 16 and IAS 38, "Clarification of Acceptable Methods of Depreciation and Amortizacion": The amendments clarify the principle in IAS 16 and IAS 38 that revenue reflects a pattern of economic benefits that are generated from operating a business (of which the asset is part) rather than the economic benefits that are consumed through use of the asset. As a result, a revenue-based method cannot be used to depreciate property, plant and equipment and may only be used in very limited circumstances to amortise intangible assets. The amendments are effective prospectively for annual periods beginning on or after January 1, 2016, with early adoption permitted. These amendments are not expected to have any impact on us given that we have not used a revenue-based method to depreciate our non-current assets.
- Amendments to IFRS 11, "Joint Arrangements; Accounting for acquisitions of interests": The amendments require that a joint operator accounting for the acquisition of an interest in a joint operation, in which the activity of the joint operation constitutes a business, must apply the relevant IFRS 3 principles for business combinations accounting. The amendments also clarify that a previously held interest in a joint operation is not remeasured on the acquisition of an additional interest in the same joint operation while joint control is retained. The amendments apply to both the acquisition of the initial interest in a joint operation and the acquisition of any additional interests in the same joint operation and are prospectively effective for annual periods beginning on or after January 1, 2016, with early adoption permitted. We anticipate that there will be no impact on the financial statements from the adoption of these amendments because we do not have any investments in a joint operation.

Operating Results

The following table sets forth our consolidated income statement under IFRS for the years ended December 31, 2014, 2013, and 2012:

		Y	ear Ended December 31	1,
	2014 ⁽¹⁾	2014	2013	2012
			ollars and Mexican peso	
Net sales	\$17,816	Ps. 262,779	Ps. 256,804	Ps. 236,922
Other operating revenues	45	670	1,293	1,387
Total revenues	17,861	263,449	258,097	238,309
Cost of goods sold	10,392	153,278	148,443	137,009
Gross profit	7,469	110,171	109,654	101,300
Administrative expenses	694	10,244	9,963	9,552
Selling expenses	4,679	69,016	69,574	62,086
Other income	74	1,098	651	1,745
Other expenses	(86)	(1,277)	(1,439)	(1,973)
Interest expense	(454)	(6,701)	(4,331)	(2,506)
Interest income	58	862	1,225	783
Foreign exchange (loss), net	(61)	(903)	(724)	(176)
Monetary position (loss), net	(22)	(319)	(427)	(13)
Market value gain on financial instruments	5	73	8	8
Income before income taxes and share of the profit of associates and joint ventures				
accounted for using the equity method	1,610	23,744	25,080	27,530
Income taxes	424	6,253	7,756	7,949
Share of the profit of associates and joint ventures accounted for using the equity method,				
net of taxes	348	5,139	4,831	8,470
Consolidated net income	\$ 1,534	Ps. 22,630	Ps. 22,155	Ps. 28,051
Controlling interest net income	1,132	16,701	15,922	20,707
Non-controlling interest net income	402	5,929	6,233	7,344
Consolidated net income	\$ 1,534	Ps. 22,630	Ps. 22,155	Ps. 28,051

⁽¹⁾ Translation to U.S. dollar amounts at an exchange rate of Ps. 14.7500 to US\$ 1.00, provided solely for the convenience of the reader.

The following table sets forth certain operating results by reportable segment under IFRS for each of our segments for the years ended December 31, 2014, 2013 and 2012.

	Year Ended December 31,				
	2014	Percent 2013	tage Growth (Decrease 2012	e) 2014 vs. 2013	2013 vs. 2012
Net sales				2011 101 2015	2010 (012012
Coca-Cola FEMSA	Ps. 146,948	Ps. 155,175	Ps. 146,907	(5.3%)	5.6%
FEMSA Comercio	109,624	97,572	86,433	12.4%	12.9%
Total revenues					
Coca-Cola FEMSA	147,298	156,011	147,739	(5.6%)	5.6%
FEMSA Comercio	109,624	97,572	86,433	12.4%	12.9%
Cost of goods sold					
Coca-Cola FEMSA	78,916	83,076	79,109	(5.0%)	5.0%
FEMSA Comercio	70,238	62,986	56,183	11.5%	12.1%
Gross profit					
Coca-Cola FEMSA	68,382	72,935	68,630	(6.2%)	6.3%
FEMSA Comercio	39,386	34,586	30,250	13.9%	14.3%
Administrative expenses					
Coca-Cola FEMSA	6,385	6,487	6,217	(1.6%)	4.3%
FEMSA Comercio	2,042	1,883	1,666	8.4%	13.0%
Selling expenses					
Coca-Cola FEMSA	40,464	44,828	40,223	(9.7%)	11.4%
FEMSA Comercio	28,492	24,707	21,686	15.3%	13.9%
Depreciation					
Coca-Cola FEMSA	6,072	6,371	5,078	(4.7%)	25.5%
FEMSA Comercio	2,779	2,328	1,940	19.4%	20.0%
Gross margin ⁽¹⁾⁽²⁾					
Coca-Cola FEMSA	46.4%	46.7%	46.5%	(0.3p.p.)	0.2p.p.
FEMSA Comercio	35.9%	35.4%	35.0%	0.5p.p.	0.4p.p.
Share of the profit of associates and joint ventures accounted for using					
the equity method, net of taxes					
Coca-Cola FEMSA	(125)	289	180	$(143.3\%)^{(4)}$	60.6%
FEMSA Comercio	37	11	(23)	236.4%	147.8%
CB Equity ⁽³⁾	5,244	4,587	8,311	14.3%	(44.8%)

⁽¹⁾ Gross margin is calculated with reference to total revenues.

$Results\ from\ our\ Operations\ for\ the\ Year\ Ended\ December\ 31,\ 2014\ Compared\ to\ the\ Year\ Ended\ December\ 31,\ 2013\ Compared\ The\ Year\ Ended\ The\ Y$

FEMSA Consolidated

FEMSA's consolidated total revenues increased 2.1% to Ps. 263,449 million in 2014 compared to Ps. 258,097 million in 2013. Coca-Cola FEMSA's total revenues decreased 5.6% to Ps. 147,298 million, driven by the negative translation effect resulting from using the SICAD II exchange rate to translate the Venezuelan operation. FEMSA Comercio's revenues increased 12.4% to Ps. 109,624 million, mainly driven by the opening of 1,132 net new stores combined with an average increase of 2.7% in same-store sales.

⁽²⁾ As used herein, p.p. refers to a percentage point increase (or decrease) contrasted with a straight percentage increase (or decrease).

⁽³⁾ CB Equity holds Heineken N.V. and Heineken Holding N.V. shares.

⁽⁴⁾ Reflects the percentage decrease between the gain of ps. 289 million recorded in 2013 and the loss of ps. 125 million recorded in 2014.

Consolidated gross profit increased 0.5% to Ps. 110,171 million in 2014 compared to Ps. 109,654 million in 2013. Gross margin decreased 70 basis points to 41.8% of consolidated total revenues compared to 2013, reflecting margin contraction at Coca-Cola FEMSA.

Consolidated administrative expenses increased 2.8% to Ps. 10,244 million in 2014 compared to Ps. 9,963 million in 2013. As a percentage of total revenues, consolidated administrative expenses remained stable at 3.9% in 2014.

Consolidated selling expenses decreased 0.8% to Ps. 69,016 million in 2014 as compared to Ps. 69,574 million in 2013. As a percentage of total revenues, selling expenses decreased 80 percentage points, from 26.9% in 2013 to 26.1% in 2014.

Some of our subsidiaries pay management fees to us in consideration for corporate services we provide to them. These fees are recorded as administrative expenses in the respective business segments. Our subsidiaries' payments of management fees are eliminated in consolidation and, therefore, have no effect on our consolidated operating expenses.

Other income mainly includes gains on sales of shares and long-lived assets and the write-off of certain contingencies. During 2014, other income increased to Ps. 1,098 million from Ps. 651 million in 2013, primarily driven by the write-off of certain contingencies.

Other expenses mainly include disposal and impairment of long-lived assets, contingencies, as well as their subsequent interest and penalties, severance payments derived from restructuring programs and donations. During 2014, other expenses decreased to Ps. 1,277 million from Ps. 1,439 million in 2013.

Net financing expenses increased to Ps. 6,988 million from Ps. 4,249 million in 2013, driven by an interest expense of Ps. 6,701 million in 2014 compared to Ps. 4,331 million in 2013 resulting from higher financing expenses related to bonds issued in 2014 by FEMSA and Coca-Cola FEMSA.

Our accounting provision for income taxes in 2014 was Ps. 6,253 million, as compared to Ps. 7,756 million in 2013, resulting in an effective tax rate of 26.3% in 2014, as compared to 30.9% in 2013, mainly driven by a lower effective tax rate registered during 2014 in Coca-Cola FEMSA.

Share of the profit of associates and joint ventures accounted for using the equity method, net of taxes, increased 6.4% to Ps. 5,139 million in 2014 compared with Ps. 4,831 million in 2013, mainly driven by an increase in FEMSA's participation in Heineken results.

Consolidated net income was Ps. 22,630 million in 2014 compared to Ps. 22,155 million in 2013, resulting from a lower tax rate combined with an increase in FEMSA's 20% participation in Heineken's results, which more than compensated for higher financing expenses related to bonds issued in 2014 by Coca-Cola FEMSA and FEMSA. Controlling interest amounted to Ps. 16,701 million in 2014 compared to Ps. 15,922 million in 2013. Controlling interest in 2014 per FEMSA Unit was Ps. 4.67 (US\$ 3.16 per ADS).

Coca-Cola FEMSA

Coca-Cola FEMSA's reported consolidated total revenues decreased 5.6% to Ps. 147,298 million in 2014 driven by the negative translation effect resulting from using the SICAD II exchange rate to translate the results of its Venezuelan operation. Excluding the recently integrated territories of Companhia Fluminense and Spaipa in Brazil and the integration of Grupo Yoli in Mexico, total revenues were Ps. 134,088. On a currency neutral basis and excluding the non-comparable effect of Fluminense and Spaipa in Brazil, and Grupo Yoli in Mexico, total revenues grew 24.7%, driven by average price per unit case growth in most of our territories and volume growth in Brazil, Colombia, Venezuela and Central America.

Total sales volume increased 6.6% to 3,417.3 million unit cases in 2014, as compared to 2013. Excluding the integration of Grupo Yoli in Mexico and Fluminense and Spaipa in Brazil, volumes declined 0.7% to 3,182.8 million unit cases, mainly due to the volume contraction originated by the price increases implemented due to the excise tax in Mexico.

On the same basis, the bottled water portfolio grew 5.0%, driven by Crystal in Brazil, Aquarius and Bonaqua in Argentina, Nevada in Venezuela and Manantial in Colombia. The still beverage category grew 1.9%, mainly driven by the performance of the Jugos del Valle line of business in Colombia, Venezuela and Brazil, and Powerade across most of Coca-Cola FEMSA's territories. These increases partially compensated the performance of Coca-Cola FEMSA's sparkling beverage category which declined 0.9% driven by the volume contraction in Mexico and a 3.5% volume decline in its bulk water business.

Consolidated average price per unit case decreased 13.2% reaching Ps. 40.92 in 2014, as compared to Ps. 47.15 in 2013. This decline was driven by the previously mentioned negative translation effect in Venezuela. In local currency, average price per unit case increased in all of Coca-Cola FEMSA's territories, with the exception of Colombia.

Gross profit decreased 6.2% to Ps. 68,382 million in 2014. This decline was driven by the previously mentioned negative translation effect in Venezuela. In local currency, lower sweetener and PET prices in most of Coca-Cola FEMSA's operations were offset by the depreciation of the average exchange rate of the Argentine peso, the Brazilian reais, the Colombian peso and the Mexican peso as applied to Coca-Cola FEMSA's U.S. dollar-denominated raw material costs. Reported gross margin reached 46.4% in 2014.

For Coca-Cola FEMSA the component of cost of goods sold include raw materials (principally concentrate, sweeteners and packaging materials), depreciation costs attributable to Coca-Cola FEMSA's production facilities, wages and other employment costs associated with labor force employed at its production facilities and certain overhead costs. Concentrate prices are determined as a percentage of the retail price of Coca-Cola FEMSA's products in the local currency, net of applicable taxes. Packaging materials, mainly PET and aluminum, and High Fructose Corn Syrup ("HFCS"), used as a sweetener in some countries, are denominated in U.S. dollars.

Administrative and selling expenses as a percentage of total revenues decreased 110 basis points to 31.8% in 2014 as compared to 2013. Administrative and selling expenses in absolute terms decreased 8.7% mainly as a result of the lower contribution of Venezuela, which was driven by the previously mentioned negative translation effect. In local currency, operating expenses decreased as a percentage of revenues in most of Coca-Cola FEMSA's operations, despite of continued marketing investments across its territories to support Coca-Cola FEMSA's marketplace execution and bolster its returnable presentation base, higher labor costs in Venezuela and Argentina, and higher freight cost in Brazil and Venezuela.

As used by Coca-Cola FEMSA, the term "comprehensive financing result" refers to the combined financial effects of net interest expenses, net financial foreign exchange gains or losses, and net gains or losses on monetary position from the hyperinflationary countries in which Coca-Cola FEMSA operates. Net financial foreign exchange gains or losses represent the impact of changes in foreign-exchange rates on financial assets or liabilities denominated in currencies other than local currencies and gains or losses resulting from derivative financial instruments. A financial foreign exchange loss arises if a liability is denominated in a foreign currency that appreciates relative to the local currency between the date the liability is incurred or the beginning of the period, whichever comes first, and the date it is repaid or the end of the period, whichever comes first, as the appreciation of the foreign currency results in an increase in the amount of local currency, which must be exchanged to repay the specified amount of the foreign currency liability.

Comprehensive financing result in 2014 recorded an expense of Ps. 6,422 million as compared to an expense of Ps. 3,773 million in 2013. This increase was mainly driven by (i) a higher interest expenses due to a larger debt position and (ii) a foreign exchange loss mainly as a result of the depreciation of the end-of-period exchange rate of the Mexican peso during the year, as applied to a higher US dollar-denominated net debt position.

During 2014, income tax, as a percentage of income before taxes, was 25.8% as compared to 33.3% in 2013. The lower effective tax rate registered during 2014 is mainly related to (i) a smaller contribution from our Venezuelan subsidiary (resulting from the use of the SICAD II rate for translation purposes) which carries a higher effective tax rate, (ii) the inflationary tax effects in Venezuela, and (iii) a one-time benefit resulting from the settlement of certain contingent tax liabilities under the tax amnesty program offered by the Brazilian tax authorities, which was registered during the third quarter of 2014.

Coca-Cola FEMSA's consolidated net controlling interest income reached Ps. 10,542 million in 2014 as compared to Ps. 11,543 million in 2013. Earnings per share ("EPS") in the full year of 2014 were 5.09 (Ps. 50.86 per ADS) computed on the basis of 2,072.9 million shares outstanding (each ADS represents 10 local shares).

FEMSA Comercio

FEMSA Comercio total revenues increased 12.4% to Ps. 109,624 million in 2014 compared to Ps. 97,572 million in 2013, primarily as a result of the opening of 1,132 net new stores during 2014, together with an average increase in same-store sales of 2.7%. As of December 31, 2014, there were a total of 12,853 stores. FEMSA Comercio same-store sales increased an average of 2.7% compared to 2013, driven by a 2.7% increase in average customer ticket while store traffic remained stable.

Cost of goods sold increased 11.5% to Ps. 70,238 million in 2014, below total revenue growth, compared with Ps. 62,986 million in 2013. Gross margin expanded 50 percentage points to reach 35.9% of total revenues. This increase reflects a more effective collaboration and execution with our key supplier partners, including higher and more efficient joint use of promotion-related resources, as well as objective-based incentives.

Administrative expenses increased 8.4% to Ps. 2,042 million in 2014, compared with Ps. 1,883 million in 2013; however, as a percentage of sales, they remained stable at 1.9%. Selling expenses increased 15.3% to Ps. 28,492 million in 2014 compared with Ps. 24,707 million in 2013. The increase in operating expenses was driven by (i) the strong growth in new stores, (ii) expenses related to the incorporation of the drugstore and quick-service restaurant operations and (iii) the strengthening of FEMSA Comercio's business and organizational structure in preparation for the growth of new operations, particularly drugstores.

Results from our Operations for the Year Ended December 31, 2013 Compared to the Year Ended December 31, 2012

FEMSA Consolidated

FEMSA's consolidated total revenues increased 8.3% to Ps. 258,097 million in 2013 compared to Ps. 238,309 million in 2012. Both beverages and retail operations contributed positively to this revenue growth. Coca-Cola FEMSA's total revenues increased 5.6% to Ps. 156,011 million, driven by the integration of the beverage divisions of Grupo Fomento Queretano and Grupo Yoli in Mexico and Companhia Fluminense and Spaipa in Brazil. FEMSA Comercio's revenues increased 12.9% to Ps. 97,572 million, mainly driven by the opening of 1,120 net new stores combined with an average increase of 2.4% in same-store sales.

Consolidated gross profit increased 8.2% to Ps. 109,654 million in 2013 compared to Ps. 101,300 million in 2012. Gross margin remained stable compared to 2012 at 42.5% of consolidated total revenues.

Consolidated administrative expenses increased 4.3% to Ps. 9,963 million in 2013 compared to Ps. 9,552 million in 2012. As a percentage of total revenues, consolidated administrative expenses decreased from 4.0% in 2012 to 3.9% in 2013.

Consolidated selling expenses increased 12.1% to Ps. 69,574 million in 2013 as compared to Ps. 62,086 million in 2012. This increase was attributable to greater selling expenses at Coca-Cola FEMSA and FEMSA Comercio. As a percentage of total revenues, selling expenses increased 90 basis points, from 26.0% in 2012 to 26.9% in 2013.

Some of our subsidiaries pay management fees to us in consideration for corporate services we provide to them. These fees are recorded as administrative expenses in the respective business segments. Our subsidiaries' payments of management fees are eliminated in consolidation and, therefore, have no effect on our consolidated operating expenses.

Other income mainly includes gains on sales of shares and long-lived assets and the write-off of certain contingencies. During 2013, other income decreased to Ps. 651 million from Ps. 1,745 million in 2012, due to a tough comparison primarily driven by the net effect of the sale of Quimiproductos in the fourth quarter of 2012.

Other expenses mainly include disposal and impairment of long-lived assets, contingencies, as well as their subsequent interest and penalties, severance payments derived from restructuring programs and donations. During 2013, other expenses decreased to Ps. 1,439 million from Ps. 1,973 million in 2012.

Net financing expenses increased to Ps. 4,249 million from Ps. 1,904 million in 2012, driven by an interest expense of Ps. 4,331 million in 2013 compared to Ps. 2,506 million in 2012 resulting from higher financing expenses related to bonds issued by FEMSA and Coca-Cola FEMSA.

Our accounting provision for income taxes in 2013 was Ps. 7,756 million, as compared to Ps. 7,949 million in 2012, resulting in an effective tax rate of 30.9% in 2013, as compared to 28.9% in 2012.

Share of the profit of associates and joint ventures accounted for using the equity method, net of taxes, decreased 42.9% to Ps. 4,831 million in 2013 compared with Ps. 8,470 million in 2012, mainly driven by a tough comparable base caused by a non-cash exceptional gain related to the revaluation of certain equity interests held by Heineken in Asia in the fourth quarter of 2012.

Consolidated net income was Ps. 22,155 million in 2013 compared to Ps. 28,051 million in 2012, resulting from a tough comparable base caused by a non-cash exceptional gain related to the revaluation of certain equity interests held by Heineken in Asia in the fourth quarter of 2012, as well as by higher financing expenses, which were modestly offset by the growth in income from operations. Controlling interest net income amounted to Ps. 15,922 million in 2013 compared to Ps. 20,707 million in 2012, which difference was also due principally to a tough comparable base caused by a non-cash exceptional gain related to the revaluation of certain equity interests held by Heineken in Asia in the fourth quarter of 2012. Controlling interest net income per FEMSA Unit in 2013 was Ps. 4.45 (US\$ 3.40 per ADS).

Coca-Cola FEMSA

Coca-Cola FEMSA consolidated total revenues increased 5.6% to Ps. 156,011 million in 2013, as compared to 2012. Revenue growth of 6.9% in Coca-Cola FEMSA's Mexico and Central America division (including Venezuela), including the integration of Grupo Fomento Queretano and Grupo Yoli in its Mexican operations, coupled with a 4.6% growth in its South America division, including the integration of Spaipa and Companhia Fluminense in Brazil, compensated for the negative translation effect generated by the devaluation of the currencies in Coca-Cola FEMSA's South America division. Excluding the recently integrated territories in Mexico and Brazil, total revenues reached Ps. 149,210 million, an increase of 1.0% with respect to 2012. On a currency neutral basis and excluding the non-comparable effect of Grupo Fomento Queretano, Grupo Yoli, Spaipa and Companhia Fluminense, total revenues increased 16.3% in 2013 as compared to 2012.

Total sales volume increased 5.2% to 3,204.6 million unit cases in 2013, as compared to 2012. Excluding the integration of Grupo Fomento Queretano and Grupo Yoli in Coca-Cola FEMSA's Mexican operations and Spaipa and Companhia Fluminense in its Brazilian operations, volumes remained flat at 3,055.2 million unit cases in 2013. On the same basis, the still beverage category grew 8.5%, mainly driven by the performance of the Jugos del Valle line of business, *Powerade* and *FUZE tea* across Coca-Cola FEMSA's territories. In addition and excluding the newly integrated territories, Coca-Cola FEMSA's bottled water portfolio grew 5.3%, driven by the performance of *Ciel*, *Bonaqua*, and *Brisa* brands. These increases compensated for flat volumes in Coca-Cola FEMSA's sparkling beverage category and a 2.2% decrease in its bulk water business.

Consolidated average price per unit case decreased 0.3%, reaching Ps. 47.15 in 2013, as compared to Ps. 47.27 in 2012, mainly due to the negative translation effect resulting from the depreciation of the currencies of our South America division, including Venezuela. In local currency, average price per unit case increased in most of Coca-Cola FEMSA's territories mainly driven by price increases implemented during the year.

Gross profit increased 6.3% to Ps. 72,935 million in 2013, as compared to 2012. Cost of goods sold increased 5.0%, mainly as a result of lower sugar prices in most of Coca-Cola FEMSA's territories in combination with the appreciation of the average exchange rate of the Mexican peso, which compensated for the depreciation of the average exchange rate of the Venezuelan bolivar, the Argentine peso, the Brazilian reais and the Colombian peso as applied to Coca-Cola FEMSA's U.S. dollar-denominated raw material costs. Gross margin reached 46.7%, an increase of 20 basis points as compared to 2012.

For Coca-Cola FEMSA, the components of cost of goods sold include raw materials (principally concentrate, sweeteners and packaging materials), depreciation costs attributable to Coca-Cola FEMSA's production facilities, wages and other employment costs associated with the labor force employed at its production facilities and certain overhead costs. Concentrate prices are determined as a percentage of the retail price of Coca-Cola FEMSA's products in local currency net of applicable taxes. Packaging materials, mainly PET and aluminum, and HFCS, used as a sweetener in some countries, are denominated in U.S. dollars.

Administrative and selling expenses as a percentage of total revenues increased 150 basis points to 32.9% in 2013 as compared to 2012. Administrative and selling expenses in absolute terms increased 10.5%, mainly as a result of the integration of Grupo Fomento Queretano and Grupo Yoli in Coca-Cola FEMSA's Mexican operations and Spaipa and Companhia Fluminense in its Brazilian operations. In addition, administrative and selling expenses grew as a consequence of higher labor and freight costs in Coca-Cola FEMSA's South America division and continued marketing investments to support Coca-Cola FEMSA's marketplace execution and bolster its returnable packaging base across its territories.

As used by Coca-Cola FEMSA, the term "comprehensive financing result" refers to the combined financial effects of net interest expense, net financial foreign exchange gains or losses, and net gains or losses on monetary position from its Venezuelan operations, as the only hyperinflationary country in which Coca-Cola FEMSA operates. Net financial foreign exchange gains or losses represent the impact of changes in foreign-exchange rates on financial assets or liabilities denominated in currencies other than local currencies and gains or losses resulting from derivative financial instruments. A financial foreign exchange loss arises if a liability is denominated in a foreign currency that appreciates relative to the local currency between the date the liability is incurred or the beginning of the period, whichever comes first, and the date it is repaid or the end of the period, whichever comes first, as the appreciation of the foreign currency results in an increase in the amount of local currency, which must be exchanged to repay the specified amount of the foreign currency liability.

Comprehensive financing result for Coca-Cola FEMSA in 2013 recorded an expense of Ps. 3,773 million as compared to an expense of Ps. 1,246 million in 2012. This increase was mainly driven by higher interest expense due to a larger debt position and a foreign exchange loss mainly as a result of the depreciation of the end-of-period exchange rate of the Mexican peso during the year as applied to a higher U.S. dollar-denominated net debt position.

Income taxes decreased to Ps. 5,731 million in 2013, from Ps. 6,274 million in 2012. In 2013, taxes as a percentage of income before taxes and share of profit of associates and joint ventures accounted for using the equity method were 33.3%, as compared to 31.4% in 2012. The difference was mainly driven by lower effective tax rates imposed in 2012 resulting from a tax benefit related to interest on capital derived from a dividend declared by Coca-Cola FEMSA's Brazilian subsidiary.

On January 25, 2013, as part of Coca-Cola FEMSA's efforts to expand its geographic reach, it acquired a 51% non-controlling majority stake in CCFPI. Coca-Cola FEMSA currently recognizes the results of CCFPI using the equity method and reflects such results in its Mexico and Central America division. In 2013, Coca-Cola FEMSA recognized equity income of Ps. 108 million regarding its economic interest in CCFPI. Coca-Cola FEMSA reports its equity method investment in CCFPI as a separate reporting segment. For further information see Note 26 to our audited consolidated financial statements.

Coca-Cola FEMSA's consolidated net controlling interest income decreased 13.4% to Ps. 11,543 million in 2013 as compared to 2012. Earnings per share in 2013 were Ps. 5.61 (Ps. 56.14 per Coca-Cola FEMSA ADS) computed on the basis of 2,056.0 million shares outstanding (each Coca-Cola FEMSA ADS represents 10 Coca-Cola FEMSA Series L shares) as of December 31, 2013.

FEMSA Comercio

FEMSA Comercio total revenues increased 12.9% to Ps. 97,572 million in 2013 compared to Ps. 86,433 million in 2012, primarily as a result of the opening of 1,120 net new stores during 2013, together with an average increase in same-store sales of 2.4%. As of December 31, 2013, there were a total of 11,721 stores in Mexico. FEMSA Comercio same-store sales increased an average of 2.4% compared to 2012, driven by a 2.8% increase in average customer ticket that more than offset a 0.5% decrease in store traffic.

Cost of goods sold increased 12.1% to Ps. 62,986 million in 2013, below total revenue growth, compared with Ps. 56,183 million in 2012. As a result, gross profit reached Ps. 34,586 million in 2013, which represented a 14.3% increase from 2012. Gross margin expanded 40 basis points to reach 35.4% of total revenues. This increase reflects (i) a positive mix shift due to the growth of higher margin categories, and (ii) a more effective collaboration and execution with our key supplier partners, including higher and more efficient joint use of promotion-related marketing resources, as well as objective-based incentives.

Administrative expenses increased 13.0% to Ps. 1,883 million in 2013, compared with Ps. 1,666 million in 2012; however, as a percentage of sales, they remained stable at 1.9%. Selling expenses increased 13.9% to Ps. 24,707 million in 2013 compared with Ps. 21,686 million in 2012, largely driven by the growing number of stores and distribution centers and specialized routes as well as incremental expenses related to new initiatives.

Liquidity and Capital Resources

Liquidity

Each of our sub-holding companies generally finances its operational and capital requirements on an independent basis. As of December 31, 2014, 81% of our outstanding consolidated total indebtedness was at the level of our sub-holding companies. This structure is attributable, in part, to the inclusion of third parties in the capital structure of Coca-Cola FEMSA. Anticipating liquidity needs for general corporate purposes, in May 2013 we issued US\$ 300 million in aggregate principal amount of 2.875% Senior Notes due 2023 and US\$ 700 million in aggregate principal amount of 4.375% Senior Notes due 2043. In addition, in November 2013 and January 2014, Coca-Cola FEMSA issued US\$ 1,000 million in aggregate principal amount of 2.375% Senior Notes due 2018, US\$ 900 million in aggregate principal amount of 3.875% Senior Notes due 2023 and US\$ 600 million in aggregate principal amount of 5.250% Senior Notes due 2043. We may decide to incur additional indebtedness at our holding company in the future to finance the operations and capital requirements of our subsidiaries or significant acquisitions, investments or capital expenditures. As a holding company, we depend on dividends and other distributions from our subsidiaries to service our indebtedness and to finance our operations and capital requirements.

We continuously evaluate opportunities to pursue acquisitions or engage in joint ventures or other transactions. We would expect to finance any significant future transactions with a combination of cash from operations, long-term indebtedness and capital stock.

Our principal source of liquidity has generally been cash generated from our operations. We have traditionally been able to rely on cash generated from operations because a significant majority of the sales of Coca-Cola FEMSA and FEMSA Comercio are on a cash or short-term credit basis, and OXXO stores are able to finance a significant portion of their initial and ongoing inventories with supplier credit. Our principal use of cash has generally been for capital expenditure programs, debt repayment and dividend payments. In our opinion, our working capital is sufficient for our present requirements.

Our sub-holding companies generally incur short-term indebtedness in the event that they are temporarily unable to finance operations or meet capital requirements with cash from operations. A significant decline in the business of any of our sub-holding companies may affect the sub-holding company's ability to fund its capital requirements. A significant and prolonged deterioration in the economies in which we operate or in our businesses may affect our ability to obtain short-term and long-term credit or to refinance existing indebtedness on terms satisfactory to us.

The following is a summary of the principal sources and uses of cash for the years ended December 31, 2014, 2013 and 2012, from our consolidated statement of cash flows:

Principal Sources and Uses of Cash Years ended December 31, 2014, 2013 and 2012 (in millions of Mexican pesos)

	2014	2013	2012
Net cash flows provided by operating activities	Ps. 37,364	Ps. 28,758	Ps. 30,785
Net cash flows (used in) investing activities	(15,608)	(55,231)	(14,643)
Net cash flows (used in) provided by financing activities	(9,288)	20,584	(3,418)
Dividends paid	(3,152)	(16,493)	(9,186)

Principal Sources and Uses of Cash for the Year ended December 31, 2014 Compared to the Year Ended December 31, 2013

Our net cash generated by operating activities was Ps. 37,364 million for the year ended December 31, 2014 compared to Ps. 28,758 million generated by operating activities for the year ended December 31, 2013, an increase of Ps. 8,606 million. This increase was mainly the result of increased financing from suppliers in the amount of Ps. 6,393 million, which was partially offset by increased other long-term liabilities of Ps. 2,199 million due to contingencies payments. Also, there was a decrease of income taxes paid of Ps. 3,039 million due to the decline of taxable income over the prior year, a decrease of Ps. 419 in inventories, and finally, there was an increase in accounts receivable of Ps. 3,014 which was offset by other current financial assets in the amount of Ps. 3,244 million. The increase was also partially driven by an increase of Ps. 604 million in our cash flow from operating activities before changes in operating accounts due to our increased sales on a cash basis.

Our net cash used in investing activities was Ps. 15,608 million for the year ended December 31, 2014 compared to Ps. 55,231 million used in investing activities for the year ended December 31, 2013, a decrease of Ps. 39,623 million. This was primarily the result of a decrease in acquisition-related costs in the amount of Ps. 40,675 million, given that Coca-Cola FEMSA did not allocate a significant part of its cash to acquire bottling operations as compared to the prior year. This was partially offset by a decrease of Ps. 1,388 million in 2014 of cash inflows, because of fewer cash inflows from our held to maturity investments.

Our net cash used in financing activities was Ps. 9,288 million for the year ended December 31, 2014 compared to Ps. 20,584 million generated by financing activities for the year ended December 31, 2013, a decrease of Ps. 29,872 million. This decrease was primarily due to lower proceeds from bank borrowings in 2014 of Ps. 5,354 million as compared to Ps. 78,907 million in 2013, offset by payments on bank loans of Ps. 5,721 million in 2014 compared to Ps. 39,962 million in 2013 as well as lower dividend payments of Ps. 3,152 million compared to Ps. 16,493 million in 2013. Finally, this was partially offset by an increase of derivative financial instruments costs of Ps. 2,964 million.

Principal Sources and Uses of Cash for the Year ended December 31, 2013 Compared to the Year Ended December 31, 2012

Our net cash generated by operating activities was Ps. 28,758 million for the year ended December 31, 2013 compared to Ps. 30,785 million for the year ended December 31, 2012, a decrease of Ps. 2,027 million. This decrease was primarily the result of lower financing from suppliers in the amount of Ps. 3,316 million as well as higher amounts of income taxes paid of Ps. 934 million because of higher levels of taxable income, and increased accounts receivable of Ps. 1,202 million. This was partially offset by an increase of Ps. 2,900 million in our cash flow from operating activities before changes in operating accounts due to our increased sales on a cash basis.

Our net cash used in investing activities was Ps. 55,231 million for the year ended December 31, 2013 compared to Ps. 14,643 million for the year ended December 31, 2012, an increase of Ps. 40,588 million. This increase was primarily due to the acquisition of Grupo Yoli for Ps. 1,046 million, Companhia Fluminense for Ps. 4,648 million, Spaipa for Ps. 23,056 million, other acquisitions of Ps. 3,021 million and an investment in shares of Coca-Cola Bottlers Philippines for Ps. 8,904 million in 2013.

Our net cash generated by financing activities was Ps. 20,584 million for the year ended December 31, 2013 compared to net cash used in financing activities of Ps. 3,418 million for the year ended December 31, 2012, an increase of Ps. 24,002 million. This increase was primarily due to higher proceeds from bank borrowings in 2013 of Ps. 78,907 million as compared to Ps. 14,048 million in 2012, offset by higher amounts of payments on bank loans of Ps. 39,962 million in 2013 as compared to Ps. 5,872 million in 2012 as well as higher dividend payments of Ps. 16,493 million in 2013 compared to Ps. 9,186 million in 2012. Cash generated by financing activities was primarily used to finance our business acquisitions.

Consolidated Total Indebtedness

Our consolidated total indebtedness as of December 31, 2014 was Ps. 84,488 million compared to Ps. 76,748 million in 2013 and Ps. 37,342 million as of December 31, 2012. Short-term debt (including maturities of long-term debt) and long-term debt were Ps. 1,553 million and Ps. 82,935 million, respectively, as of December 31, 2014, as compared to Ps. 3,827 million and Ps. 72,921 million, respectively, as of December 31, 2013, and Ps. 8,702 million and Ps. 28,640 million, respectively, as of December 31, 2012. Cash and cash equivalents were Ps. 35,497 million as of December 31, 2014, as compared to Ps. 27,259 million as of December 31, 2013 and Ps. 36,521 million as of December 31, 2012.

Off-Balance Sheet Arrangements

We do not have any material off-balance sheet arrangements.

Contractual Obligations

The table below sets forth our contractual obligations as of December 31, 2014.

			Maturity		
	Less than	1 - 3 years	2 5	In excess of 5 years	Total
	1 year		3 - 5 years illions of Mexica		10tai
Long-Term Debt		(F ,	
Mexican pesos	Ps. —	Ps. 6,072	_	Ps. 9,988	Ps. 16,060
Brazilian reais	180	287	179	111	757
Colombian pesos	492	277	_	_	769
U.S. dollars	30	2,108	19,516	43,433	65,087
Argentine pesos	141	400	_	_	541
Capital Leases					
Brazilian reais	261	385	129	50	825
Interest payments ⁽¹⁾					
Mexican pesos	1,463	2,686	2,363	12,193	18,705
Brazilian reais	82	142	110	81	415
Colombian pesos	29	16			45
U.S. dollars	1,832	3,627	3,102	13,200	21,761
Argentine pesos	186	117			303
Interest Rate Swaps and Cross Currency Swaps ⁽²⁾					
Mexican pesos	1,650	3,755	2,826	9,439	17,670
Brazilian reais	2,768	5,497	3,164	15,211	26,640
Colombian pesos	28	16			44
U.S. dollars	1,240	4,144	1,713	7,862	14,959
Argentine pesos	187	51			238
Operating leases					
Mexican pesos	3,434	6,474	5,866	15,672	31,446

	Maturity				
	Less than			In excess of	
	1 year	1 - 3 years	3 - 5 years	5 years	Total
		(in mil	lions of Mexican p	esos)	
U.S. dollars	196	347	342	361	1,246
Others	29	8	7	3	47
Commodity price contracts					
Sugar ⁽³⁾	1,341	989	_	_	2,330
Aluminum ⁽³⁾	361	177	_	_	538
Expected benefits to be paid for pension and retirement plans, seniority premiums, post-					
retirement medical services and post-employment	622	557	565	1,657	3,401
Other long-term liabilities ⁽⁴⁾	_	_	_	8,024	8,024

- (1) Interest was calculated using long-term debt as of and interest rate amounts in effect on December 31, 2014 without considering interest rate swap agreements. The debt and applicable interest rates in effect are shown in Note 18 to our audited consolidated financial statements. Liabilities denominated in U.S. dollars were translated to Mexican pesos at an exchange rate of Ps. 14.7180 per US\$ 1.00, the exchange rate quoted to us by *Banco de México* for the settlement of obligations in foreign currencies on December 31, 2014.
- (2) Reflects the amount of future payments that we would be required to make. The amounts were calculated by applying the rates giving effect to interest rate swaps and cross currency swaps applied to long-term debt as of December 31, 2014, and the market value of the unhedged cross currency swaps (the amount of debt used in the calculation of the interest was obtained by converting only the units of investment debt for the related cross currency swap, and it also includes the effect of related interest rate swaps).
- (3) Reflects the notional amount of the futures and forward contracts used to hedge sugar and aluminum cost with a fair value liability of Ps. 409 million; see Note 20.6 to our audited consolidated financial statements.
- (4) Other long-term liabilities include provisions and others, but not deferred taxes. Other long-term liabilities additionally reflects those liabilities whose maturity date is undefined and depends on a series of circumstances out of our control, therefore these liabilities have been considered to have a maturity of more than five years.

As of December 31, 2014, Ps. 1,553 million of our total consolidated indebtedness was short-term debt (including maturities of long-term debt).

As of December 31, 2014, our consolidated average cost of borrowing, after giving effect to the cross currency and interest rate swaps, was approximately 7.7% (the total amount of debt used in the calculation of this percentage was obtained by converting only the units of investment debt for the related cross currency swap, and it also includes the effect of related interest rate swaps). As of December 31, 2013 our consolidated average cost of borrowing, after giving effect to the cross currency swaps, was 4.7%. As of December 31, 2014, after giving effect to cross currency swaps, approximately 42.7% of our total consolidated indebtedness was denominated and payable in Mexican pesos, 22.6% in U.S. dollars, 1.0% in Colombian pesos, 1.1% in Argentine pesos and the remaining 32.7% in Brazilian reais.

Overview of Debt Instruments

The following table shows the allocations of total debt of our company as of December 31, 2014:

		Total Debt Profile of the Company				
	FEMSA and Others	Coca-Cola FEMSA	FEMSA Comercio	Total Debt		
		(in millions of Mex	cican pesos)			
Short-term Debt						
Argentine pesos:						
Bank loans	Ps. —	Ps. 301	_	Ps. 301		
Brazilian reais						
Bank loans	148	_	_	148		
Long-term Debt(1)						
Mexican pesos:						
Units of Investment (UDIs)	3,599	_		3,599		
Senior notes	<u> </u>	12,461	_	12,461		
U.S. dollars:						
Bank loans	_	6,986	_	6,986		
Senior Notes	14,209	43,893		58,102		
Brazilian reais:						
Bank loans	440	316		756		
Capital leases	65	760	_	825		
Colombian pesos:						
Bank loans	<u> </u>	769	_	769		
Argentine pesos:						
Bank loans	-	541	_	541		
Total	Ps. 18,461	Ps. 66,027	Ps. —	Ps. 84,488		
Average Cost ⁽²⁾						
Mexican pesos	6.5%	4.9%		5.6%		
U.S. dollars	<u> </u>	6.1%	_	6.1%		
Brazilian reais	7.8%	11.0%	_	10.9%		
Argentine pesos	-	26.9%	_	26.9%		
Colombian pesos		5.9%	_	5.9%		
Total	6.6%	8.0%	_	7.7%		

⁽¹⁾ Includes the Ps. 1,104 million current portion of long-term debt.

Restrictions Imposed by Debt Instruments

Generally, the covenants contained in the credit agreements and other instruments governing indebtedness entered into by us or our sub-holding companies include limitations on the incurrence of any additional debt based on debt service coverage ratios or leverage tests. These credit agreements also generally include restrictive covenants applicable to the Company, our sub-holding companies and their subsidiaries.

As of December 31, 2014, Coca-Cola FEMSA was in compliance with all of its covenants. FEMSA was not subject to any financial covenants as of that date. A significant and prolonged deterioration in our consolidated results could cause us to cease to be in compliance under certain indebtedness in the future. We can provide no assurances that we will be able to incur indebtedness or to refinance existing indebtedness on similar terms in the future.

Summary of Debt

The following is a summary of our indebtedness by sub-holding company and for FEMSA as of December 31, 2014:

Coca-Cola FEMSA

• Coca-Cola FEMSA's total indebtedness was Ps. 66,027 million as of December 31, 2014. Short-term debt (including the current portion of long-term debt) and long-term debt were Ps. 1,206 million and 64,821 million, respectively. As of December 31, 2014, cash and cash equivalents were Ps. 12,958 million and were comprised of 64% U.S. dollars, 9% Mexican pesos, 11% Brazilian reais, 11% Venezuelan bolivars, 2% Argentine pesos, 2% Colombian pesos and 1% Costa Rican colones.

⁽²⁾ Includes the effect of cross currency and interest rate swaps (the total amount of the debt used in the calculation of this percentage considers converting only the units of investments debt for the related cross currency swap, and it also includes the effect of related interest rate swaps). Average cost is determined based on interest rates as of December 31, 2014.

- As part of Coca-Cola FEMSA's financing policy, it expects to continue to finance its liquidity needs with cash from operations. Nonetheless, as a result of regulations in certain countries in which it operates, it may not be beneficial or, as the case of exchange controls in Venezuela, practicable for Coca-Cola FEMSA to remit cash generated in local operations to fund cash requirements in other countries. Exchange controls like those in Venezuela may also increase the real price of remitting cash from operations to fund debt requirements in other countries. In addition, in the event that cash from operations in these countries is not sufficient to fund future working capital requirements and capital expenditures, Coca-Cola FEMSA may decide, or be required, to fund cash requirements in these countries through local borrowings rather than remitting funds from another country. Coca-Cola FEMSA's liquidity in Venezuela could be affected by changes in the rules applicable to exchange rates as well as other regulations, such as exchange controls. In addition, in the future Coca-Cola FEMSA may finance its working capital and capital expenditure needs with short-term or other borrowings.
- Any further changes in the Venezuelan exchange control regime, and future currency devaluations or the imposition of exchange controls in any of the countries in which Coca-Cola FEMSA has operations could have an adverse effect on Coca-Cola FEMSA financial position and liquidity.

FEMSA Comercio

• As of December 31, 2014, FEMSA Comercio had no debt.

FEMSA and others

• As of December 31, 2014, FEMSA and others had total outstanding debt of Ps. 18,461 million, which is comprised of Ps. 3,599 million of *unidades de inversión* (inflation indexed units, or UDIs), which mature in November 2017, Ps. 588 million of bank debt (of which Ps. 455 million is held by our logistics services subsidiary and Ps. 133 million is held by our refrigeration business) in other currencies, Ps. 65 million of finance leases, held by our logistics services subsidiary, with maturity dates between 2015 and 2020, and Ps. 4,308 million of Senior Notes due 2023 and Ps. 9,900 million of Senior Notes due 2043 that we issued in May 2013. See "—Liquidity." FEMSA and others' average cost of debt, after giving effect to interest rate swaps and cross currency swaps, as of December 31, 2014, was 6.58% in Mexican pesos (the amount of debt used in the calculation of this percentage was obtained by converting only the units of investments debt for the related cross currency swap, and it also includes the effect of related interest rate swaps).

I ass Cantinganais

Contingencies

We have various loss contingencies, for which reserves have been recorded in those cases where we believe an unfavorable resolution is probable and can be reasonably quantified. **See "Item 8. Financial Information—Legal Proceedings."** Any amounts required to be paid in connection with these loss contingencies would be required to be paid from available cash.

The following table presents the nature and amount of loss contingencies recorded as of December 31, 2014:

	As of December 31, 2014
	(in millions of Mexican pesos)
Taxes, primarily indirect taxes	Ps. 2,271
Legal	427
Labor	1,587
Total	Ps. 4,285

As is customary in Brazil, we have been asked by the tax authorities to collateralize tax contingencies currently in litigation amounting to Ps. 3,026 million, Ps. 2,248 and Ps. 2,164 million as of December 31, 2014, 2013 and 2012, respectively, by pledging fixed assets or providing bank guarantees.

In connection with certain past business combinations, Coca-Cola FEMSA has been indemnified by the sellers for certain contingencies. **See "Item 4. Information on the Company—Coca-Cola FEMSA—Corporate History."**

We have other contingencies that, based on a legal assessment of their risk of loss, have been classified by our legal counsel as more than remote but less than probable. These contingencies have a financial impact that is disclosed as loss contingencies in the notes of the consolidated financial statements. These contingencies, or our assessment of them, may change in the future, and we may record reserves or be required to pay amounts in respect of these contingencies. As of December 31, 2014, the aggregate amount of such contingencies for which we had not recorded a reserve was Ps. 30,071 million.

Capital Expenditures

For the past five years, we have had significant capital expenditure programs, which for the most part were financed with cash from operations. Capital expenditures reached Ps. 18,163 million in 2014 compared to Ps. 17,882 million in 2013, an increase of 1.6%. This was driven by Coca-Cola FEMSA investments related to production capacity, coolers, returnable bottles and cases, infrastructure and IT, and incremental investments at FEMSA Comercio, mainly related to store expansion. However, the translation effect resulting from using the SICAD II exchange rate to translate our consolidated financial statements negatively affected our investments compared to the prior year. Additionally, investments at our logistics service subsidiary were higher in 2014 than in 2013. The principal components of our capital expenditures have been for equipment, market-related investments and production capacity, distribution network expansion at Coca-Cola FEMSA and the opening of new stores at FEMSA Comercio. See "Item 4. Information on the Company—Capital Expenditures and Divestitures."

Expected Capital Expenditures for 2015

Our capital expenditure budget for 2015 is expected to be approximately US\$ 1,364 (Ps. 19,856) million. The following discussion is based on each of our sub-holding companies' internal 2014 budgets. The capital expenditure plan for 2015 is subject to change based on market and other conditions and the subsidiaries' results and financial resources.

Coca-Cola FEMSA's capital expenditures in 2015 are expected to reach US\$ 850 million, approximately. Coca-Cola FEMSA's capital expenditures in 2015 are primarily intended for:

- investments in production capacity;
- market investments;
- returnable bottles and cases:
- · improvements throughout its distribution network; and
- investments in information technology.

Coca-Cola FEMSA estimates that of its projected capital expenditures for 2015, approximately 28% will be for its Mexican territories and the remainder will be for its non-Mexican territories. Coca-Cola FEMSA believes that internally generated funds will be sufficient to meet its budgeted capital expenditures for 2015. Coca-Cola FEMSA's capital expenditure plan for 2015 may change based on market and other conditions and on its results and financial resources.

FEMSA Comercio's capital expenditure budget in 2015 is expected to total approximately US\$ 430 million, and will be allocated to the opening of new OXXO stores and to a lesser extent to the refurbishing of existing OXXO stores. In addition, investments are planned in FEMSA Comercio's IT, ERP software updates and transportation equipment.

Hedging Activities

Our business activities require the holding or issuing of derivative instruments to hedge our exposure to market risks related to changes in interest rates, foreign currency exchange rates, equity risk and commodity price risk. See "Item 11. Quantitative and Qualitative Disclosures about Market Risk."

The following table provides a summary of the fair value of derivative financial instruments as of December 31, 2014. If such instruments are not traded in a formal market, fair value is determined by applying techniques based upon technical models we believe are supported by sufficient, reliable and verifiable market data, recognized in the financial sector.

	Fair Value At December 31, 2014					
	Maturity		Maturity in			
	less than	Maturity 1 - 3	Maturity 3 - 5	excess of 5	Fair Value	
	1 year	years	years	years	Asset	
		(in millions of Mexican pesos)				
Derivative financial instruments position	Ps. 63	Ps. 1,036	Ps. 3,017	Ps. 2,068	Ps. 6,184	

ITEM 6. DIRECTORS, SENIOR MANAGEMENT AND EMPLOYEES

Directors

Management of our business is vested in the board of directors and in our chief executive officer. Our bylaws provide that the board of directors will consist of no more than 21 directors and their corresponding alternate directors elected by our shareholders at the AGM. Directors are elected for a term of one year. Alternate directors are authorized to serve on the board of directors in place of their specific directors who are unable to attend meetings and may participate in the activities of the board of directors. Our bylaws provide that the holders of the Series B Shares elect at least eleven directors and that the holders of the Series D Shares elect five directors. See "Item 10. Additional Information—Bylaws."

In accordance with our bylaws and article 24 of the Mexican Securities Law, at least 25% of the members of our board of directors must be independent (as defined by the Mexican Securities Law).

The board of directors may appoint interim directors in the event that a director is absent or an elected director and corresponding alternate are unable to serve. Such interim directors shall serve until the next AGM, at which the shareholders shall elect a replacement.

Our bylaws provide that the board of directors shall meet at least once every three months. Actions by the board of directors must be approved by at least a majority of the directors present and voting. The chairman of the board of directors, the chairman of our audit or corporate practices committee, or at least 25% of our directors may call a board of directors' meeting and include matters in the meeting agenda.

Our board of directors was elected at the AGM held on March 19, 2015, and is currently comprised of 18 directors and 17 alternate directors. The following table sets forth the current members of our board of directors:

Series B Directors

José Antonio Fernández Carbajal Executive Chairman of the Board

February 1954 Born: First elected

(Chairman):

2001 First elected

(Director): 1984 Term expires: 2016

Executive Chairman of the board of directors of FEMSA Principal occupation:

Other directorships: Chairman of the boards of directors of Coca-Cola FEMSA, Fundación FEMSA A.C., Instituto

> Tecnológico y de Estudios Superiores de Monterrey, (ITESM) and the US Mexico Foundation; Vice-Chairman of the Heineken Supervisory Board and member of the Heineken Holding Board, Industrias Peñoles, S.A.B. de C.V. (Peñoles), Grupo Televisa, S.A.B. (Televisa) and Co-chairman of the advisory board of Woodrow Wilson Center, Mexico Institute; member of the preparatory, and selection and

appointment committees of Heineken N.V.

Joined FEMSA's strategic planning department in 1988, after which he held managerial positions at Business experience:

> FEMSA Cerveza's commercial division and OXXO. He was appointed Deputy Chief Executive Officer of FEMSA in 1991, and Chief Executive Officer in 1995, a position he held until December 31, 2013.

On January 1, 2014, he was appointed Executive Chairman of our board of directors

Education: Holds an industrial engineering degree and an MBA from ITESM

Alternate director: Federico Reves García

Mariana Garza Lagüera

Gonda⁽²⁾ Director

April 1970 Born. First elected: 1998 Term expires: 2016

Principal occupation: Private investor

Other directorships: Member of the boards of directors of Coca-Cola FEMSA, ITESM and Museo de Historia Mexicana

Education: Holds an industrial engineering degree from ITESM and a Master of International Management from

the Thunderbird American Graduate School of International Management

Alternate director: Eva María Garza Lagüera Gonda(1)

Paulina Garza Lagüera

Gonda(2) Director

March 1972 Born: First elected: 1999 Term expires: 2016

Principal occupation: Private investor

Other directorships: Alternate member of the board of directors of Coca-Cola FEMSA

Holds a business administration degree from ITESM Education:

Alternate director: Othón Páez Garza

José Fernando Calderón

Rojas Director Born: July 1954 First elected: 1984 Term expires: 2016

Principal occupation: Chief Executive Officer and Chairman of the boards of directors of Franca Servicios, S.A. de C.V.,

Servicios Administrativos de Monterrey, S.A. de C.V., Regio Franca, S.A. de C.V., and Franca

Industrias, S.A. de C.V.

Other directorships: Member of the boards of directors of Alfa, S.A.B. de C.V. (Alfa), ITESM, and member of the regional

> consulting board of BBVA Bancomer, S.A., Institución de Banca Múltiple, Grupo Financiero BBVA Bancomer (Bancomer) and member of the audit and corporate practices committees of Alfa; member of Fundación UANL, A.C.; founder of Centro Integral Down A.C.; President of Patronato del Museo del Obispado A.C. and member of the external advisory board of Facultad de Derecho y Criminología of

Universidad Autónoma de Nuevo León (UANL)

Education: Holds a law degree from UANL and completed specialization studies in tax at UANL

Alternate director: Francisco José Calderón Rojas(3)

Consuelo Garza Born: October 1930

de GarzaFirst elected:1995DirectorTerm expires:2016

Business experience: Founder and former President of Asociación Nacional Pro-Superación Personal (a non-profit

organization)

Alternate director: Alfonso Garza Garza⁽⁴⁾

Max Michel Suberville

Director

Born: July 1932
First elected: 1985
Term expires: 2016
Principal occupation: Investor

Other directorships: Member of the boards of directors of Grupo Nacional Provincial, S.A.B. (GNP), Afianzadora Sofimex,

S.A., and Fianzas Dorama, S.A.; member of the boards of directors and member of the audit and corporate practices committees of Peñoles, Grupo Profuturo, S.A.B. de C.V. (Profuturo), and Profuturo

GNP Pensiones, S.A. de C.V.

Education: Holds a graduate degree from The Massachusetts Institute of Technology and completed post-graduate

studies at Harvard University

Alternate director: Max Michel González⁽⁵⁾

Alberto Bailleres

González Director Born: August 1931 First elected: 1989 Term expires: 2016

Principal occupation: Chairman of the boards of directors of the following companies which are part of Grupo BAL, S.A. de

C.V.: Peñoles, GNP, Fresnillo plc, Grupo Palacio de Hierro, S.A.B. de C.V., Grupo Profuturo, S.A.B. de C.V. Valores Mexicanos Casa de Bolsa S.A. de C.V., and Chairman of the governance board of Instituto Tecnológico Autónomo de México (ITAM) and founding member of Fundación Alberto

Bailleres, A.C.

Other directorships: Member of the boards of directors of Grupo Financiero BBVA Bancomer, S.A. de C.V. (BBVA

Bancomer), Bancomer, Dine, S.A.B. de C.V. (Dine), Televisa, Grupo Kuo, S.A.B. de C.V. (Kuo), and member of the advisory board of JP Morgan International Council and Consejo Mexicano de Hombres

de Negocios

Education: Holds an economics degree and an Honorary Doctorate, both from ITAM

Alternate director: Arturo Fernández Pérez

Francisco Javier Fernández Carbajal⁽⁶⁾

Director

April 1955 Born: 2004 First elected: 2016 Term expires:

Principal occupation: Chief Executive Officer of Servicios Administrativos Contry, S.A. de C.V. Other directorships:

Member of the boards of directors of Visa, Inc., Alfa, Cemex, S.A.B. de C.V., Frisa Forjados, S.A. de C.V., Corporación EG, S.A. de C.V., Primero Fianzas, S.A., Primero Seguros, S.A., and alternate

member of the board of directors of Peñoles

Education: Holds a mechanical and electrical engineering degree from ITESM and an MBA from Harvard

University Business School

Alternate director: Javier Astaburuaga Sanjines

Ricardo Guajardo Touché

Director

Born: May 1948 1988 First elected: Term expires: 2016

Principal occupation: Chairman of the board of directors of Solfi, S.A. de C.V. (Solfi)

Other directorships: Member of the boards of directors of Coca-Cola FEMSA, Grupo Valores Operativos Monterrey,

S.A.P.I. de C.V., El Puerto de Liverpool, S.A.B. de C.V. (Liverpool), Alfa, BBVA Bancomer, Bancomer, Grupo Aeroportuario del Sureste, S.A. de C.V. (ASUR), Grupo Bimbo, S.A.B. de C.V.

(Bimbo), Grupo Coppel, S.A. de C.V. (Coppel), ITESM and Vitro, S.A.B. de C.V.

Education: Holds an electrical engineering degree from ITESM and the University of Wisconsin and a master's

degree from the University of California at Berkeley

Alternate director: Alfonso González Migoya

Alfredo Livas Cantú

Director

Born: July 1951 First elected: 1995 2016 Term expires:

Principal occupation: President of Praxis Financiera, S.C.

Other directorships: Member of the boards of directors of Coca-Cola FEMSA, Grupo Senda Autotransporte, S.A. de C.V.,

> Grupo Acosta Verde, S.A. de C.V., Evox, Grupo Industrial Saltillo, S.A.B. de C.V.; alternate member of the boards of directors of Grupo Financiero Banorte, S.A.B. de C.V. (Banorte) and Gruma, S.A.B. de

C.V.; and member of the governance committee of Grupo Proeza, S.A.P.I. de C.V. (Proeza) Education: Holds an economics degree from UANL and an MBA and master's degree in economics from the

University of Texas

Alternate Director: Sergio Deschamps Ebergenyi

Bárbara Garza Lagüera

Gonda⁽²⁾ Director Born: December 1959

First elected: 1998 Term expires: 2016

Principal occupation: Private Investor and President of the acquisitions committee of Colección FEMSA
Other directorships: Member of the boards of directors of Fresnillo Plc. and Solfi; alternate member of the board of

directors of Coca-Cola FEMSA; Vice Chairman and member of the boards of ITESM Campus Mexico City, Fondo para la Paz, Museo Franz Mayer, and Supervision Commision: FONCA – Fondo Nacional

Cultural y Artes

Education: Holds a business administration degree from ITESM

Alternate director: Juan Guichard Michel⁽⁷⁾

Carlos Salazar Lomelín

Director

Born: April 1951 First elected: 2014 Term expires: 2016

Principal occupation: Chief Executive Officer of FEMSA

Other directorships: Member of the boards of directors of Coca-Cola FEMSA, BBVA Bancomer, Bancomer, AFORE

Bancomer, S.A. de C.V., Seguros BBVA Bancomer, S.A. de C.V., Pensiones BBVA Bancomer, S.A. de C.V., ITESM and Fundación FEMSA; member of the advisory board of Premio Eugenio Garza Sada, Centro Internacional de Negocios Monterrey A.C. (CINTERMEX), Apex and the ITESM's EGADE Business School; Executive Chairman of the Strategic Planning Board of the State of Nuevo León,

Mexico

Business experience: In addition, Mr. Salazar has held managerial positions in several subsidiaries of FEMSA, including

Grafo Regia, S.A. de C.V. and Plásticos Técnicos Mexicanos, S.A. de C.V., served as Chief Executive Officer of FEMSA Cerveza, where he also held various management positions in the Commercial Planning and Export divisions; in 2000 he was appointed as Chief Executive Officer of Coca-Cola FEMSA, a position he held until December 31, 2013; on January 1, 2014 he was appointed Chief

Executive Officer of FEMSA

Education: Holds an economics degreefrom ITESM and performed postgraduate studies in business administration

at ITESM and economic development in Italy

Alternate director: Eduardo Padilla Silva

Ricardo Saldívar

Escajadillo Director

November 1952 Born:

2006 First elected: 2016 Term expires:

Principal Occupation: President of the board of directors and Chief Executive Officer of The Home Depot Mexico Other directorships: Member of the boards of directors of Asociación Nacional de Tiendas de Autoservicio y

Departamentales, A.C., Asociación Mexicana de Comercio Electrónico and Cluster de Vivienda y

Desarrollo Sustentable

Education: Holds a mechanical and administration engineering degree from ITESM, a master's degrees in systems

engineering from Georgia Tech Institute and executive studies from the Instituto Panamericano de Alta

Dirección de Empresa (IPADE)

Alternate Director: Alfonso de Angoitia Noriega

Series D Directors

Armando Garza Sada

Director

Born: June 1957 First elected: 2003 Term expires: 2016

Principal occupation: Chairman of the board of directors of Alfa and Alpek, S.A.B. de C.V.

Other directorships: Member of the boards of directors of Banorte, Liverpool, Grupo Lamosa S.A.B. de C.V. (Lamosa),

Proeza, ITESM, and Frisa Industrias, S.A. de C.V.

Business experience: He has a long professional career in Alfa, including as Executive Vice President of Corporate

Development

Education: Holds a BS in management from the Massachusetts Institute of Technology and an MBA from Stanford

University Graduate School of Business

Alternate director: Enrique F. Senior Hernández

Moisés Naim

Director

July 1952 Born: First elected: 2011 Term expires: 2016

Principal occupation: Distinguished Fellow Carnegie Endowment for International Peace; producer and host of Efecto Naim;

author and journalist

Business experience: Former Editor in Chief of Foreign Policy Magazine Other directorships: Member of the board of directors of AES Corporation

Education: Holds a degree from the Universidad Metropolitana de Venezuela and a Master of Science and PhD

from the Massachusetts Institute of Technology

Alternate director: Francisco Zambrano Rodríguez

José Manuel

Canal Hernando
Director

Born: February 1940

First elected: 2003 Term expires: 2016

Principal occupation: Independent consultant

Business experience: Former managing partner at Ruiz, Urquiza y Cía, S.C. from 1981 to 1999, acted as statutory examiner

of FEMSA from 1984 to 2002, was Chairman of the CINIF (*Consejo Mexicano de Normas de Información Financiera*, *A.C.*) and has extensive experience in financial auditing for holding

companies, banks and financial brokers

Other directorships: Member of the boards of directors of Coca-Cola FEMSA, Gentera, S.A.B. de C.V. (Gentera), Kuo,

Grupo Industrial Saltillo, S.A.B. de C.V., Estafeta Mexicana, S.A. de C.V. and Statutory Auditor of

BBVA Bancomer

Education: Holds a CPA degree from Universidad Nacional Autónoma de México

Michael Larson

Born: October 1959 First elected: 2010 Term expires: 2016

Principal occupation: Chief Investment Officer of William H. Gates III

Other directorships: Member of the boards of directors of AutoNation, Inc, Republic Services, Inc, Ecolab, Inc., and

Chairman of the board of trustees of Western Asset/Claymore Inflation-Linked Securities & Income

Fund and Western Asset/Claymore Inflation-Linked Opportunities & Income Fund

Education: Holds an MBA from the University of Chicago and a BA from Claremont McKenna College

Alternate Director: Daniel Alberto Rodríguez Cofré

Robert E. Denham

Director

Born: August 1945

First elected: 2001 Term expires: 2016

Principal occupation: Partner of Munger, Tolles & Olson LLP, law firm

Other directorships: Member of the boards of directors of New York Times Co., Oaktree Capital Group, LLC and Chevron

Corp

Education: Magna cum laude graduate from the University of Texas, holds a JD from Harvard Law School and an

MA in Government from Harvard University

Alternate Director: Ernesto Cruz Velázquez de León

⁽¹⁾ Wife of José Antonio Fernández Carbajal.

⁽²⁾ Sister-in-law of José Antonio Fernández Carbajal.

⁽³⁾ Brother of José Fernando Calderón Rojas.

⁽⁴⁾ Son of Consuelo Garza de Garza.

- Son of Max Michel Suberville.
- Brother of José Antonio Fernández Carbajal.
- Nephew of Max Michel Suberville.

Senior Management

The names and positions of the members of our current senior management and that of our principal sub-holding companies, their dates of birth and information on their principal business activities both within and outside of FEMSA are as follows:

FEMSA

José Antonio Fernández Carbajal Executive Chairman of the Board	See "—Directors." Joined FEMSA: Appointed to current position:	1987 2001
Carlos Salazar Lomelín Chief Executive Officer of FEMSA	See "—Directors." Joined FEMSA: Appointed to current position:	1973 2014
Daniel Alberto Rodríguez Cofré Chief Financial and Corporate Officer of	Born: Joined FEMSA: Appointed to current position:	June 1965 2015 2015

Corporate Officer of position: **FEMSA**

within FEMSA:

Business experience

Directorships:

Javier Gerardo Astaburuaga

Vice President of Corporate

Sanjines

Development of **FEMSA**

Born:

Education:

Appointed to current

position:

Directorships:

Business experience

within FEMSA:

July 1959 Joined FEMSA: 1982

> 2015 Joined FEMSA as a financial information analyst and later acquired experience in corporate

Has broad experience in international finance in Latin America, Europe and Africa, held several

2014 he held the position of Chief Executive Officer at the same company

financial roles at Shell International Group in Latin America and Europe; in 2008 he was appointed as Chief Financial Officer of CENCOSUD (Centros Comerciales Sudamericanos S.A.), and from 2009 to

Member of the board of directors of Coca-Cola FEMSA and alternate member of the board of directors

Holds a forest engineering degree from Austral University of Chile and an MBA from Adolfo Ibañez

development, administration and finance, held various senior positions at FEMSA Cerveza between 1993 and 2001, including Chief Financial Officer, and for two years was FEMSA Cerveza's Director of Sales for the north region of Mexico until 2003, in which year he was appointed FEMSA Cerveza's Co-Chief Executive Officer; held the position of Chief Financial and Corporate Officer of FEMSA

from 2006-2015 Member of the boards of directors of Coca-Cola FEMSA and the Heineken Supervisory Board,

alternate member of the board of directors of FEMSA, and member of the audit committee of Heineken

Education: Holds a CPA degree from ITESM

of FEMSA

University

José González Ornelas

Vice President of Administration and Corporate Control of

FEMSA

April 1951 Born: 1973 Joined FEMSA:

Appointed to current

2001 position:

Business experience Has held several managerial positions in FEMSA including Chief Financial Officer of FEMSA within FEMSA: Cerveza, Director of Planning and Corporate Development of FEMSA and Chief Executive Officer of

FEMSA Logística

July 1962 1985

2009

Directorships: Member of the board of directors of Productora de Papel, S.A.

Education: Holds a CPA degree from UANL and has post-graduate studies in business administration from IPADE

Alfonso Garza Garza Vice President of

Strategic Businesses

Born: Joined FEMSA:

Appointed to current

position:

Business experience within FEMSA:

Has experience in several FEMSA business units and departments, including domestic sales, international sales, procurement and marketing, mainly at FEMSA Cerveza and as Chief Executive

Officer of FEMSA Empaques, S.A. de C.V.

Member of the boards of directors of ITESM, Grupo Nutec, S.A. de C.V., American School Foundation Directorships:

of Monterrey, A.C. and Club Campestre de Monterrey, A.C. and vice chairman of the executive commission of Confederación Patronal de la República Mexicana, S.P. (COPARMEX) and alternate

member of the boards of directors of FEMSA and Coca-Cola FEMSA

Education: Holds an industrial engineering degree from ITESM and an MBA from IPADE

Genaro Borrego Estrada

Vice President of Corporate Affairs Born:

Joined FEMSA:

Appointed to current

position:

2008

Professional experience: Constitutional Governor of the Mexican State of Zacatecas from 1986 to 1992, General Director of the

Mexican Social Security Institute from 1993 to 2000, and Senator in Mexico for the State of Zacatecas

from 2000 to 2006

February 1949

2008

Chairman of the board of directors of GB y Asociados and member of the boards of directors of Directorships:

Fundación Mexicanos Primero, Fundación IMSS and CEMEFI

Education: Holds an international relations degree from the Universidad Iberoamericana

Carlos Eduardo Aldrete

Ancira

General Counsel and

Secretary of the Board of

Directors

August 1956 Born.

Joined FEMSA: 1979

Appointed to current position:

Directorships: Secretary of the board of directors of FEMSA, Coca-Cola FEMSA and all other sub-

holding companies of FEMSA

Business experience Extensive experience in international business and financial transactions, debt issuances within FEMSA:

and corporate restructurings and expertise in securities and private mergers and

acquisitions

August 1957 1995

1996

Education: Holds a law degree from UANL and a master's degree in Comparative Law from the

College of Law of the University of Illinois

Coca-Cola FEMSA

John Anthony Santa Maria

Otazua

Chief Executive Officer of Coca-Cola FEMSA

Born:

Joined FEMSA:

Appointed to current position:

2014

Business experience within FEMSA:

Served as Strategic Planning and Business Development Officer and Chief Operating Officer of Coca-Cola FEMSA's Mexican operations; has experience in several areas of Coca-Cola FEMSA, namely development of new products and mergers and acquisitions; has experience with different bottler companies in Mexico in areas such as strategic

planning and general management

Directorships: Member of the boards of directors of Coca-Cola FEMSA and Gentera

Education: Holds a business administration degree and an MBA with major in Finance from Southern

Methodist University

Héctor Treviño Gutiérrez

Chief Financial Officer of Coca-Cola FEMSA

Born:

Joined FEMSA:

Appointed to current position:

1981

1993

August 1956

Business experience

Has held managerial positions in the international financing, financial planning, strategic

within FEMSA: Directorships:

planning and corporate development areas of FEMSA

Member of the board of directors of Vinte Viviendas Integrales, S.A.P.I. de C.V. and

Seguros y Pensiones BBVA Bancomer, and member of the technical committee of Capital

i-3; alternate member of the board of directors of Coca-Cola FEMSA

Education: Holds a chemical engineering degree from ITESM and an MBA from the Wharton

Business School

FEMSA Comercio

Eduardo Padilla Silva

Chief Executive Officer of FEMSA Comercio Born: January 1955 Joined FEMSA: 1997

Joined FEMSA:
Appointed to current

position:

Business experience Director of Planning and Control of FEMSA from 1997 to 1999 and Chief Executive Officer of the

within FEMSA: Strategic Procurement Business Division of FEMSA from 2000 until 2003

Other business Had a 20-year career in Alfa, culminating with a ten-year tenure as Chief Executive Officer of Terza, experience: S.A. de C.V., major areas of expertise include operational control, strategic planning and financial

restructuring

2004

Directorships: Member of the boards of directors of Lamosa, Club Industrial, A.C., Universidad Tec Milenio and

Coppel, and alternate member of the boards of directors of FEMSA and Coca-Cola FEMSA

Education: Holds a mechanical engineering degree from ITESM, an MBA from Cornell University and a master's

degree from IPADE

Compensation of Directors and Senior Management

The compensation of Directors is approved at the AGM. For the year ended December 31, 2014, the aggregate compensation paid to our directors by the Company was approximately Ps. 15 million. In addition, in the year ended December 31, 2014, Coca-Cola FEMSA paid approximately Ps. 6 million in aggregate compensation to the Directors and executive officers of FEMSA who also serve as Directors on the board of Coca-Cola FEMSA.

For the year ended December 31, 2014, the aggregate compensation paid to executive officers and senior management of FEMSA and its subsidiaries was approximately Ps. 1,247 million. Aggregate compensation includes bonuses we paid to certain members of senior management and payments in connection with the EVA stock incentive plan described in Note 17 to our audited consolidated financial statements. Our senior management and executive officers participate in our benefit plan and post-retirement medical services plan on the same basis as our other employees. Members of our board of directors do not participate in our benefit plan and post-retirement medical services plan, unless they are retired employees of our company. As of December 31, 2014, amounts set aside or accrued for all employees under these retirement plans were Ps. 6,171 million, of which Ps. 2,158 million is already funded.

EVA Stock Incentive Plan

In 2004, we, along with our subsidiaries, commenced a new stock incentive plan for the benefit of our senior executives, which we refer to as the EVA stock incentive plan. This plan uses as its main evaluation metric the Economic Value Added (EVA) framework developed by Stern Stewart & Co., a compensation consulting firm. Under the EVA stock incentive plan, eligible employees are entitled to receive a special cash bonus, which will be used to purchase shares of FEMSA (in the case of employees of FEMSA) or of both FEMSA and Coca-Cola FEMSA (in the case of employees of Coca-Cola FEMSA). Under the plan it is also possible to provide stock options of FEMSA or Coca-Cola FEMSA to employees, however since the plan's inception only shares have been granted.

Under this plan, each year, our Chief Executive Officer together with the Corporate Governance Committee of our board of directors, together with the chief executive officer of the respective sub-holding company, determines the employees eligible to participate in the plan. A bonus formula is then created for each eligible employee, using the EVA framework, which determines the number of shares to be received by such employee. The terms and conditions of the share-based payment arrangement are then agreed upon with the eligible employee, such that the employee can begin to accrue shares under the plan, which vest ratably over a six year period. We account for the EVA stock incentive plan as an equity-settled share based payment transaction, as we will ultimately settle our obligations with our employees by issuing our own shares or those of our subsidiary Coca-Cola FEMSA.

The bonus amount is determined based on each eligible participant's level of responsibility and based on the EVA generated by the applicable business unit the employee works for. The formula considers the employees' level of responsibility within the organization, the employees' evaluation and competitive compensation in the market. The bonus is granted to the eligible employee on an annual basis and after withholding applicable taxes.

The shares are administrated by a trust for the benefit of the eligible executives (the "Administrative Trust"). We created the Administrative Trust with the objective of administering the purchase of FEMSA and Coca-Cola FEMSA shares, so that the shares can then be assigned (granted) to the eligible executives participating in the EVA stock incentive plan. The Administrative Trust's objectives are to acquire shares of FEMSA or of Coca-Cola FEMSA and to manage the shares granted to the individual employees based on instructions set forth by the Technical Committee of the Administrative Trust. Once the shares are acquired following the Technical Committee's instructions, the Administrative Trust assigns to each participant their respective rights. As the trust is controlled and therefore consolidated by FEMSA, shares purchased in the market and held within the Administrative Trust are presented as treasury stock (as it relates to FEMSA's shares) or as a reduction of the noncontrolling interest (as it relates to Coca-Cola FEMSA's shares). Should an employee leave prior to their shares vesting, they would lose the rights to such shares, which would then remain within the Administrative Trust and be able to be reallocated to other eligible employees as determined by us. The incentive plan target is expressed in months of salary, and the final amount payable is computed based on a percentage of compliance with the goals established every year.

All shares held in the Administrative Trust are considered outstanding for diluted earnings per share purposes and dividends on shares held by the trusts are charged to retained earnings.

As of April 17, 2015, the trust that manages the EVA stock incentive plan held a total of 4,346,160 BD Units of FEMSA and 1,214,660 Series L Shares of Coca-Cola FEMSA, each representing 0.12% and 0.06% of the total number of shares outstanding of FEMSA and of Coca-Cola FEMSA, respectively.

Insurance Policies

We maintain life insurance policies for all of our employees. These policies mitigate the risk of having to pay benefits in the event of an industrial accident, natural or accidental death within or outside working hours, and total and permanent disability. We maintain a directors' and officers' insurance policy covering all directors and certain key executive officers for liabilities incurred in their capacities as directors and officers.

Ownership by Management

Several of our directors are participants of a voting trust. Each of the trust participants of the voting trust is deemed to have beneficial ownership with shared voting power over the shares deposited in the voting trust. As of March 19, 2015, 6,922,159,485 Series B Shares representing 74.86% of the outstanding Series B Shares were deposited in the voting trust. **See "Item 7. Major Shareholders and Related Party Transactions."**

The following table shows the Series B Shares, Series D-B Shares and Series D-L Shares as of March 19, 2015 beneficially owned by our directors and alternate directors who are participants in the voting trust, other than shares deposited in the voting trust:

Series B		es B Series D-B		Series D	<u>-L</u>
Percent of		Percent of			Percent of
Shares	Class	Shares	Class	Shares	Class
2,769,980	0.03%	5,539,960	0.13%	5,539,960	0.13%
2,944,090	0.03%	5,888,180	0.14%	5,888,180	0.14%
2,665,480	0.03%	5,330,960	0.12%	5,330,960	0.12%
2,665,480	0.03%	5,330,960	0.12%	5,330,960	0.12%
69,908,559	0.76%	139,817,118	3.23%	139,817,118	3.23%
9,610,577	0.10%	19,221,154	0.44%	19,221,154	0.44%
827,090	0.01%	1,654,180	0.04%	1,654,180	0.04%
	Shares 2,769,980 2,944,090 2,665,480 2,665,480 69,908,559 9,610,577	Shares Percent of Class 2,769,980 0.03% 2,944,090 0.03% 2,665,480 0.03% 2,665,480 0.03% 69,908,559 0.76% 9,610,577 0.10%	Shares Percent of Class Shares 2,769,980 0.03% 5,539,960 2,944,090 0.03% 5,888,180 2,665,480 0.03% 5,330,960 2,665,480 0.03% 5,330,960 69,908,559 0.76% 139,817,118 9,610,577 0.10% 19,221,154	Shares Percent of Class Shares Percent of Class 2,769,980 0.03% 5,539,960 0.13% 2,944,090 0.03% 5,888,180 0.14% 2,665,480 0.03% 5,330,960 0.12% 2,665,480 0.03% 5,330,960 0.12% 69,908,559 0.76% 139,817,118 3.23% 9,610,577 0.10% 19,221,154 0.44%	Shares Percent of Class Shares Percent of Class Shares 2,769,980 0.03% 5,539,960 0.13% 5,539,960 2,944,090 0.03% 5,888,180 0.14% 5,888,180 2,665,480 0.03% 5,330,960 0.12% 5,330,960 2,665,480 0.03% 5,330,960 0.12% 5,330,960 69,908,559 0.76% 139,817,118 3.23% 139,817,118 9,610,577 0.10% 19,221,154 0.44% 19,221,154

	Series B		Series D-B		Series I)-L
		Percent of		Percent of		Percent of
Beneficial Owner	Shares	Class	Shares	Class	Shares	Class
Max Michel Suberville	17,379,630	0.19%	34,759,260	0.80%	34,759,260	0.80%
Francisco José Calderón Rojas and José Fernando Calderón Rojas ⁽¹⁾	8,317,759	0.09%	16,635,518	0.38%	16,635,518	0.38%
Juan Guichard Michel	9,117,131	0.10%	18,234,262	0.42%	18,234,262	0.42%

(1) Shares beneficially owned through various family-controlled entities.

To our knowledge, no other director or officer is the beneficial owner of more than 1% of any class of our capital stock.

Board Practices

Our bylaws state that the board of directors will meet at least once every three months following the end of each quarter to discuss our operating results and the advancement in the achievement of strategic objectives. Our board of directors can also hold extraordinary meetings. See "Item 10. Additional Information—Bylaws."

Under our bylaws, directors serve one-year terms although they continue in office even after the term for which they were appointed ends for up to 30 calendar days, as set forth in article 24 of Mexican Securities Law. None of our directors or senior managers of our subsidiaries has service contracts providing for benefits upon termination of employment, other than post-retirement medical services plans and post-retirement pension plans for our senior managers on the same basis as our other employees.

Our board of directors is supported by committees, which are working groups that analyze issues and provide recommendations to the board of directors regarding their respective areas of focus. The executive officers interact periodically with the committees to address management issues. Each committee has a non-member secretary who attends meetings but is not a member of the committee. The following are the three committees of the board of directors, the members of which were elected at our AGM on March 19, 2015:

- Audit Committee. The Audit Committee is responsible for (1) reviewing the accuracy and integrity of quarterly and annual financial statements in accordance with accounting, internal control and auditing requirements, (2) the appointment, compensation, retention and oversight of the independent auditor, who reports directly to the Audit Committee and (3) identifying and following-up on contingencies and legal proceedings. The Audit Committee has implemented procedures for receiving, retaining and addressing complaints regarding accounting, internal control and auditing matters, including the submission of confidential, anonymous complaints from employees regarding questionable accounting or auditing matters. Pursuant to the Mexican Securities Law, the chairman of the audit committee is elected by the shareholders at the AGM. The Chairman of the Audit Committee submits a quarterly and an annual report to the board of directors of the Audit Committee's activities performed during the corresponding fiscal year, and the annual report is submitted at the AGM for approval. To carry out its duties, the Audit Committee may hire independent counsel and other advisors. As necessary, the company compensates the independent auditor and any outside advisor hired by the Audit Committee and provides funding for ordinary administrative expenses incurred by the Audit Committee in the course of its duties. The current Audit Committee members are: José Manuel Canal Hernando (Chairman and Financial Expert), Francisco Zambrano Rodríguez, Ernesto Cruz Velázquez de León and Alfonso González Migoya. Each member of the Audit Committee is an independent director, as required by the Mexican Securities Law and applicable U.S. Securities Laws and NYSE listing standards. The Secretary of the Audit Committee is José González Ornelas, head of FEMSA's internal audit department.
- Finance and Planning Committee. The Finance and Planning Committee's responsibilities include (1) evaluating the investment and financing policies proposed by the Chief Executive Officer; and (2) evaluating risk factors to which the corporation is exposed, as well as evaluating its management policies. The current Finance and Planning Committee members are: Ricardo Guajardo Touché (Chairman), Federico Reyes García, Robert E. Denham, Francisco Javier Fernández Carbajal and Alfredo Livas Cantú. The Secretary of the Finance and Planning Committee is Daniel Alberto Rodríguez Cofré.

• Corporate Practices Committee. The Corporate Practices Committee is responsible for preventing or reducing the risk of performing operations that could damage the value of our company or that benefit a particular group of shareholders. The committee may call a shareholders' meeting and include matters on the agenda for that meeting that it may deem appropriate, approve policies on the use of our company's assets or related party transactions, approve the compensation of the Chief Executive Officer and relevant officers and support our board of directors in the elaboration of reports on accounting practices. Pursuant to the Mexican Securities Law, the chairman of the Corporate Practice Committee is elected by the shareholders at the AGM. The Chairman of the Corporate Practices Committee submits a quarterly and an annual report to the board of directors of the Corporate Practices Committee's activities performed during the corresponding fiscal year, and the annual report is submitted at the AGM for approval. The members of the Corporate Practices Committee are: Alfredo Livas Cantú (Chairman), Robert E. Denham, Ricardo Saldívar Escajadillo and Moises Naim. Each member of the Corporate Practices Committee is an independent director. The Secretary of the Corporate Practices Committee is Daniel Alberto Rodríguez Cofré.

Employees

As of December 31, 2014, our headcount by geographic region was as follows: 170,109 in Mexico, 6,367 in Central America, 6,370 in Colombia, 7,768 in Venezuela, 23,093 in Brazil, 2,873 in Argentina, 7 in the United States, 8 in Ecuador, 144 in Peru and 1 in Chile. We include in headcount employees of third-party distributors and non-management store employees. The table below sets forth headcount for the years ended December 31, 2014, 2013 and 2012:

Headcount for the Year Ended December 31,

		2014			2013			2012	
	Non- Union	Union	Total	Non- Union	Union	Total	Non- Union	Union	Total
Sub-holding company:									
Coca-Cola FEMSA ⁽¹⁾	34,221	49,150	83,371	33,846	51,076	84,922	32,272	41,123	73,395
FEMSA Comercio ⁽²⁾	66,699	43,972	110,671	64,186	38,803	102,989	59,358	32,585	91,943
Other	10,896	11,802	22,698	9,424	10,322	19,746	9,371	7,551	16,922
Total	111,816	104,924	216,740	107,456	100,201	207,657	101,001	81,259	182,260

- (1) Includes employees of third-party distributors whom we do not consider to be our employees, amounting to 8,681, 7,837 and 9,309 in 2014, 2013 and 2012
- (2) Includes non-management store employees, whom we do not consider to be our employees, amounting to 51,585, 50,862 and 50,176 in 2014, 2013 and 2012.

As of December 31, 2014, our subsidiaries had entered into 508 collective bargaining or similar agreements with personnel employed at our operations. Each of the labor unions in Mexico is associated with one of eight different national Mexican labor organizations. In general, we have a good relationship with the labor unions throughout our operations, except for in Colombia, Venezuela and Guatemala which are or have been the subject of significant labor-related litigation. **See "Item 8. Financial Information—Legal Proceedings—Coca-Cola FEMSA."** The agreements applicable to our Mexican operations generally have an indefinite term and provide for an annual salary review and for review of other terms and conditions, such as fringe benefits, every two years.

The table below sets forth the number of collective bargaining agreements and unions for our employees:

Collective Bargaining Labor Agreements between Sub-holding Companies and Unions As of December 31, 2014

		2014
	Collective Bargaining	
Sub-holding Company	Agreements	Labor Unions
Coca-Cola FEMSA	238	114
FEMSA Comercio(1)	120	5
Others	150	46
Total	508	165

⁽¹⁾ Does not include non-management store employees, who are employed directly by each individual store.

ITEM 7. MAJOR SHAREHOLDERS AND RELATED PARTY TRANSACTIONS

Major Shareholders

The following table identifies each owner of more than 5% of any class of our shares known to the company as of March 19, 2015. Except as described below, we are not aware of any holder of more than 5% of any class of our shares. Only the Series B Shares have full voting rights under our bylaws.

Ownership of Capital Stock as of March 14, 2015

	Series B Shares(1)		Series D-B Shares ⁽²⁾		Series D-L Shares(3)		Total Shares
	Shares Owned	Percent of Class	Shares Owned	Percent of Class	Shares Owned	Percent of Class	of FEMSA Capital Stock
Shareholder							
Technical Committee and Trust Participants under the							
Voting Trust ⁽⁴⁾	6,922,159,485	74.86%	_		_	_	38.69%
William H. Gates III ⁽⁵⁾	278,873,490	3.02%	557,746,980	12.90%	557,746,980	12.90%	7.79%
Aberdeen Asset Management PLC ⁽⁶⁾	270,325,410	2.92%	540,650,820	12.51%	540,650,820	12.51%	7.55%

- (1) As of March 19, 2015, there were 2,161,177,770 Series B Shares outstanding.
- (2) As of March 19, 2015, there were 4,322,355,540 Series D-B Shares outstanding.
- 3) As of March 19, 2015, there were 4,322,355,540 Series D-L Shares outstanding.
- As a consequence of the voting trust's internal procedures, the following trust participants are deemed to have beneficial ownership with shared voting power over those same deposited shares: BBVA Bancomer, S.A., as Trustee under Trust No. F/25078-7 (controlled by Max Michel Suberville), J.P. Morgan Trust Company (New Zealand) Limited as Trustee under a trust (controlled by Paulina Garza Lagüera Gonda), Bárbara Garza Lagüera Gonda, Mariana Garza Lagüera Gonda, Eva Maria Garza Lagüera Gonda, Eva Gonda Rivera, Consuelo Garza Lagüera de Garza, Alfonso Garza Garza, Patricio Garza Garza, Juan Carlos Garza Garza, Eduardo Garza Garza, Eugenio Garza Garza, Alberto Bailleres González, Maria Teresa Gual Aspe de Bailleres, Inversiones Bursátiles Industriales, S.A. de C.V. (controlled by the Garza Lagüera family), Corbal, S.A. de C.V. (controlled by Alberto Bailleres González), Magdalena Michel de David, Alepage, S.A. (controlled by Consuelo Garza Lagüera de Garza), BBVA Bancomer, S.A. as Trustee under Trust No. F/29013-0 (controlled by the estate of José Calderón Ayala, late father of José Fernando Calderón Rojas), Max Michel Suberville, Max David Michel, Juan David Michel, Monique David de VanLathem, Renee Michel de Guichard, Magdalena Guichard Michel, Rene Guichard Michel, Miguel Guichard Michel, Graciano Guichard Michel, Juan Guichard Michel, Franca Servicios, S.A. de C.V. (controlled by the estate of José Calderón Ayala, late father of José Fernando Calderón Rojas), BBVA Bancomer, S.A., as Trustee under Trust No. F/29490-0 (controlled by Alberto, Susana and Cecilia Bailleres), BBVA Bancomer, S.A., as Trustee under Trust No. F/700005 (controlled by Renee Michel de Guichard).
- (5) Includes aggregate shares beneficially owned by Cascade Investments, LLC, over which William H. Gates III has sole voting and dispositive power.
- $(6) \hspace{0.5cm} As \hspace{0.1cm} reported \hspace{0.1cm} on \hspace{0.1cm} Schedule \hspace{0.1cm} 13F \hspace{0.1cm} filed \hspace{0.1cm} on \hspace{0.1cm} January \hspace{0.1cm} 13, \hspace{0.1cm} 2015 \hspace{0.1cm} by \hspace{0.1cm} Aberdeen \hspace{0.1cm} Asset \hspace{0.1cm} Management \hspace{0.1cm} PLC/UK.$

As of March 31, 2015, there were 48 holders of record of ADSs in the United States, which represented approximately 51.9% of our outstanding BD Units. Since a substantial number of ADSs are held in the name of nominees of the beneficial owners, including the nominee of The Depository Trust Company, the number of beneficial owners of ADSs is substantially greater than the number of record holders of these securities.

Related-Party Transactions

Voting Trust

The trust participants, who are our principal shareholders, agreed on May 6, 1998 to deposit a majority of their shares, which we refer to as the trust assets, of FEMSA into the voting trust, and later entered into an amended agreement on August 8, 2005, following the substitution by Banco Invex, S.A. as trustee to the voting trust, which agreement was subsequently renewed on March 15, 2013. The primary purpose of the voting trust is to permit the trust assets to be voted as a block, in accordance with the instructions of the technical committee of the voting trust. The trust participants are separated into seven trust groups and the technical committee is comprised of one representative appointed by each trust group. The number of B Units corresponding with each trust group (the proportional share of the shares deposited in the trust of such group) determines the number of votes that each trust representative has on the technical committee. Most matters are decided by a simple majority of the trust assets.

The trust participants agreed to certain transfer restrictions with respect to the trust assets. The trust is irrevocable, for a term that will conclude on January 17, 2020 (subject to additional five-year renewal terms), during which time, trust assets may be transferred by trust participants to spouses and immediate family members and, subject to certain conditions, to companies that are 100% owned by trust participants, which we refer to as the permitted transferees, provided in all cases that the transferee agrees to be bound by the terms of the voting trust. In the event that a trust participant wishes to sell part of its trust assets to someone other than a permitted transferee, the other trust participants have a right of first refusal to purchase the trust assets that the trust participant wishes to sell. If none of the trust participants elects to acquire the trust assets from the selling trust participant, the technical committee will have a right to nominate (subject to the approval of technical committee members representing 75% of the trust assets, excluding trust assets that are the subject of the sale) a purchaser for such trust assets. In the event that none of the trust participants or a nominated purchaser elects to acquire trust assets, the selling trust participant will have the right to sell the trust assets to a third-party on the same terms and conditions that were offered to the trust participants. Acquirors of trust assets will only be permitted to become parties to the voting trust upon the affirmative vote by the technical committee of at least 75% of the trust shares, which must include trust shares represented by at least three trust group representatives. In the event that a trust participant holding a majority of the trust assets elects to sell its trust assets, the other trust participants have "tag along" rights that will enable them to sell their trust assets to the acquiror of the selling trust participant's trust assets.

Because of their ownership of a majority of the Series B Shares, the trust participants may be deemed to control our company. Other than as a result of their ownership of the Series B Shares, the trust participants do not have any voting rights that are different from those of other shareholders.

Interest of Management in Certain Transactions

The following is a summary of the main transactions we have entered into with entities for which members of our board of directors or management serve as a member of the board of directors or management. Each of these transactions was entered into in the ordinary course of business, and we believe each is on terms comparable to those that could be obtained in arm's length negotiations with unaffiliated third parties. Under our bylaws, transactions entered with related parties not in the ordinary course of business are subject to the approval of our board of directors, subject to the prior opinion of the corporate practices committee.

José Antonio Fernández Carbajal, our Executive Chairman of the Board, serves as a member of the Heineken Holding Board and the Heineken Supervisory Board. Javier Astaburuaga Sanjines, our Vice President of Corporate Development, also serves on the Heineken Supervisory Board. We made purchases of beer and raw materials in the ordinary course of business from the Heineken Group in the amount of Ps. 11,013 million in 2012, Ps. 11,865 million in 2013 and Ps. 15,133 million in 2014. We also supplied logistics and administrative services to subsidiaries of Heineken for a total of Ps. 2,979 million in 2012, Ps. 2,412 million in 2013 and Ps. 3,544 million in 2014. As of the end of December 31, 2014, 2013 and 2012, our net balance due to Heineken amounted to Ps. 1,597, Ps. 1,885 and Ps. 1,477 million, respectively.

We, along with certain of our subsidiaries, regularly engage in financing and insurance coverage transactions, including entering into loans and bond offerings in the local capital markets, with subsidiaries of BBVA Bancomer, a financial services holding company of which Alberto Bailleres González, Ricardo Guajardo Touché, Carlos Salazar Lomelín and Arturo Fernández Pérez who are also directors or alternate directors of FEMSA, are directors, and for which José Manuel Canal Hernando, also a director of FEMSA, serves as Statutory Auditor. We made interest expense payments and fees paid to BBVA Bancomer in respect of these transactions of Ps. 99 million, Ps. 77 million and Ps. 205 million as of December 31, 2014, 2013 and 2012, respectively. The total amount due to BBVA Bancomer as of the end of December 31, 2014, 2013 and 2012 was Ps. 149 million, Ps. 1,080 million and Ps. 1,136 million, respectively, and we also had a receivable balance with BBVA Bancomer of Ps. 4,083 million, Ps. 2,357 million and Ps. 2,299 million, respectively, as of December 31, 2014, 2013 and 2012.

We regularly engage in the ordinary course of business in the hedging of our financing transactions on an arm's length basis with subsidiaries of Grupo Financiero Banamex, S.A. de C.V., or Grupo Financiero Banamex, a financial services holding company. Herman Harris Fleishman and Daniel Servitje Montull, who are members of the board of directors of Coca-Cola FEMSA, are also members of the regional board of directors of Grupo Financiero Banamex and members of the board of directors of Grupo Financiero Banamex, respectively. The interest expense and fees paid to Grupo Financiero Banamex for the year ended December 31, 2014 was Ps. 2 million and Coca-Cola FEMSA has no accounts payable to Grupo Financiero Banamex.

We maintain an insurance policy covering medical expenses for executives issued by GNP, an insurance company of which Alberto Bailleres González and Max Michel Suberville, who are also directors of FEMSA, and Juan Guichard Michel and Arturo Fernández Pérez, who are alternate directors of FEMSA, are directors. The aggregate amount of premiums paid under these policies was approximately Ps. 131 million, Ps. 67 million and Ps. 57 million in 2014, 2013 and 2012, respectively.

We, along with certain of our subsidiaries, spent Ps. 158 million, Ps. 92 million, Ps. 124 million in the ordinary course of business in 2014, 2013 and 2012, respectively, in publicity and advertisement purchased from Televisa, a media corporation in which our Executive Chairman of the Board, José Antonio Fernández Carbajal, one of our directors, Alberto Bailleres González, and two of our alternate directors, Alfonso de Angoitia Noriega and Enrique F. Senior Hernández, serve as directors.

Coca-Cola FEMSA, in its ordinary course of business, purchased Ps. 1,803 million, Ps. 1,814 million and Ps. 1,577 million in 2014, 2013 and 2012, respectively, in juices from subsidiaries of Jugos del Valle.

In October 2011, Coca-Cola FEMSA executed certain agreements with affiliates of Grupo Tampico to acquire specific products and services such as plastic cases, certain trucks and car brands, as well as auto parts, exclusively for the territories of Grupo Tampico. The agreements provide for certain preferences to be elected as suppliers in Coca-Cola FEMSA's suppliers' bidding processes.

FEMSA Comercio, in its ordinary course of business, purchased Ps. 3,674 million, Ps. 2,860 million and Ps. 2,394 million in 2014, 2013 and 2012, respectively, in baked goods and snacks for its stores from subsidiaries of Bimbo, of which Ricardo Guajardo Touché, one of FEMSA's directors, Arturo Fernández Pérez, one of FEMSA's alternate directors and Daniel Servitje Montull, one of Coca-Cola FEMSA's directors, are directors. FEMSA Comercio also purchased Ps. 780 million, Ps. 808 million and Ps. 408 million in 2014, 2013 and 2012, respectively, in juices from subsidiaries of Jugos del Valle.

José Antonio Fernández Carbajal, Eva Maria Garza Lagüera Gonda, Mariana Garza Lagüera Gonda, Bárbara Garza Lagüera Gonda, Ricardo Guajardo Touché, Carlos Salazar Lomelín, José Fernando Calderón Rojas, Alfonso Garza Garza, Alfonso González Migoya and Armando Garza Sada, who are directors or alternate directors of FEMSA, are also members of the board of directors of ITESM, which is a prestigious university system with headquarters in Monterrey, Mexico that routinely receives donations from FEMSA and its subsidiaries. For the years ended December 31, 2014, 2013 and 2011, donations to ITESM amounted to Ps. 42 million, Ps. 78 million and Ps. 109 million, respectively.

José Antonio Fernández Carbajal, Carlos Salazar Lomelín, Alfonso Garza Garza, Federico Reyes Garcia, and Javier Astaburuaga Sanjines, who are directors, alternate directors and senior officers of FEMSA, are also members of the board of directors of Fundación FEMSA, A.C., which is a social investment instrument for communities in Latin America. For the years ended December 31, 2013 and 2012, donations to Fundación FEMSA, A.C. amounted to Ps. 27 million and Ps. 864 million, respectively.

Business Transactions between Coca-Cola FEMSA, FEMSA and The Coca-Cola Company

Coca-Cola FEMSA regularly engages in transactions with The Coca-Cola Company and its affiliates. Coca-Cola FEMSA purchases all of its concentrate requirements for *Coca-Cola* trademark beverages from The Coca-Cola Company. Total costs charged to Coca-Cola FEMSA by The Coca-Cola Company for concentrates were approximately Ps. 28,084 million, Ps. 25,985 million and Ps. 23,886 million in 2014, 2013 and 2012, respectively. Coca-Cola FEMSA and The Coca-Cola Company pay and reimburse each other for marketing expenditures. The Coca-Cola Company also contributes to Coca-Cola FEMSA's coolers, bottles and case investment program. Coca-Cola FEMSA received contributions to its marketing expenses of Ps. 4,118 million, Ps. 4,206 million and Ps. 3,018 million in 2014, 2013 and 2012, respectively.

In December 2007 and May 2008, Coca-Cola FEMSA sold most of its proprietary brands to The Coca-Cola Company. The proprietary brands are licensed back to Coca-Cola FEMSA by The Coca-Cola Company pursuant to its bottler agreements. The December 2007 transaction was valued at US\$ 48 million and the May 2008 transaction was valued at US\$ 16 million. Revenues in prior years from the sale of proprietary brands were deferred and amortized against the related costs of future sales over the estimated sales period.

In Argentina, Coca-Cola FEMSA purchases plastic preforms, as well as returnable plastic bottles, at competitive prices from Andina Empaques S.A., a local subsidiary of Embotelladora Andina S.A., a bottler of The Coca-Cola Company with operations in Argentina, Chile, Brazil and Paraguay in which The Coca-Cola Company has a substantial interest, and other local suppliers. Coca-Cola FEMSA also acquires plastic preforms from Alpla Avellaneda S.A. and other suppliers.

In November 2007, Coca-Cola FEMSA together with The Coca-Cola Company acquired 100% of the shares of capital stock of Jugos del Valle, S.A.P.I. de C.V., or Jugos del Valle. Jugos del Valle sells fruit juice-based beverages and fruit derivatives. The business of Jugos del Valle in the United States was acquired and sold by The Coca-Cola Company. In 2008, Coca-Cola FEMSA, The Coca-Cola Company and all Mexican and Brazilian *Coca-Cola* bottlers entered into a joint business for the Mexican and Brazilian operations, respectively, of Jugos del Valle. Taking into account the participation held by Grupo Yoli, as of April 10, 2015, Coca-Cola FEMSA held an interest of 26.3% in the Mexican joint business. In August 2010, Coca-Cola FEMSA acquired from The Coca-Cola Company, along with other Brazilian Coca-Cola bottlers, Leão Alimentos, manufacturer and distributor of the *Matte Leão* tea brand. In January 2013, Coca-Cola FEMSA's Brazilian joint business of Jugos del Valle merged with Leão Alimentos. Taking into account Coca-Cola FEMSA's participation and the participations held by Companhia Fluminense and Spaipa, as of April 10, 2015, Coca-Cola FEMSA held a 24.4% indirect interest in the *Matte Leão* business in Brazil.

In February 2009, Coca-Cola FEMSA together with The Coca-Cola Company acquired the *Brisa* bottled water business in Colombia from Bavaria, S.A., a subsidiary of SABMiller plc. Coca-Cola FEMSA acquired the production assets and the distribution territory, and The Coca-Cola Company acquired the *Brisa* brand. Coca-Cola FEMSA and The Coca-Cola Company equally shared in paying the purchase price of US\$ 92 million. Following a transition period, in June 2009, Coca-Cola FEMSA started to sell and distribute the *Brisa* portfolio of products in Colombia.

In May 2009, Coca-Cola FEMSA completed a transaction to develop the Crystal trademark water business in Brazil with The Coca-Cola Company.

In March 2011, Coca-Cola FEMSA, together with The Coca-Cola Company and through Compañía Panameña de Bebidas, S.A.P.I. de C.V., acquired Estrella Azul, a Panamanian conglomerate that participates in the dairy and juice-based beverage categories in Panama. Coca-Cola FEMSA continues to develop this business with The Coca-Cola Company.

In March 2011, Coca-Cola FEMSA entered along with The Coca-Cola Company, through Compañía Panameña de Bebidas, S.A.P.I. de C.V., into several credit agreements, or the Credit Facilities, the proceeds of which were used to lend an aggregate amount of US\$ 112.3 million to Estrella Azul. Subject to certain events which could have led to an acceleration of payments, the principal balance of the Credit Facilities was payable in one installment on March 24, 2021. In March 2014, these Credit Facilities were paid in full.

In August 2012, Coca-Cola FEMSA acquired, through Jugos del Valle, an indirect participation in Santa Clara, a producer of milk and dairy products in Mexico. As of April 10, 2015, Coca-Cola FEMSA held an indirect participation of 26.3% in Santa Clara.

In January 2013, Coca-Cola FEMSA acquired together with The Coca-Cola Company a 51% non-controlling majority stake in CCFPI for US\$ 688.5 million (Ps. 8,904 million) in an all-cash transaction. Coca-Cola FEMSA has an option to acquire the remaining 49% stake in CCFPI at any time during the seven years following the closing date. Coca-Cola FEMSA also has a put option to sell its ownership in CCFPI to The Coca-Cola commencing on the fifth anniversary of the closing date and ending on the sixth anniversary of the closing date. Coca-Cola FEMSA currently manages the day-to-day operations of the business; however, during a four-year period ending January 25, 2017 the business plan and other operational decisions must be approved jointly with The Coca-Cola Company. Coca-Cola FEMSA currently recognizes the results of CCFPI using the equity method.

ITEM 8. FINANCIAL INFORMATION

Consolidated Financial Statements

See pages F-1 through F-174, incorporated herein by reference.

Dividend Policy

For a discussion of our dividend policy, See "Item 3. Key Information—Dividends" and "Item 10. Additional Information."

Legal Proceedings

We are party to various legal proceedings in the ordinary course of business. Other than as disclosed in this annual report, we are not currently involved in any litigation or arbitration proceeding, including any proceeding that is pending or threatened of which we are aware, which we believe will have, or has had, a material adverse effect on our company. Other legal proceedings that are pending against or involve us and our subsidiaries are incidental to the conduct of our and their business. We believe that the ultimate disposition of such other proceedings individually or on an aggregate basis will not have a material adverse effect on our consolidated financial condition or results.

Coca-Cola FEMSA

Mexico

Antitrust Matters

During 2000, the CFCE, motivated by complaints filed by PepsiCo and certain of its bottlers in Mexico, began an investigation of The Coca-Cola Company Export Corporation and the Mexican Coca-Cola bottlers for alleged monopolistic practices through exclusivity arrangements with certain retailers. Nine of our Mexican subsidiaries, including those acquired through our merger with Grupo Tampico, Grupo CIMSA and Grupo Fomento Queretano, are involved in this matter. After the corresponding legal proceedings in 2008, a Mexican Federal Court rendered an adverse judgment against three of our nine Mexican subsidiaries involved in the proceedings, upholding a fine of approximately Ps. 10.5 million imposed by the CFCE on each of the three subsidiaries and ordering the immediate suspension of such practices of alleged exclusivity arrangements and conditional dealings. On August 7, 2012, a Federal Court dismissed and denied an appeal that we filed on behalf of one of our subsidiaries after the merger with Grupo Fomento Queretano, which had received an adverse judgment. Coca-Cola FEMSA filed a motion for reconsideration on September 12, 2012, which was resolved on March 22, 2013 confirming the Ps. 10.5 million fine

imposed by the CFCE. With respect to the complaints against the remaining six subsidiaries, a favorable resolution was issued in the Mexican Federal Courts and, consequently, the CFCE withdrew the fines and ruled in favor of six of Coca-Cola FEMSA's subsidiaries on the grounds of insufficient evidence to prove individual and specific liability in the alleged antitrust violations.

In addition, among the companies involved in the 2000 complaint filed by PepsiCo and other bottlers in Mexico, were some of Coca-Cola FEMSA's less significant subsidiaries acquired with the Grupo Yoli merger. On June 30, 2005, the CFCE imposed a fine on one of Coca-Cola FEMSA's subsidiaries for approximately Ps. 10.5 million. A motion for reconsideration on this matter was filed on September 21, 2005, which was resolved by the CFCE confirming the original resolution on December 1, 2005. An *amparo* was filed against said resolution and a Federal Court issued a favorable resolution in our benefit. Both the CFCE and PepsiCo filed appeals against said resolution and a Circuit Court in Acapulco, Guerrero resolved to request the CFCE to issue a new resolution regarding the Ps. 10.5 million fine. The CFCE then fined Coca-Cola FEMSA's subsidiary again, for the same amount. A new *amparo* claim was filed against said resolution. On May 17, 2012, such new *amparo* claim was resolved, again in favor of one of Coca-Cola FEMSA's subsidiaries, requesting the CFCE to recalculate the amount of the fine. The CFCE maintained the amount of the fine in a new resolution which we challenged through a new *amparo* claim filed on July 31, 2013 before a District Judge in Acapulco, Guerrero and are still awaiting final resolution since the authorities have not been able to give notice to all parties of this new *amparo*.

In February 2009, the CFCE began a new investigation of alleged monopolistic practices filed by Ajemex, S.A. de C.V. consisting of sparkling beverage sales subject to exclusivity agreements and the granting of discounts and/or benefits in exchange for exclusivity arrangements with certain retailers. In December 2011, the CFCE closed this investigation on the grounds of insufficient evidence of monopolistic practices by The Coca-Cola Company and some of its bottlers. However, on February 9, 2012 the plaintiff appealed the decision of the CFCE. The CFCE confirmed its initial ruling. A Federal Circuit Court has ruled that the CFCE must examine evidence provided by a plaintiff for purposes of determining if bottlers complied with the resolution issued in 2005 in an investigation carried out by the CFCE. On January 23, 2015, The Coca-Cola Company and some of its bottlers provided to the CFCE evidence on this matter. On February 26, 2015, the CFCE ruled upon these proceedings in favor of The Coca-Cola Company and some of its bottlers. On April 6, 2015, Ajemex, S.A. de C.V. filed an *amparo* claim against said resolution and Coca-Cola FEMSA is still awaiting final resolution.

Significant Changes

Except as disclosed under "Recent Developments" in Item 5, no significant changes have occurred since the date of the annual financial statements included in this annual report.

ITEM 9. THE OFFER AND LISTING

Description of Securities

We have three series of capital stock, each with no par value:

- Series B Shares;
- · Series D-B Shares; and
- Series D-L Shares.

Series B Shares have full voting rights, and Series D-B and D-L Shares have limited voting rights. The shares of our company are not separable and may be transferred only in the following forms:

- B Units, consisting of five Series B Shares; and
- BD Units, consisting of one Series B Share, two Series D-B Shares and two Series D-L Shares.

At our AGM held on March 29, 2007, our shareholders approved a three-for-one stock split in respect all of our outstanding capital stock, which became effective in May 2007. Following the stock split, our total capital stock consists of 2,161,177,770 BD Units and 1,417,048,500 B Units. Our stock split also resulted in a three-for-one stock split of our ADSs. The stock-split was conducted on a pro-rata basis in respect of all holders of our shares and all ADS holders of record as of May 25, 2007, and the ratio of voting and non-voting shares was maintained, thereby preserving our ownership structure as it was prior to the stock-split.

On April 22, 2008, FEMSA shareholders approved a proposal to amend our bylaws in order to preserve the unit structure for our shares that has been in place since May 1998, and to maintain our existing share structure beyond May 11, 2008, absent further shareholder action.

Previously, our bylaws provided that on May 11, 2008, each Series D-B Share would automatically convert into one Series B Share with full voting rights, and each Series D-L Share would automatically convert into one Series L Share with limited voting rights. At that time:

- the BD Units and the B Units would cease to exist and the underlying Series B Shares and Series L Shares would be separate; and
- the Series B Shares and Series L Shares would be entitled to share equally in any dividend, and the dividend preferences of the Series D-B Shares and Series D-L Shares of 125% of any amount distributed in respect of each Series B Share existing prior to May 11, 2008, would be terminated.

However, following the April 22, 2008 shareholder approvals, these changes will no longer occur and instead our share and unit structure will remain unchanged, absent shareholder action, as follows:

- the BD Units and the B Units will continue to exist; and
- the dividend preferences of the Series D-B Shares and Series D-L Shares of 125% of any amount distributed in respect of each Series B Share will continue to exist

The following table sets forth information regarding our capital stock as of March 31, 2015:

		Percentage of	Percentage of Full Voting	
Class	Number	Capital	Rights	
Series B Shares (no par value)	9,246,420,270	51.68%	100%	
Series D-B Shares (no par value)	4,322,355,540	24.16%	0%	
Series D-L Shares (no par value)	4,322,355,540	24.16%	0%	
Total Shares	17,891,131,350	100%	100%	
Units				
BD Units	2,161,177,770	60.40%	23.47%	
B Units	1,417,048,500	39.60%	76.63%	
Total Units	3,578,226,270	100%	100%	

Trading Markets

Since May 11, 1998, ADSs representing BD Units have been listed on the NYSE, and the BD Units and the B Units have been listed on the Mexican Stock Exchange. Each ADS represents 10 BD Units deposited under the deposit agreement with the ADS depositary. As of March 31, 2015, approximately 51.9% of BD Units traded in the form of ADSs.

The NYSE trading symbol for the ADSs is "FMX" and the Mexican Stock Exchange trading symbols are "FEMSA UBD" for the BD Units and "FEMSA UB" for the B Units.

Fluctuations in the exchange rate between the Mexican peso and the U.S. dollar have affected the U.S. dollar equivalent of the Mexican peso price of our shares on the Mexican Stock Exchange and, consequently, have also affected the market price of our ADSs. See "Item 3. Key Information—Exchange Rate Information."

Trading on the Mexican Stock Exchange

The Mexican Stock Exchange, located in Mexico City, is the only stock exchange in Mexico. Founded in 1907, it is organized as a *sociedad anónima bursátil*. Trading on the Mexican Stock Exchange takes place principally through automated systems and is open between the hours of 9:30 a.m. and 4:00 p.m. Eastern Time, each business day. Trades in securities listed on the Mexican Stock Exchange can also be effected off the exchange. The Mexican Stock Exchange operates a system of automatic suspension of trading in shares of a particular issuer as a means of controlling excessive price volatility, but under current regulations this system does not apply to securities such as the BD Units that are directly or indirectly (for example, in the form of ADSs) quoted on a stock exchange (including for these purposes the NYSE) outside Mexico.

Settlement is effected three business days after a share transaction on the Mexican Stock Exchange. Deferred settlement, even by mutual agreement, is not permitted without the approval of the *Comisión Nacional Bancaria y de Valores*, or CNBV. Most securities traded on the Mexican Stock Exchange, including ours, are on deposit with *S.D. Indeval Instituto para el Depósito de Valores S.A. de C.V.*, which we refer to as Indeval, a privately owned securities depositary that acts as a clearinghouse for Mexican Stock Exchange transactions.

Price History

The following tables set forth, for the periods indicated, the reported high, low and closing sale prices and the average daily trading volumes for the B Units and BD Units on the Mexican Stock Exchange and the reported high, low and closing sale prices and the average daily trading volumes for the ADSs on the NYSE.

	B Units ⁽¹⁾			
	Nominal pesos			Average Daily Trading Volume
High ⁽²⁾	Low ⁽²⁾	Close(3)	Close US\$(4)	(Units)
57.99	44.00	57.9	4.68	1,629
81.00	50.00	78.05	5.59	1,500
99.00	75.00	99.00	7.65	6,004
121.80	99.00	117.00	9.50	1,046
126.00	102.00	115.23	8.87	5,266
120.00	107.00	114.00	8.67	4,260
111.00	102.00	106.00	8.09	74,261
106.90	103.00	106.00	8.12	1,286
110.00	104.00	104.00	8.02	3,650
116.00	109.00	112.00	8.34	1,956
125.00	109.00	122.50	8.31	1,525
116.00	103.00	115.00	8.53	2,436
125.00	116.50	125.00	8.99	966
122.50	120.00	122.50	8.31	644
126.00	123.00	125.00	8.33	982
129.50	121.00	128.99	8.56	2,059
131.50	130.50	131.49	8.63	1,832
131.50	121.00	131.49	8.63	1,775
	57.99 81.00 99.00 121.80 126.00 120.00 111.00 116.00 125.00 116.00 125.00 122.50 129.50 131.50	High(2) Low(2) 57.99 44.00 81.00 50.00 99.00 75.00 121.80 99.00 126.00 102.00 120.00 107.00 111.00 102.00 106.90 103.00 110.00 104.00 116.00 109.00 125.00 103.00 125.00 116.50 122.50 120.00 126.00 123.00 129.50 121.00 131.50 130.50	Nominal pesos High(2) Low(2) Close(3) 57.99 44.00 57.9 81.00 50.00 78.05 99.00 75.00 99.00 121.80 99.00 117.00 126.00 102.00 115.23 120.00 107.00 114.00 111.00 102.00 106.00 106.90 103.00 106.00 110.00 104.00 104.00 116.00 109.00 112.00 125.00 109.00 122.50 116.00 103.00 115.00 125.00 116.50 125.00 126.00 123.00 125.00 129.50 121.00 128.99 131.50 130.50 131.49	Nominal pesos High(2) Low(2) Close (3) Close US\$(4) 57.99 44.00 57.9 4.68 81.00 50.00 78.05 5.59 99.00 75.00 99.00 7.65 121.80 99.00 117.00 9.50 126.00 102.00 115.23 8.87 120.00 107.00 114.00 8.67 111.00 102.00 106.00 8.09 106.90 103.00 106.00 8.12 110.00 104.00 104.00 8.02 116.00 109.00 112.00 8.34 125.00 109.00 122.50 8.31 116.00 103.00 115.00 8.53 125.00 116.50 125.00 8.99 122.50 120.00 122.50 8.31 126.00 123.00 125.00 8.33 129.50 121.00 128.99 8.56 131.50 130.50

⁽¹⁾ The prices and average daily trading volume for the B Units were taken from Bloomberg and reflect our 3:1 stock split, which was effective May 25, 2007.

⁽²⁾ High and low closing prices for the periods presented.

⁽³⁾ Closing price on the last day of the periods presented.

⁽⁴⁾ Represents the translation from Mexican pesos to U.S. dollars of the closing price of the B Units on the last day of the periods presented based on the noon buying rate for the purchase of U.S. dollars, as reported by the U.S. Federal Reserve Board using the period-end exchange rate.

		BD Units ⁽¹⁾				
		Nominal pesos			Average Daily Trading Volume	
	High ⁽²⁾	Low ⁽²⁾	Close ⁽³⁾	Close US\$(4)	(Units)	
2010	71.21	53.22	69.32	5.60	3,177,203	
2011	97.80	64.01	97.02	6.95	2,709,323	
2012	130.64	88.64	129.31	9.99	2,135,503	
2013						
First Quarter	147.24	129.11	138.97	11.28	2,359,740	
Second Quarter	151.72	121.59	131.31	10.11	3,025,003	
Third Quarter	135.12	123.61	127.00	9.65	3,417,003	
Fourth Quarter	131.76	117.05	126.40	9.65	3,133,631	
2014						
First Quarter	126.17	109.62	121.61	9.31	3,063,251	
Second Quarter	129.52	118.34	121.59	9.38	2,771,898	
Third Quarter	129.65	121.11	123.63	9.21	2,403,749	
Fourth Quarter	134.71	117.39	130.88	8.87	2,290,740	
October	129.52	117.39	129.52	9.61	2,240,021	
November	134.71	128.37	132.76	9.54	2,142,217	
December	131.09	120.87	130.88	8.87	2,480,668	
2015						
January	132.63	123.68	125.19	8.34	2,344,006	
February	142.98	125.19	142.98	9.49	2,524,297	
March	143.54	135.30	143.11	9.39	2,742,988	
First Quarter	143.54	123.68	143.11	9.39	2,560,379	

⁽¹⁾ The prices and average daily trading volume for the BD Units were taken from Bloomberg and reflect our 3:1 stock split, which was effective May 25, 2007.

⁽²⁾ High and low closing prices for the periods presented.

⁽³⁾ Closing price on the last day of the periods presented.

⁽⁴⁾ Represents the translation from Mexican pesos to U.S. dollars of the closing price of the BD Units on the last day of the periods presented based on the noon buying rate for the purchase of U.S. dollars, as reported by the U.S. Federal Reserve Board using the period-end exchange rate.

		$\mathrm{ADSs}^{(1)}$		
		U.S. dollars		Average Daily Trading Volume
	High ⁽²⁾	Low ⁽²⁾	Close(3)	(ADSs)
2010	57.38	40.49	55.92	534,197
2011	73.00	52.67	69.71	553,338
2012	101.70	52.95	100.70	537,000
2013				
First Quarter	114.91	101.30	113.50	581,561
Second Quarter	124.96	91.41	103.19	698,259
Third Quarter	106.11	92.57	97.09	565,178
Fourth Quarter	100.23	88.66	97.87	571,771
2014				
First Quarter	96.94	82.59	93.24	658,259
Second Quarter	100.22	90.57	93.65	379,657
Third Quarter	100.26	92.03	92.05	301,778
Fourth Quarter	98.28	81.94	88.03	339,972
October	96.24	87.30	96.24	332,263
November	98.28	94.97	97.04	280,598
December	92.31	81.94	88.03	339,310
2015				
January	90.43	82.97	83.56	363,635
February	95.26	83.56	95.26	370,612
March	95.74	86.53	93.50	491,355
First Ouarter	95.74	82.97	93.50	426.634

⁽¹⁾ Each ADS is comprised of 10 BD Units. Prices and average daily trading volume were taken from Bloomberg and reflect our 3:1 stock split, which was effective May 25, 2007.

- (2) High and low closing prices for the periods presented.
- (3) Closing price on the last day of the periods presented.

ITEM 10. ADDITIONAL INFORMATION

Bylaws

The following is a summary of the material provisions of our bylaws and applicable Mexican law. Our bylaws were last amended on April 22, 2008. For a description of the provisions of our bylaws relating to our board of directors and executive officers, **See "Item 6. Directors, Senior Management and Employees."**

Organization and Registry

We are a sociedad anónima bursátil de capital variable organized in Mexico under the Ley General de Sociedades Mercantiles (Mexican General Corporations Law) and the Mexican Securities Law. We were incorporated in 1936 under the name Valores Industriales, S.A., as a sociedad anónima, and are currently named Fomento Económico Mexicano, S.A.B. de C.V. We are registered in the Registro Público de la Propiedad y del Comercio (Public Registry of Property and Commerce) of Monterrey, Nuevo León.

Voting Rights and Certain Minority Rights

Each Series B Share entitles its holder to one vote at any of our ordinary or extraordinary general shareholders meetings. Our bylaws state that the board of directors must be composed of no more than 21 members, at least 25% of whom must be independent. Holders of Series B Shares are entitled to elect at least 11 members of our board of directors. Holders of Series D Shares are entitled to elect five members of our board of directors. Our bylaws also contemplate that, should a conversion of the Series D-L Shares to Series L Shares occur pursuant to the vote of our Series D-B and Series D-L shareholders at special and extraordinary shareholders meetings, the holders of Series D-L shares (who would become holders of newly-issued Series L Shares) will be entitled to elect two members of the board of directors. None of our shares has cumulative voting rights, which is a right not regulated under Mexican law.

Under our bylaws, the holders of Series D Shares are entitled to vote at extraordinary shareholders meetings called to consider any of the following limited matters: (1) the transformation from one form of corporate organization to another, other than from a company with variable capital stock to a company without variable capital stock or vice versa, (2) any merger in which we are not the surviving entity or with other entities whose principal corporate purposes are different from those of our company or our subsidiaries, (3) change of our jurisdiction of incorporation, (4) dissolution and liquidation and (5) the cancellation of the registration of the Series D Shares or Series L Shares in the Mexican Stock Exchange or in any other foreign stock market where listed, except in the case of the conversion of these shares as provided for in our bylaws.

Holders of Series D Shares are also entitled to vote on the matters that they are expressly authorized to vote on by the Mexican Securities Law and at any extraordinary shareholders meeting called to consider any of the following matters:

- To approve a conversion of all of the outstanding Series D-B Shares and Series D-L Shares into Series B shares with full voting rights and Series L Shares with limited voting rights, respectively.
- To agree to the unbundling of their share Units.

This conversion and/or unbundling of shares would become effective two (2) years after the date on which the shareholders agreed to such conversion and/or unbundling.

Under Mexican law, holders of shares of any series are entitled to vote as a class in a special meeting governed by the same rules that apply to extraordinary shareholders meetings on any action that would have an effect on the rights of holders of shares of such series. There are no procedures for determining whether a particular proposed shareholder action requires a class vote, and Mexican law does not provide extensive guidance on the criteria to be applied in making such a determination.

The Mexican Securities Law, the Mexican General Corporations Law and our bylaws provide for certain minority shareholder protections. These minority protections include provisions that permit:

- holders of at least 10% of our outstanding capital stock entitled to vote, including in a limited or restricted manner, to require the chairman of the board of directors or of the Audit or Corporate Practices Committees to call a shareholders' meeting;
- holders of at least 5% of our outstanding capital stock, including limited or restricted vote, may bring an action for liabilities against our directors, the secretary of the board of directors or certain key officers;
- holders of at least 10% of our outstanding capital stock who are entitled to vote, including limited or restricted vote, at any shareholders meeting to request that resolutions with respect to any matter on which they considered they were not sufficiently informed be postponed;
- holders of 20% of our outstanding capital stock to oppose any resolution adopted at a shareholders meeting in which they are entitled to vote, including limited or restricted vote, and file a petition for a court order to suspend the resolution temporarily within 15 days following the adjournment of the meeting at which the action was taken, provided that (1) the challenged resolution violates Mexican law or our bylaws, (2) the opposing shareholders neither attended the meeting nor voted in favor of the challenged resolution and (3) the opposing shareholders deliver a bond to the court to secure payment of any damages that we may suffer as a result of suspending the resolution in the event that the court ultimately rules against the opposing shareholder; and
- holders of at least 10% of our outstanding capital stock who are entitled to vote, including limited or restricted vote, to appoint one member of our board of directors and one alternate member of our board of directors.

Shareholders Meetings

General shareholders meetings may be ordinary meetings or extraordinary meetings. Extraordinary meetings are those called to consider certain matters specified in Article 182 and 228 BIS of the Mexican General Corporations Law, Articles 53 and 108(II) of the Mexican Securities Law and in our bylaws. These matters include: amendments to our bylaws, liquidation, dissolution, merger, spin-off and transformation from one form of corporate organization to another, issuance of preferred stock and increases and reductions of the fixed portion of our capital stock. In addition, our bylaws require a general shareholders' extraordinary meeting to consider the cancellation of the registration of shares with the Mexican Registry of Securities, or RNV or with other foreign stock exchanges on which our shares may be listed, the amortization of distributable earnings into capital stock, and an increase in our capital stock in terms of the Mexican Securities Law. General meetings called to consider all other matters, including increases or decreases affecting the variable portion of our capital stock, are ordinary meetings. An ordinary meeting must be held at least once each year within the first four months following the end of the preceding fiscal year. Holders of BD Units or B Units are entitled to attend all shareholders meetings of the Series B Shares and Series D Shares and to vote on matters that are subject to the vote of holders of the underlying shares.

The quorum for an ordinary shareholders meeting on first call is more than 50% of the Series B Shares, and action may be taken by a majority of the Series B Shares represented at the meeting. If a quorum is not available, a second or subsequent meeting may be called and held by whatever number of Series B Shares is represented at the meeting, at which meeting action may be taken by a majority of the Series B Shares that are represented at the meeting.

The quorum for an extraordinary shareholders meeting is at least 75% of the shares entitled to vote at the meeting, and action may be taken by a vote of the majority of all the outstanding shares that are entitled to vote. If a quorum is not available, a second meeting may be called, at which the quorum will be the majority of the outstanding capital stock entitled to vote, and actions will be taken by holders of the majority of all the outstanding capital stock entitled to vote.

Shareholders meetings may be called by the board of directors, the audit committee or the corporate practices committee and, under certain circumstances, a Mexican court. Additionally, holders of 10% or more of our capital stock may require the chairman of the board of directors, or the chairman of the audit or corporate practices committees to call a shareholders meeting. A notice of meeting and an agenda must be published in the *Periódico Oficial del Estado de Nuevo León* (Official State Gazette of Nuevo León, or the Official State Gazette) or a newspaper of general distribution in Monterrey, Nuevo León, Mexico at least 15 days prior to the date set for the meeting. Notices must set forth the place, date and time of the meeting and the matters to be addressed and must be signed by whoever convened the meeting. Shareholders meetings will be deemed validly held and convened without a prior notice or publication only to the extent that all the shares representing our capital stock are fully represented. All relevant information relating to the shareholders meeting must be made available to shareholders starting on the date of publication of the notice involving such shareholders meeting. To attend a meeting, shareholders must deposit their shares with the company or with Indeval or an institution for the deposit of securities prior to the meeting as indicated in the notice. If entitled to attend a meeting, a shareholder may be represented by an attorney-in-fact.

In addition to the provisions of the Mexican General Corporations Law, the ordinary shareholders meeting shall be convened to approve any transaction that, in a fiscal year, represents 20% or more of the consolidated assets of the company as of the immediately prior quarter, whether such transaction is executed in one or several operations, to the extent that, according to the nature of such transactions, they may be deemed the same. All shareholders shall be entitled to vote on in such ordinary shareholders meeting, including those with limited or restricted voting rights.

Dividend Rights

At the AGM, the board of directors submits the financial statements of the company for the previous fiscal year, together with a report thereon by the board of directors. Once the holders of Series B Shares have approved the financial statements, they determine the allocation of our net profits for the preceding year. Mexican law requires the allocation of at least 5% of net profits to a legal reserve, which is not subsequently available for distribution, until the amount of the legal reserve equals 20% of our paid in capital stock. Thereafter, the holders of Series B Shares may determine and allocate a certain percentage of net profits to any general or special reserve, including a reserve for open-market purchases of our shares. The remainder of net profits is available for distribution in the form of dividends to the shareholders. Dividends may only be paid if net profits are sufficient to offset losses from prior fiscal years.

Our bylaws provide that dividends will be allocated among the shares outstanding and fully paid at the time a dividend is declared in such manner that each Series D-B Share and Series D-L Share receives 125% of the dividend distributed in respect of each Series B Share. Holders of Series D-B Shares and Series D-L Shares are entitled to this dividend premium in connection with all dividends paid by us.

Change in Capital

Our outstanding capital stock consists of both a fixed and a variable portion. The fixed portion of our capital stock may be increased or decreased only by an amendment of the bylaws adopted by an extraordinary shareholders meeting. The variable portion of our capital stock may be increased or decreased by resolution of an ordinary shareholders meeting. Capital increases and decreases must be recorded in our share registry and book of capital variations, if applicable.

A capital stock increase may be effected through the issuance of new shares for payment in cash or in kind, or by capitalization of indebtedness or of certain items of stockholders' equity. Treasury stock may only be sold pursuant to a public offering.

Any increase or decrease in our capital stock or any redemption or repurchase will be subject to the following limitations: (1) Series B Shares will always represent at least 51% of our outstanding capital stock and the Series D-L Shares and Series L Shares will never represent more than 25% of our outstanding capital stock; and (2) the Series D-B, Series D-L and Series L Shares will not exceed, in the aggregate, 49% of our outstanding capital stock.

Preemptive Rights

Under Mexican law, except in limited circumstances which are described below, in the event of an increase in our capital stock, a holder of record generally has the right to subscribe to shares of a series held by such holder sufficient to maintain such holder's existing proportionate holding of shares of that series. Preemptive rights must be exercised during a term fixed by the shareholders at the meeting declaring the capital increase, which term must last at least 15 days following the publication of notice of the capital increase in the Official State Gazette. As a result of applicable United States securities laws, holders of ADSs may be restricted in their ability to participate in the exercise of preemptive rights under the terms of the deposit agreement. Shares subject to a preemptive rights offering, with respect to which preemptive rights have not been exercised, may be sold by us to third parties on the same terms and conditions previously approved by the shareholders or the board of directors. Under Mexican law, preemptive rights cannot be waived in advance or be assigned, or be represented by an instrument that is negotiable separately from the corresponding shares.

Our bylaws provide that shareholders will not have preemptive rights to subscribe shares in the event of a capital stock increase or listing of treasury stock in any of the following events: (i) merger of the Company; (ii) conversion of obligations (conversion de obligaciones) in terms of the Mexican General Credit Instruments and Credit Operations Law (Ley General de Títulos y Operaciones de Crédito); (iii) public offering made according to the terms of articles 53, 56 and related provisions of the Mexican Securities Law; and (iv) capital increase made through the payment in kind of the issued shares or through the cancellation of debt of the Company.

Limitations on Share Ownership

Ownership by non-Mexican nationals of shares of Mexican companies is regulated by the Foreign Investment Law and its regulations. The Foreign Investment Commission is responsible for the administration of the Foreign Investment Law and its regulations.

As a general rule, the Foreign Investment Law allows foreign holdings of up to 100% of the capital stock of Mexican companies, except for those companies engaged in certain specified restricted industries. The Foreign Investment Law and its regulations require that Mexican shareholders retain the power to determine the administrative control and the management of corporations in industries in which special restrictions on foreign holdings are applicable. Foreign investment in our shares is not limited under either the Foreign Investment Law or its regulations.

Management of the Company

Management of the company is entrusted to the board of directors and also to the chief executive officer, who is required to follow the strategies, policies and guidelines approved by the board of directors and the authority, obligations and duties expressly authorized in the Mexican Securities Law.

At least 25% of the members of the board of directors shall be independent. Independence of the members of the board of directors is determined by the shareholders meeting, subject to the CNBV's challenge of such determination. In the performance of its responsibilities, the board of directors will be supported by a corporate practices committee and an audit committee. The corporate practices committee and the audit committee consist solely of independent directors. Each committee is formed by at least three board members appointed by the shareholders or by the board of directors. The chairmen of said committees are appointed (taking into consideration their experience, capacity and professional prestige) and removed exclusively by a vote in a shareholders meeting.

Surveillance

Surveillance of the company is entrusted to the board of directors, which shall be supported in the performance of these functions by the corporate practices committee, the audit committee and our external auditor. The external auditor may be invited to attend board of directors meetings as an observer, with a right to participate but without voting rights.

Authority of the Board of Directors

The board of directors is our legal representative and is authorized to take any action in connection with our operations not expressly reserved to our shareholders. Pursuant to the Mexican Securities Law, the board of directors must approve, *observing at all moments their duty of care and duty of loyalty*, among other matters:

- any transactions to be entered into with related parties which are deemed to be outside the ordinary course of our business;
- significant asset transfers or acquisitions;
- material guarantees or collateral;
- · internal policies; and
- other material transactions.

Meetings of the board of directors are validly convened and held if a majority of the members are present. Resolutions passed at these meetings will be valid if approved by a majority of members of the board of directors are present at the meeting. If required, the chairman of the board of directors may cast a tie-breaking vote.

Redemption

We may redeem part of our shares for cancellation with distributable earnings pursuant to a decision of an extraordinary shareholders meeting. Only shares subscribed and fully paid for may be redeemed. Any shares intended to be redeemed shall be purchased on the Mexican Stock Exchange in accordance with the Mexican

General Corporations Law and the Mexican Securities Law. No shares will be redeemed, if as a consequence of such redemption, the Series D and Series L Shares in the aggregate exceed the percentages permitted by our bylaws or if any such redemption will reduce our fixed capital below its minimum.

Repurchase of Shares

According to our bylaws, subject to the provisions of the Mexican Securities Law and under rules promulgated by the CNBV, we may repurchase our shares at any time at the then prevailing market price. The maximum amount available for repurchase of our shares must be approved at the AGM. The economic and voting rights corresponding to such repurchased shares may not be exercised while our company owns the shares.

In accordance with the Mexican Securities Law, our subsidiaries may not purchase, directly or indirectly, shares of our capital stock or any security that represents such shares.

Forfeiture of Shares

As required by Mexican law, our bylaws provide that non-Mexican holders of BD Units, B Units or shares (1) are considered to be Mexican with respect to such shares that they acquire or hold and (2) may not invoke the protection of their own governments in respect of the investment represented by those shares. Failure to comply with our bylaws may result in a penalty of forfeiture of a shareholder's capital stock in favor of the Mexican state. In the opinion of Carlos Eduardo Aldrete Ancira, our general counsel, under this provision, a non-Mexican shareholder (including a non-Mexican holder of ADSs) is deemed to have agreed not to invoke the protection of its own government by asking such government to interpose a diplomatic claim against the Mexican state with respect to its rights as a shareholder, but is not deemed to have waived any other rights it may have, including any rights under the United States securities laws, with respect to its investment in our company. If a shareholder should invoke governmental protection in violation of this agreement, its shares could be forfeited to the Mexican state.

Duration

The bylaws provide that the duration of our company is 99 years, commencing on May 30, 1936, unless extended by a resolution of an extraordinary shareholders meeting.

Appraisal Rights

Whenever the shareholders approve a change of corporate purpose, change of jurisdiction of incorporation or the transformation from one form of corporate organization to another, any shareholder entitled to vote on such change that has voted against it, may withdraw as a shareholder of our company and have its shares redeemed by FEMSA at a price per share calculated as specified under applicable Mexican law, provided that it exercises its right within 15 days following the adjournment of the meeting at which the change was approved. Under Mexican law, the amount which a withdrawing shareholder is entitled to receive is equal to its proportionate interest in our capital stock or according to our most recent balance sheet approved by an ordinary general shareholders meeting.

Delisting of Shares

In the event of a cancellation of the registration of any of our shares with the RNV, whether by order of the CNBV or at our request with the prior consent of 95% of the holders of our outstanding capital stock, our bylaws and the new Mexican Securities Law require us to make a public offer to acquire these shares prior to their cancellation.

Liquidation

Upon the dissolution of our company, one or more liquidators must be appointed by an extraordinary general meeting of the shareholders to wind up its affairs. All fully paid and outstanding shares of capital stock will be entitled to participate equally in any distribution upon liquidation.

Actions Against Directors

Shareholders (including holders of Series D-B and Series D-L Shares) representing, in the aggregate, not less than 5% of our capital stock may directly bring an action against directors.

In the event of actions derived from any breach of the duty of care and the duty of loyalty, liability is exclusively in favor of the company. The Mexican Securities Law establishes that liability may be imposed on the members and the secretary of the board of directors, as well as to the relevant officers.

Notwithstanding, the Mexican Securities Law provides that the members of the board of directors will not incur, individually or jointly, liability for damages and losses caused to the company, when their acts were made in good faith, in any of the following events (1) the directors complied with the requirements of the Mexican Securities Law and with the company's bylaws, (2) the decision making or voting was based on information provided by the relevant officers, the external auditor or the independent experts, whose capacity and credibility do not offer reasonable doubt; (3) the negative economic effects could not have been foreseen, based on the information available; and (4) they comply with the resolutions of the shareholders' meeting when such resolutions comply with applicable law.

Fiduciary Duties—Duty of Care

The Mexican Securities Law provides that the directors shall act in good faith and in our best interest and in the best interest of our subsidiaries. In order to fulfill its duty, the board of directors may:

- request information about us or our subsidiaries that is reasonably necessary to fulfill its duties;
- require our officers and certain other persons, including the external auditors, to appear at board of directors' meetings to report to the board of directors;
- postpone board of directors' meetings for up to three days when a director has not been given sufficient notice of the meeting or in the event that a director has not been provided with the information provided to the other directors; and
- require a matter be discussed and voted upon by the full board of directors in the presence of the secretary of the board of directors.

Our directors may be liable for damages for failing to comply their duty of care if such failure causes economic damage to us or our subsidiaries and the director (1) failed to attend, board of directors' or committee meetings and as a result of, such failure, the board of directors was unable to take action, unless such absence is approved by the shareholders meeting, (2) failed to disclose to the board of directors or the committees material information necessary for the board of directors to reach a decision, unless legally or contractually prohibited from doing so in order to maintain confidentiality, and (3) failed to comply with the duties imposed by the Mexican Securities Law or our bylaws.

Fiduciary Duties—Duty of Loyalty

The Mexican Securities Law provides that the directors and secretary of the board of directors shall keep confidential any non-public information and matters about which they have knowledge as a result of their position. Also, directors should abstain from participating, attending or voting at meetings related to matters where they have a conflict of interest.

The directors and secretary of the board of directors will be deemed to have violated the duty of loyalty, and will be liable for damages, when they obtain an economic benefit by virtue of their position. Further, the directors will fail to comply with their duty of loyalty if they:

- vote at a board of directors' meeting or take any action on a matter involving our assets where there is a conflict of interest;
- fail to disclose a conflict of interest during a board of directors' meeting;
- enter into a voting arrangement to support a particular shareholder or group of shareholders against the other shareholders;
- approve of transactions without complying with the requirements of the Mexican Securities Law;
- use company property in violation of the policies approved by the board of directors;
- unlawfully use material non-public information; and
- usurp a corporate opportunity for their own benefit or the benefit of third parties, without the prior approval of the board of directors.

Limited Liability of Shareholders

The liability of shareholders for our company's losses is limited to their shareholdings in our company.

Taxation

The following summary contains a description of certain U.S. federal income and Mexican federal tax consequences of the purchase, ownership and disposition of our ADSs by a holder that is a citizen or resident of the United States, a U.S. domestic corporation or a person or entity that otherwise will be subject to U.S. federal income tax on a net income basis in respect of our ADSs, whom we refer to as a U.S. holder, but it does not purport to be a description of all of the possible tax considerations that may be relevant to a decision to purchase, hold or dispose of ADSs. In particular, this discussion does not address all Mexican or U.S. federal income tax considerations that may be relevant to a particular investor, nor does it address the special tax rules applicable to certain categories of investors, such as banks, dealers, traders who elect to mark to market, tax-exempt entities, insurance companies, certain short-term holders of ADSs or investors who hold our ADSs as part of a hedge, straddle, conversion or integrated transaction, partnerships that hold ADSs, or partners therein, or investors who have a "functional currency" other than the U.S. dollar. This summary deals only with U.S. holders that will hold our ADSs as capital assets and does not address the tax treatment of a U.S. holder that owns or is treated as owning 10% or more of the voting shares (including ADSs) of the company.

This summary is based upon the federal tax laws of the United States and Mexico as in effect on the date of this annual report, including the provisions of the income tax treaty between the United States and Mexico which we refer to as the Tax Treaty, which are subject to change. The summary does not address any tax consequences under the laws of any state or locality of Mexico or the United States or the laws of any taxing jurisdiction other than the federal laws of Mexico and the United States. Holders of our ADSs should consult their tax advisors as to the U.S., Mexican or other tax consequences of the purchase, ownership and disposition of ADSs, including, in particular, the effect of any foreign, state or local tax laws.

Mexican Taxation

For purposes of this summary, the term "non-resident holder" means a holder that is not a resident of Mexico for tax purposes and that does not hold our ADSs in connection with the conduct of a trade or business through a permanent establishment for tax purposes in Mexico. For purposes of Mexican taxation, an individual is a resident of Mexico if he or she has established his or her home in Mexico, or if he or she has another home outside Mexico, but his or her *Centro de Intereses Vitales* (Center of Vital Interests) (as defined in the Mexican Tax Code) is located in Mexico and, among other circumstances, more than 50% of that person's total income during a calendar year comes from within Mexico. A legal entity is a resident of Mexico if it has either its principal place of business or its place of effective management in Mexico. A Mexican citizen is presumed to be a resident of Mexico unless he or she can demonstrate that the contrary is true. If a legal entity or an individual is deemed to have a permanent establishment in Mexico for tax purposes, all income attributable to the permanent establishment will be subject to Mexican taxes, in accordance with applicable tax laws.

Taxation of Dividends. Under Mexican income tax law, dividends, either in cash or in kind, paid with respect to our shares represented by our ADSs are not subject to Mexican withholding tax if such dividends were distributed from the net taxable profits generated before 2014. Dividends distributed from the net taxable profits generated after or during 2014 will be subject to Mexican withholding tax at a rate of 10%. See "Item 4. Information on the Company—Regulatory Matters—Mexican Tax Reform."

Taxation of Dispositions of ADSs. Gains from the sale or disposition of ADSs by non-resident holders will not be subject to Mexican tax, if the disposition is carried out through a stock exchange recognized under applicable Mexican tax law and the transferor is resident of a country with which Mexico has entered into a tax treaty for the avoidance of double taxation; if the transferor is not a resident of such a country, the gain will be taxable at the rate of 10%, in which case the tax will be withheld by the financial intermediary.

In compliance with certain requirements, gains on the sale or other disposition of ADSs made in circumstances different from those set forth in the prior paragraph generally would be subject to Mexican tax, at the general rate of 25% of the gross income, regardless of the nationality or residence of the transferor. However, under the Tax Treaty, a holder that is eligible to claim the benefits of the Tax Treaty will be exempt from Mexican tax on gains realized on a sale or other disposition of our ADSs in a transaction that is not carried out through the Mexican Stock Exchange or other approved securities markets, so long as the holder did not own, directly or indirectly, 25% or more of our outstanding capital stock (including shares represented by our ADSs) within the 12-month period preceding such sale or other disposition. Deposits of shares in exchange for ADSs and withdrawals of shares in exchange for our ADSs will not give rise to Mexican tax.

Other Mexican Taxes. There are no Mexican inheritance, gift, succession or value added taxes applicable to the ownership, transfer, exchange or disposition of our ADSs. There are no Mexican stamp, issue, registration or similar taxes or duties payable by holders of our ADSs.

United States Taxation

Taxation of Dividends. The gross amount of any dividends paid with respect to our shares represented by our ADSs generally will be included in the gross income of a U.S. holder as foreign source dividend income on the day on which the dividends are received by the ADS depositary and will not be eligible for the dividends received deduction allowed to corporations under the Internal Revenue Code of 1986, as amended. Dividends, which will be paid in Mexican pesos, will be includible in the income of a U.S. holder in a U.S. dollar amount calculated, in general, by reference to the exchange rate in effect on the date that they are received by the ADS depositary (regardless of whether such Mexican pesos are in fact converted into U.S. dollars on such date). If such dividends are converted into U.S. dollars on the date of receipt, a U.S. holder generally should not be required to recognize foreign currency gain or loss in respect of the dividends. U.S. holders should consult their tax advisors regarding the treatment of the foreign currency gain or loss, if any, on any Mexican pesos received that are converted into U.S. dollars on a date subsequent to the date of receipt. Subject to certain exceptions for short-term and hedged positions, the U.S. dollar amount of dividends received by an individual U.S. holder in respect of the ADSs is subject to taxation at the reduced rate applicable to long-term capital gains if the dividends are "qualified dividends." Dividends paid on the ADSs will be treated as qualified dividends if (1) we are eligible for the benefits of a comprehensive income tax treaty with the United States that the Internal Revenue Service has approved for the purposes of the qualified dividend rules, or the dividends are paid with respect to ADSs that are "readily tradable on an established U.S. securities market" and (2) we were not, in the year prior to the year in which the dividend was paid, and are not, in the year in which the dividend is paid, a passive foreign investment company. The income tax treaty between Mexico and the United States has been approved for the purposes of the qualified dividend rules. The ADSs are listed on the NYSE, and will qualify as readily tradable on an established securities market in the United States so long as they are so listed. Based on our audited consolidated financial statements and relevant market and shareholder data, we believe that we were not treated as a passive foreign investment company for U.S. federal income tax purposes with respect to our 2014 taxable year. In addition, based on our audited consolidated financial statements and our current expectations regarding the value and nature of our assets, the sources and nature of our income, and relevant market and shareholder data, we do not anticipate becoming a passive foreign investment company for our 2015 taxable year. Dividends generally will constitute foreign source "passive income" for U.S. foreign tax credit purposes.

Distributions to holders of additional shares with respect to our ADSs that are made as part of a pro rata distribution to all of our shareholders generally will not be subject to U.S. federal income tax.

A holder of ADSs that is, with respect to the United States, a foreign corporation or non-U.S. holder generally will not be subject to U.S. federal income or withholding tax on dividends received on ADSs unless such income is effectively connected with the conduct by the non-U.S. holder of a trade or business in the United States.

Taxation of Capital Gains. A gain or loss realized by a U.S. holder on the sale or other taxable disposition of ADSs will be subject to U.S. federal income taxation as a capital gain or loss in an amount equal to the difference between the amount realized on the disposition and such U.S. holder's tax basis in the ADSs (each calculated in dollars). Any such gain or loss will be a long-term capital gain or loss if the ADSs were held for more than one year on the date of such sale. Any long-term capital gain recognized by a U.S. holder that is an individual is subject to a reduced rate of federal income taxation. The deduction of capital losses is subject to limitations for U.S. federal income tax purposes. Deposits and withdrawals of shares by U.S. holders in exchange for ADSs will not result in the realization of gains or losses for U.S. federal income tax purposes.

Any gain realized by a U.S. holder on the sale or other disposition of ADSs generally will be treated as U.S. source income for U.S. foreign tax credit purposes.

A non-U.S. holder of ADSs will not be subject to U.S. federal income or withholding tax on any gain realized on the sale of ADSs, unless (1) such gain is effectively connected with the conduct by the non-U.S. holder of a trade or business in the United States, or (2) in the case of a gain realized by an individual non-U.S. holder, the non-U.S. holder is present in the United States for 183 days or more in the taxable year of the sale and certain other conditions are met.

United States Backup Withholding and Information Reporting. A U.S. holder of ADSs may, under certain circumstances, be subject to "information reporting" and "backup withholding" with respect to certain payments to such U.S. holder, such as dividends, interest or the proceeds of a sale or disposition of ADSs, unless such holder (1) is a corporation or comes within certain exempt categories, and demonstrates this fact when so required, or (2) in the case of backup withholding, provides a correct taxpayer identification number, certifies that it is not subject to backup withholding and otherwise complies with applicable requirements of the backup withholding rules. Any amount withheld under these rules does not constitute a separate tax and will be creditable against the holder's U.S. federal income tax liability. While non-U.S. holders generally are exempt from information reporting and backup withholding, a non-U.S. holder may, in certain circumstances, be required to comply with certain information and identification procedures in order to prove this exemption.

Material Contracts

We and our subsidiaries are parties to a variety of material agreements with third parties, including shareholders' agreements, supply agreements and purchase and service agreements. Set forth below are summaries of the material terms of such agreements. The actual agreements have either been filed as exhibits to, or incorporated by reference in, this annual report. **See "Item 19. Exhibits."**

Material Contracts Relating to Coca-Cola FEMSA

Shareholders Agreement

Coca-Cola FEMSA operates pursuant to a shareholders agreement among our company and The Coca-Cola Company and certain of its subsidiaries. This agreement, together with Coca-Cola FEMSA's bylaws, sets forth the basic rules under which Coca-Cola FEMSA operates.

In February 2010, Coca-Cola FEMSA's main shareholders, FEMSA and The Coca-Cola Company, amended the shareholders agreement, and Coca-Cola FEMSA's bylaws were amended accordingly. The amendment mainly related to changes in the voting requirements for decisions on: (1) ordinary operations within an annual business plan and (2) appointment of the chief executive officer and all officers reporting to him, all of which now may be taken by the board of directors by simple majority voting. Also, the amendment provided that payment of dividends, up to an amount equivalent to 20% of the preceding years' retained earnings, may be approved by a simple majority of the shareholders. Any decision on extraordinary matters, as they are defined in Coca-Cola FEMSA's bylaws and which include, among other things, any new business acquisition, business combinations, or any change in the existing line of business, shall require the approval of the majority of the members of the board of directors, with the vote of two of the members appointed by The Coca-Cola Company. Also, any decision related to such extraordinary matters or any payment of dividends above 20% of the preceding years' retained earnings shall require the approval of a majority of the shareholders of Coca-Cola FEMSA's Series A and Series D Shares voting together as a single class.

Under Coca-Cola FEMSA's bylaws and shareholders agreement, its Series A Shares and Series D Shares are the only shares with full voting rights and, therefore, control actions by its shareholders. The shareholders agreement also sets forth the principal shareholders' understanding as to the effect of adverse actions of The Coca-Cola Company under the bottler agreements. Coca-Cola FEMSA's bylaws and shareholders agreement provide that a majority of the directors appointed by the holders of its Series A Shares, upon making a reasonable, good faith determination that any action of The Coca-Cola Company under any bottler agreement between The Coca-Cola Company and Coca-Cola FEMSA or any of its subsidiaries is materially adverse to Coca-Cola FEMSA's business interests and that The Coca-Cola Company has failed to cure such action within 60 days of notice, may declare a "simple majority period", as defined in Coca-Cola FEMSA's bylaws, at any time within 90 days after giving notice.

During the simple majority period certain decisions, namely the approval of material changes in Coca-Cola FEMSA's business plans, the introduction of a new, or termination of an existing, line of business, and related party transactions outside the ordinary course of business, to the extent the presence and approval of at least two Coca-Cola FEMSA Series D directors would otherwise be required, can be made by a simple majority vote of its entire board of directors, without requiring the presence or approval of any Coca-Cola FEMSA Series D director. A majority of the Coca-Cola FEMSA Series A directors may terminate a simple majority period but, once having done so, cannot declare another simple majority period for one year after the termination. If a simple majority period persists for one year or more, the provisions of the shareholders agreement for resolution of irreconcilable differences may be triggered, with the consequences outlined in the following paragraph.

In addition to the rights of first refusal provided for in Coca-Cola FEMSA's bylaws regarding proposed transfers of its Series A Shares or Series D Shares, the shareholders agreement contemplates three circumstances under which one principal shareholder may purchase the interest of the other in Coca-Cola FEMSA: (1) a change in control in a principal shareholder; (2) the existence of irreconcilable differences between the principal shareholders; or (3) the occurrence of certain specified events of default.

In the event that (1) one of the principal shareholders buys the other's interest in Coca-Cola FEMSA in any of the circumstances described above or (2) the ownership of Coca-Cola FEMSA's shares of capital stock other than the Series L Shares of the subsidiaries of The Coca-Cola Company or FEMSA is reduced below 20% and upon the request of the shareholder whose interest is not so reduced, the shareholders agreement requires that Coca-Cola FEMSA's bylaws be amended to eliminate all share transfer restrictions and all special-majority voting and quorum requirements, after which the shareholders agreement would terminate

The shareholders agreement also contains provisions relating to the principal shareholders' understanding as to Coca-Cola FEMSA's growth. It states that it is The Coca-Cola Company's intention that Coca-Cola FEMSA will be viewed as one of a small number of its "anchor" bottlers in Latin America. In particular, the parties agree that it is desirable that Coca-Cola FEMSA expands by acquiring additional bottler territories in Mexico and other Latin American countries in the event any become available through horizontal growth. In addition, The Coca-Cola Company has agreed, subject to a number of conditions, that if it obtains ownership of a bottler territory that fits with Coca-Cola FEMSA's operations, it will give Coca-Cola FEMSA the option to acquire such territory. The Coca-Cola Company has also agreed to support prudent and sound modifications to Coca-Cola FEMSA's capital structure to support horizontal growth. The Coca-Cola Company's agreement as to horizontal growth expires upon either the elimination of the super-majority voting requirements described above or The Coca-Cola Company's election to terminate the agreement as a result of a default.

The Coca-Cola Memorandum

In connection with the acquisition of Panamco, in 2003, Coca-Cola FEMSA established certain understandings primarily relating to operational and business issues with both The Coca-Cola Company and our company that were memorialized in writing prior to completion of the acquisition. Although the memorandum has not been amended, Coca-Cola FEMSA continues to develop its relationship with The Coca-Cola Company (through, *inter alia*, acquisitions and taking on new product categories), and Coca-Cola FEMSA therefore believes that the memorandum should be interpreted in the context of subsequent events, some of which have been noted in the description below. The principal terms are as follows:

- The shareholder arrangements between our company and The Coca-Cola Company and certain of its subsidiaries will continue in place. On February 1, 2010, FEMSA amended its shareholders agreement with The Coca-Cola Company. See "—Shareholders Agreement."
- We will continue to consolidate Coca-Cola FEMSA's financial results under IFRS.
- The Coca-Cola Company and our company will continue to discuss in good faith the possibility of implementing changes to Coca-Cola FEMSA's capital structure in the future.

- There will be no changes in concentrate pricing or marketing support by The Coca-Cola Company up to May 2004. After such time, The Coca-Cola Company obtained complete discretion to implement any changes with respect to these matters, but any decision in this regard will be discussed with Coca-Cola FEMSA and will take Coca-Cola FEMSA's operating condition into consideration.
- The Coca-Cola Company may require the establishment of a different long-term strategy for Brazil. If, after taking into account our performance in Brazil, The Coca-Cola Company does not consider us to be part of this long-term strategic solution for Brazil, then we will sell our Brazilian franchise to The Coca-Cola Company or its designee at fair market value. Fair market value would be determined by independent investment bankers retained by each party at their own expense pursuant to specified procedures. Coca-Cola FEMSA currently believes the likelihood of this term applying is remote.
- We, The Coca-Cola Company and Coca-Cola FEMSA will meet to discuss the optimal Latin American territorial configuration for the Coca-Cola bottler system. During these meetings, Coca-Cola FEMSA will consider all possible combinations and any asset swap transactions that may arise from these discussions. In addition, Coca-Cola FEMSA will entertain any potential combination as long as it is strategically sound and done at fair market value.
- Coca-Cola FEMSA would like to keep open strategic alternatives that relate to the integration of sparkling beverages and beer. The Coca-Cola Company, our company and Coca-Cola FEMSA would explore these alternatives on a market-by-market basis at the appropriate time.
- Coca-Cola FEMSA may be entering some markets where significant infrastructure investment may be required. The Coca-Cola Company and our company will conduct a joint study that will outline strategies for these markets, as well as the investment levels required to execute these strategies. Subsequently, it is intended that our company and The Coca-Cola Company will reach an agreement on the level of funding to be provided by each of the partners. The parties intend that this allocation of funding responsibilities would not be overly burdensome for either partner.

Cooperation Framework with The Coca-Cola Company

In September 2006, Coca-Cola FEMSA and The Coca-Cola Company reached a comprehensive cooperation framework for a new stage of collaboration going forward. This new framework includes the main aspects of Coca-Cola FEMSA's relationship with The Coca-Cola Company and defines the terms for the new collaborative business model. The framework is structured around three main objectives, which have been implemented as outlined below.

- Sustainable growth of sparkling beverages, still beverages and waters: Together with The Coca-Cola Company, Coca-Cola FEMSA has defined a platform to jointly pursue incremental growth in the sparkling beverage category, as well as accelerated development of still beverages and waters across Latin America. To this end, The Coca-Cola Company will provide a relevant portion of the funds derived from the concentrate increase for marketing support of the entire portfolio. In addition, the framework contemplates a new, all-encompassing business model for the development, organically and through acquisitions, of still beverages and waters that further aligns Coca-Cola FEMSA's and The Coca-Cola Company's objectives and should contribute to incremental long-term value creation at both companies. With this objective in mind, Coca-Cola FEMSA has jointly acquired the Brisa bottled water business in Colombia, it has a joint venture with respect to the Jugos del Valle products in Mexico and Brazil, and has agreements to develop the Crystal water business and the Matte Leão business in Brazil jointly with other bottlers and the business of Estrella Azul in Panama. During 2011, Coca-Cola FEMSA and The Coca-Cola Company entered into a joint venture to develop certain coffee products in Coca-Cola FEMSA's territories. In addition, during 2012 Coca-Cola FEMSA acquired, through Jugos del Valle, an indirect participation in Santa Clara, producer of milk and dairy products in Mexico.
- Horizontal growth: The framework includes The Coca-Cola Company's endorsement of Coca-Cola FEMSA's aspiration to continue being a leading participant in the consolidation of the Coca-Cola system in Latin America, as well as the exploration of potential opportunities in other markets where Coca-Cola FEMSA's operating model and strong execution capabilities could be leveraged. For example, in 2008 Coca-Cola FEMSA entered into a transaction with The Coca-Cola Company to acquire from it REMIL, which was The Coca-Cola Company's wholly-owned bottling franchise in the majority of the State of Minas Gerais of Brazil. On January 25, 2013, Coca-Cola FEMSA closed the acquisition of a 51% non-controlling stake in the outstanding shares of CCFPI in the Philippines.

• Long-term vision in relationship economics: Coca-Cola FEMSA and The Coca-Cola Company understand each other's business objectives and growth plans, and the new framework provides long-term perspective on the economics of their relationship. This will allow Coca-Cola FEMSA and The Coca-Cola Company to focus on continuing to drive the business forward and generating profitable growth.

Bottler Agreements

Bottler agreements are the standard agreements for each territory that The Coca-Cola Company enters into with bottlers. Pursuant to its bottler agreements, Coca-Cola FEMSA is authorized to manufacture, sell, and distribute *Coca-Cola* trademark beverages within specific geographic areas, and is required to purchase concentrate in all of its territories from companies designated by The Coca-Cola Company, and sweeteners from companies authorized by The Coca-Cola Company.

These bottler agreements also provide that Coca-Cola FEMSA will purchase its entire requirement of concentrate for *Coca-Cola* trademark beverages from The Coca-Cola Company and other authorized suppliers at prices, terms of payment and on other terms and conditions of supply as determined from time to time by The Coca-Cola Company at its sole discretion. Concentrate prices for *Coca-Cola* trademark beverages are determined as a percentage of the weighted average retail price in local currency, net of applicable taxes. Although the price multipliers used to calculate the cost of concentrate and the currency of payment, among other terms, are set by The Coca-Cola Company at its sole discretion, Coca-Cola FEMSA sets the price of products sold to customers at its discretion, subject to the applicability of price restraints imposed by authorities in certain territories. Coca-Cola FEMSA has the exclusive right to distribute *Coca-Cola* trademark beverages for sale in its territories in authorized containers of the nature prescribed by the bottler agreements and currently used by Coca-Cola FEMSA. These containers include various configurations of cans and returnable and non-returnable bottles made of glass, aluminum and plastic and fountain containers.

The bottler agreements include an acknowledgment by Coca-Cola FEMSA that The Coca-Cola Company is the sole owner of the trademarks that identify the *Coca-Cola* trademark beverages and of the secret formulas with which The Coca-Cola Company's concentrates are made. Subject to Coca-Cola FEMSA's exclusive right to distribute *Coca-Cola* trademark beverages in its territories, The Coca-Cola Company reserves the right to import and export *Coca-Cola* trademark beverages to and from each of its territories. Coca-Cola FEMSA's bottler agreements do not contain restrictions on The Coca-Cola Company's ability to set the price of concentrates charged to its subsidiaries and do not impose minimum marketing obligations on The Coca-Cola Company. The prices at which Coca-Cola FEMSA purchases concentrates under the bottler agreements may vary materially from the prices it has historically paid. However, under Coca-Cola FEMSA's bylaws and the shareholders agreement among our company and The Coca-Cola Company and certain of its subsidiaries, an adverse action by The Coca-Cola Company under any of the bottler agreements may result in a suspension of certain voting rights of the directors appointed by The Coca-Cola Company. This provides Coca-Cola FEMSA with limited protection against The Coca-Cola Company's ability to raise concentrate prices to the extent that such increase is deemed detrimental to Coca-Cola FEMSA pursuant to such shareholders agreement and the Coca-Cola FEMSA's bylaws. See "—Shareholders Agreement."

The Coca-Cola Company has the ability, at its sole discretion, to reformulate any of the *Coca-Cola* trademark beverages and to discontinue any of the *Coca-Cola* trademark beverages, subject to certain limitations, so long as all *Coca-Cola* trademark beverages are not discontinued. The Coca-Cola Company may also introduce new beverages in Coca-Cola FEMSA's territories in which case Coca-Cola FEMSA has a right of first refusal with respect to the manufacturing, packaging, distribution and sale of such new beverages subject to the same obligations as then exist with respect to the *Coca-Cola* trademark beverages under the bottler agreements.

The bottler agreements prohibit Coca-Cola FEMSA from producing, bottling or handling beverages other than those of The Coca-Cola Company trademark beverages, or other products or packages that would imitate, infringe upon, or cause confusion with the products, trade dress, containers or trademarks of The Coca-Cola Company, except under the authority of, or with the consent of, The Coca-Cola Company. The bottler agreements also prohibit Coca-Cola FEMSA from acquiring or holding an interest in a party that engages in such restricted activities. The bottler agreements impose restrictions concerning the use of certain trademarks, authorized containers, packaging and labeling of The Coca-Cola Company so as to conform to policies prescribed by The Coca-Cola Company. In particular, Coca-Cola FEMSA is obligated to:

- maintain plant and equipment, staff and distribution facilities capable of manufacturing, packaging and distributing the *Coca-Cola* trademark beverages in authorized containers in accordance with Coca-Cola FEMSA bottler agreements and in sufficient quantities to satisfy fully the demand in its territories;
- undertake adequate quality control measures prescribed by The Coca-Cola Company;
- develop, stimulate and satisfy fully the demand for *Coca-Cola* trademark beverages using all approved means, which includes the investment in advertising and marketing plans;
- maintain a sound financial capacity as may be reasonably necessary to assure performance by Coca-Cola FEMSA and its subsidiaries of their obligations to The Coca-Cola Company; and
- submit annually, to The Coca-Cola Company, Coca-Cola FEMSA's marketing, management, promotional and advertising plans for the ensuing year.

The Coca-Cola Company contributed a significant portion of Coca-Cola FEMSA's total marketing expenses in its territories during 2014 and has reiterated its intention to continue providing such support as part of its new cooperation framework. Although Coca-Cola FEMSA believes that The Coca-Cola Company will continue to provide funds for advertising and marketing, it is not obligated to do so. Consequently, future levels of advertising and marketing support provided by The Coca-Cola Company may vary materially from the levels historically provided. See "—Shareholders Agreement."

Coca-Cola FEMSA has separate bottler agreements with The Coca-Cola Company for each of the territories in which it operates, on substantially the same terms and conditions. These bottler agreements are automatically renewable for ten-year terms, subject to the right of either party to give prior notice that it does not wish to renew a specific agreement.

As of December 31, 2014, we had:

- nine bottler agreements in Mexico: (i) the agreements for the Valley of Mexico, which are up for renewal in April 2016 and June 2023, (ii) the agreements for the Central territory, which are up for renewal in May 2015 (three agreements) and July 2016, (iii) the agreement for the Northeast territory, which is up for renewal in May 2015, (iv) the agreement for the Bajio territory, which is up for renewal in May 2015, and (v) the agreement for the Southeast territory, which is up for renewal in June 2023;
- four bottler agreements in Brazil, which are up for renewal in October 2017 (two agreements) and April 2024 (two agreements).
- one bottler agreement in each of Argentina, which is up for renewal in September 2024, Colombia, which is up for renewal in June 2024; Venezuela, which is up for renewal in August 2016; Guatemala, which is up for renewal in March 2025; Costa Rica, which is up for renewal in September 2017; Nicaragua, which is up for renewal in May 2016 and Panama, which is up for renewal in November 2024.

The bottler agreements are subject to termination by The Coca-Cola Company in the event of default by Coca-Cola FEMSA. The default provisions include limitations on the change in ownership or control of Coca-Cola FEMSA and the assignment or transfer of the bottler agreements and are designed to preclude any person not acceptable to The Coca-Cola Company from obtaining an assignment of a bottler agreement or from acquiring Coca-Cola FEMSA independently of other rights set forth in the shareholders agreement. These provisions may prevent changes in Coca-Cola FEMSA's principal shareholders, including mergers or acquisitions involving sales or dispositions of Coca-Cola FEMSA's capital stock, which will involve an effective change of control without the consent of The Coca-Cola Company. See "—Shareholders Agreement."

Coca-Cola FEMSA has also entered into tradename license agreements with The Coca-Cola Company pursuant to which Coca-Cola FEMSA is authorized to use certain trademark names of The Coca-Cola Company with its corporate name. These agreements have a ten-year term and are automatically renewed for ten-year terms, but are terminated if Coca-Cola FEMSA's ceases to manufacture, market, sell and distribute *Coca-Cola* trademark products pursuant to the bottler agreements or if the shareholders agreement is terminated. The Coca-Cola Company also has the right to terminate a license agreement if Coca-Cola FEMSA uses its trademark names in a manner not authorized by the bottler agreements.

Material Contracts Relating to our Holding of Heineken Shares

Share Exchange Agreement

On January 11, 2010, FEMSA and certain of our subsidiaries entered into a share exchange agreement, which we refer to as the Share Exchange Agreement, with Heineken Holding N.V. and Heineken N.V. The Share Exchange Agreement required Heineken N.V., in consideration for 100% of the shares of EMPREX Cerveza, S.A. de C.V. (now Heineken Mexico Holding, S.A. de C.V.), which we refer to as EMPREX Cerveza, to deliver at the closing of the Heineken transaction 86,028,019 newly-issued Heineken N.V. shares to FEMSA with a commitment to deliver, pursuant to the ASDI, 29,172,504 Allotted Shares over a period of not more than five years from the date of the closing of the Heineken transaction. As of October 5, 2011, we had received the totality of the Allotted Shares.

The Share Exchange Agreement provided that, simultaneously with the closing of the transaction, Heineken Holding N.V. would swap 43,018,320 Heineken N.V. shares with FEMSA for an equal number of newly issued Heineken Holding N.V. shares. After the closing of the Heineken transaction, we owned 7.5% of Heineken N.V.'s shares. This percentage increased to 12.53% upon full delivery of the Allotted Shares and, together with our ownership of 14.94% of Heineken Holding N.V.'s shares, represents an aggregate 20% economic interest in the Heineken Group.

Under the terms of the Share Exchange Agreement, in exchange for such economic interest in the Heineken Group, FEMSA delivered 100% of the shares representing the capital stock of EMPREX Cerveza, which owned 100% of the shares of FEMSA Cerveza. As a result of the transaction, EMPREX Cerveza and FEMSA Cerveza became wholly-owned subsidiaries of Heineken.

The principal provisions of the Share Exchange Agreement are as follows:

- delivery to Heineken N.V., by FEMSA, of 100% of the outstanding share capital of EMPREX Cerveza, which together with its subsidiaries, constitutes the entire beer business and operations of FEMSA in Mexico and Brazil (including the United States and other export business);
- delivery to FEMSA by Heineken N.V. of 86,028,019 new Heineken N.V. shares;
- simultaneously with the closing of the Heineken transaction, a swap between Heineken Holding N.V. and FEMSA of 43,018,320 Heineken N.V. shares for an equal number of newly issued shares in Heineken Holding N.V.;
- the commitment by Heineken N.V. to assume indebtedness of EMPREX Cerveza and subsidiaries amounting to approximately US\$ 2.1 billion;
- the provision by FEMSA to the Heineken Group of indemnities customary in transactions of this nature concerning FEMSA and FEMSA Cerveza and its subsidiaries and their businesses;
- FEMSA's covenants to operate the EMPREX Cerveza business in the ordinary course consistent with past practice until the closing of the transaction, subject to customary exceptions, with the economic risks and benefits of the EMPREX Cerveza business transferring to Heineken as of January 1, 2010;

- the provision by Heineken N.V. and Heineken Holding N.V. to FEMSA of indemnities customary in transactions of this nature concerning the Heineken Group; and
- FEMSA's covenants, subject to certain limitations, to not engage in the production, manufacture, packaging, distribution, marketing or sale of beer and similar beverages in Latin America, the United States, Canada and the Caribbean.

Corporate Governance Agreement

On April 30, 2010, FEMSA, CB Equity (as transferee of the Heineken N.V. & Heineken Holding N.V. Exchange Shares and Allotted Shares), Heineken N.V., Heineken Holding N.V. and L'Arche Green N.V. (as majority shareholder of Heineken Holding N.V.) entered into a corporate governance agreement, which we refer to as the Corporate Governance Agreement, which establishes the terms of the relationship between Heineken and FEMSA after the closing of the Heineken transaction.

The Corporate Governance Agreement covers, among other things, the following topics:

- FEMSA's representation on the Heineken Holding Board and the Heineken Supervisory Board and the creation of an Americas committee, also with FEMSA's representation;
- · FEMSA's representation on the selection and appointment committee and the audit committee of the Heineken Supervisory Board;
- FEMSA's commitment to not increase its holding in Heineken Holding N.V. above 20% and to not increase its holding in the Heineken Group above a maximum 20% economic interest (subject to certain exceptions); and
- FEMSA's agreement not to transfer any shares in Heineken N.V. or Heineken Holding N.V. for a five-year period, subject to certain exceptions, including among others, (i) beginning in the third anniversary, the right to sell up to 1% of all outstanding shares of each of Heineken N.V. and Heineken Holding N.V. in each calendar quarter, and (ii) beginning in the third anniversary, the right to dividend or distribute to its shareholders each of Heineken N.V. and Heineken Holding N.V. shares.

Under the Corporate Governance Agreement, FEMSA is entitled to nominate two representatives to the Heineken Supervisory Board, one of whom will be appointed as its Vice Chairman and will also serve as a representative of FEMSA on the Heineken Supervisory Board. Our nominees for appointment to the Heineken Supervisory Board were José Antonio Fernández Carbajal, our Executive Chairman of the Board, and Javier Astaburuaga Sanjines, our Vice President of Corporate Development, who were both approved by Heineken N.V.'s general meeting of shareholders. Mr. Fernández Carbajal was also approved to the Heineken Holding N.V. Board of Directors by the general meeting of shareholders of Heineken Holding N.V.

In addition, the Heineken Supervisory Board has created an Americas committee to oversee the strategic direction of the business in the American continent and assess new business opportunities in that region. The Americas committee consists of two existing members of the Heineken Supervisory Board and one FEMSA representative, who acts as the chairman. The chairman of the Americas committee is José Antonio Fernández Carbajal, our Executive Chairman of the Board.

The Corporate Governance Agreement has no fixed term, but certain provisions cease to apply if FEMSA ceases to have the right to nominate a representative to the Heineken Holding N.V. Board of Directors and the Heineken N.V. Supervisory Board. For example, in certain circumstances, FEMSA would be entitled to only one representative on the Heineken Supervisory Board, including in the event that FEMSA's economic interest in the Heineken Group were to fall below 14%, the current FEMSA control structure were to change or FEMSA were to be subject to a change of control. In the event that FEMSA's economic interest in Heineken falls below 7% or a beer producer acquires control of FEMSA, all of FEMSA's corporate governance rights would end pursuant to the Corporate Governance Agreement.

Documents on Display

We file reports, including annual reports on Form 20-F, and other information with the SEC pursuant to the rules and regulations of the SEC that apply to foreign private issuers. You may read and copy any materials filed with the SEC at its public reference rooms in Washington, D.C., at 450 Fifth Street, N.W., Washington, D.C. 20549. Please call the SEC at 1-800-SEC-0330 for further information on the public reference room. Filings we make electronically with the SEC are also available to the public over the Internet at the SEC's website at www.sec.gov.

ITEM 11. QUANTITATIVE AND QUALITATIVE DISCLOSURES ABOUT MARKET RISK

Our business activities require the holding or issuing of derivative financial instruments that expose us to market risks related to changes in interest rates, foreign currency exchange rates, equity risk and commodity price risk.

Interest Rate Risk

Interest rate risk exists principally with respect to our indebtedness that bears interest at floating rates. At December 31, 2014, we had outstanding total debt of Ps. 84,488 million, of which 12.6% bore interest at variable interest rates and 87.4% bore interest at fixed interest rates. Swap contracts held by us effectively switch a portion of our variable rate indebtedness into fixed-rate indebtedness. After giving effect to these contracts, as of December 31, 2014, 73% of our total debt was fixed rate and 27% of our total debt was variable rate (the total amount of debt and of variable rate debt and fixed rate debt used in the calculation of this percentage was obtained by converting only the units of investment debt for the related cross currency swap, and it also includes the effect of related interest rate swaps). The interest rate on our variable rate debt is determined by reference to the London Interbank Offered Rate, or LIBOR, (a benchmark rate used for Eurodollar loans), the *Tasa de Interés Interbancaria de Equilibrio* (Equilibrium Interbank Interest Rate, or TIIE), and the *Certificados de la Tesorería* (Treasury Certificates, or CETES) rate. If these reference rates increase, our interest payments would consequently increase.

The table below provides information about our derivative financial instruments that are sensitive to changes in interest rates and exchange rates. The table presents notional amounts and weighted average interest rates by expected contractual maturity dates. Notional amounts are used to calculate the contractual payments to be exchanged under the contract. Weighted average variable rates are based on the reference rates on December 31, 2014, plus spreads contracted by us. Our derivative financial instruments' current payments are denominated in U.S. dollars and Mexican pesos. All of the payments in the table are presented in Mexican pesos, our reporting currency, utilizing the December 31, 2014 exchange rate of Ps. 14.7180 per U.S. dollar.

The table below also includes the estimated fair value as of December 31, 2014 of:

- short and long-term debt, based on the discounted value of contractual cash flows, in which the discount rate is estimated using rates currently
 offered for debt with similar terms and remaining maturities;
- · long-term notes payable and capital leases, based on quoted market prices; and
- cross currency swaps and interest rate swaps, based on quoted market prices to terminate the contracts as of December 31, 2014.

As of December 31, 2014, the fair value represents an increase in total debt of Ps. 2,107 million more than book value.

Principal by Year of Maturity

			At December 31, 2014					At December 31, 2013			
		2015	2016	2017	2018	2019	2020 and thereafter	Carrying Value	Fair Value	Carrying Value	Fair Value
					(in milli	ons of Mexi	ican pesos, excep	t for percentages	s)		
Short-tern											
Fixed rate											
Arg	gentine pesos:	204						204	204	405	400
	Bank loans	301						301	304	495	489
37	Interest rate ⁽¹⁾	30.9%	_	_	_	_	_	30.9%	30.9%	25.4%	25.4%
Variable ra											
Bra	azilian reais:	1.40						1.40	1.40	24	2.4
	Bank loans Interest rate ⁽¹⁾	148						148	148	34	34
		12.6%	_	_	_	_	_	12.6%	12.6%	9.7%	9.7%
	U.S. dollars:										
Subtotal		449	_	_	_	_	_	449	452	529	523
Long-term	debt										
Fixed rate											
	6. dollars:										
0.0	Senior Notes (Coca-Cola FEMSA)	_	_	_	14,668		29,225	43,893	46,924	34,272	35,327
	Interest rate ⁽¹⁾	_			2.4%		4.5%	3.8%	3.8%	3.7%	3.7%
	Senior Notes due 2023		_		2.770		4,308	4,308	4,117	3,736	3,486
	Interest rate ⁽¹⁾	_		_	_		2.9%	2.9%	2.9%	2.9%	2.9%
	Senior Notes due 2043	_	_	_	_	_	9,900	9,900	9,594	8,377	7,566
	Interest rate ⁽¹⁾	_	_	_	_	_	4.4%	4.4%	4.4%	4.4%	4.4%
	Bank Loans	30	_	_	_	_		30	30	123	125
	Interest rate ⁽¹⁾	3.9%	_	_	_	_	_	3.9%	3.9%	3.8%	3.8%
Me	exican Pesos:	0.070						3.570	3.570	5.670	5.070
1120	Units of Investment (UDIs)	_	_	3,599	_	_	_	3,599	3,599	3,630	3,630
	Interest rate ⁽¹⁾	_	_	4.2%	_	_	_	4.2%	4.2%	4.2%	4.2%
	Domestic Senior Notes	_	_		_	_	9,988	9,988	9,677	9,987	9,427
	Interest rate ⁽¹⁾	_	_	_	_	_	6.2%	6.2%	6.2%	6.2%	6.2%
Bra	azilian reais:						0.270	0.270	0.270	0.2.0	0.270
	Bank loans	116	120	123	91	54	97	601	553	337	311
	Interest rate ⁽¹⁾	4.1%	4.3%	4.5%	5.1%	5.2%	4.9%	4.6%	4.6%	3.1%	3.1%
	Finance leases	223	192	168	88	41	50	762	642	965	817
	Interest rate ⁽¹⁾	4.7%	4.6%	4.6%	4.6%	4.6%	4.6%	4.6%	4.6%	4.6%	4.6%
Ars	gentine Pesos:	,									
	Bank Loans	124	131	54	_	_	_	309	302	358	327
	Interest rate ⁽¹⁾	24.9%	27.5%	30.2%	_	_	_	26.8%	26.8%	20.3%	20.3%
	Subtotal	493	443	3,944	14,847	95	53,568	73,390	75,438	61,785	61,016
Variable ra	ate debt:			-,-	, -		,	-,	-,	, , , ,	,
U.S. Dollar											
	Bank Loans	_	2,108	_	4,848	_	_	6,956	7,001	5,843	5,897
	Interest rate ⁽¹⁾	_	0.9%	_	0.9%	_	_	0.9%	0.9%	0.9%	0.9%
Mexican p	esos:										
	Domestic Senior Notes	_	2,473	_	_	_	_	2,473	2,502	2,517	2,500
	Interest rate ⁽¹⁾	_	3.4%	_	_	_	_	3.4%	3.4%	3.9%	3.9%
	Bank Loans	_	_	_	_	_	_	_	_	4,132	4,205
	Interest rate ⁽¹⁾	_	_	_	_	_	_	_	_	4.0%	4.0%
Argentine	pesos:										
· ·	Bank loans	17	215	_	_	_	_	232	227	180	179
	Interest rate ⁽¹⁾	24.9%	21.3%	_	_	_	_	21.5%	21.5%	25.7%	25.7
Brazilian r	eais:										
	Bank loans	64	27	17	17	17	14	156	146	167	167
	Interest rate ⁽¹⁾	12.3%	9.7%	7.6%	7.6%	7.6%	6.0%	6.7%	6.7%	11.3%	11.3%
	Finance leases	38	25	_	_	_	_	63	63	100	100
	Interest rate ⁽¹⁾	10%	10%	_	_	_	_	10%	10%	10%	10.0%
Colombian	pesos:										
	Bank loans	492	277	_	_	_	_	769	766	1,495	1,490
	Interest rate ⁽¹⁾	5.9%	5.9%					5.9%	5.9%	5.7%	5.7%
Subtotal		611	5,125	17	4,865	17	14	10,649	10,705	14,434	14,538
Total long-t	term deht	1,104	5,568	3,961	19,712	112	53,582	84,039	86,143	76,219	75,554
10tti 1011g-1	icini acot	1,104	3,300	3,301	13,714	114	55,502	0+,033	00,143	/ 0,413	/ 3,334

		At December 31, 2014					At December	31 2013		
				71t Decemb	JCI 31, 20	2020 and	Carrying	Fair	Carrying	Fair
	2015	2016	2017	2018	2019	thereafter	Value	Value	Value	Value
						an pesos, excep			Yuite	ruiuc
Derivative financial instruments:				(рр		B)		
Interest rate swaps:										
Mexican pesos:										
Variable to fixed: ⁽²⁾	_	_	_	_	_	_	_	_	2,538	_
Interest pay rate ⁽¹⁾	_	_	_	_	_	_	_	_	8.6%	_
Interest receive rate ⁽¹⁾	_	_	_	_	_	_	_	_	4.0%	_
Variable to fixed: ⁽³⁾									2,538	_
Interest pay rate ⁽¹⁾	_	_	_	_	_	_	_	_	8.6%	_
Interest receive rate ⁽¹⁾	_	_	_	_	_	_	_	_	4.0%	_
Cross currency swaps:										
Units of Investment (UDIs) to Mexican pesos and variable rate Fixed to										
variable	_	_	2,500	_	_	_	2,500	_	2,500	_
Interest pay rate ⁽¹⁾	_	_	3.1%	_	_	_	3.1%		4.1%	_
Interest receive rate ⁽¹⁾	_	_	4.2%	_	_	_	4.2%	_	4.2%	_
U.S. dollars to Mexican pesos Variable to fixed	_	_	_	6,476	_	_	6,476	_	_	_
Interest pay rate ⁽¹⁾	_	_	_	3.2%	_	_	3.2%	—	_	_
Interest receive rate ⁽¹⁾	_	_	_	2.4%	_	_	2.4%	_	_	_
Fixed to variable	_	_	_	_	_	11,403	11,403	_	11,403	_
Interest pay rate ⁽¹⁾	_	_	_	_	_	4.6%	4.6%	_	5.1%	_
Interest receive rate ⁽¹⁾	_	_	_	_	_	4.0%	4.0%	_	4.0%	_
Fixed to fixed	_	_	_	_	_	1,267	1,267	_	2,575	_
Interest pay rate ⁽¹⁾	_	_	_	_	_	5.7%	5.7%	_	7.2%	_
Interest receive rate ⁽¹⁾	_	_	_	_	_	2.9%	2.9%		3.8%	_
U.S. dollars to Brazilian reais Fixed to variable	30	_	_	6,623	_	_	6,653	_	6,017	_
Interest pay rate ⁽¹⁾	13.7%	_	_	11.2%	_	_	11.3%	_	9.5%	_
Interest receive rate ⁽¹⁾	3.9%	_	_	2.7%	_	_	2.7%	_	2.7%	_
Variable to variable	_	_	_	20,311	_	_	20,311	_	18,046	_
Interest pay rate ⁽¹⁾	_	_	_	11.3%	_	_	11.3%	_	9.5%	_
Interest receive rate ⁽¹⁾	_	_	_	1.5%	_	_	1.5%	_	1.5%	_

- (1) Weighted average interest rate.
- (2) Interest rate swaps with a notional amount of Ps. 1,500 at December 31, 2013 that receive a variable rate of 3.2% and pay a fixed rate of 5.0%; joined with a cross currency swap of the same notional amount at December 31, 2014, which covers units of investments to Mexican pesos, that receives a fixed rate of 4.2% and pays a variable rate of 3.2%.
- Interest rate swaps with a notional amount of Ps. 11,403 at December 31, 2013 that receive a variable rate of 4.6% and pay a fixed rate of 7.2%; joined with a cross currency swap of the same notional amount at December 31, 2014, which covers U.S. Dollars to Mexican pesos, that receives a fixed rate of 4.6% and pay a variable rate of 4.6%.

A hypothetical, instantaneous and unfavorable change of 100 basis points in the average interest rate applicable to variable-rate liabilities held at FEMSA as of December 31, 2014 would increase our interest expense by approximately Ps. 244 million, or 3.6%, over the 12-month period of 2015, assuming no additional debt is incurred during such period, in each case after giving effect to all of our interest and cross currency swap agreements.

Foreign Currency Exchange Rate Risk

Our principal exchange rate risk involves changes in the value of the local currencies, of each country in which we operate, relative to the U.S. dollar. In 2014, the percentage of our consolidated total revenues was denominated as follows:

Total Revenues by Currency At December 31, 2014

		% of Consolidated
Region	Currency	Total Revenues
Mexico and Central America(1)	Mexican peso and others	70.5%
Venezuela ⁽²⁾	Bolívar fuerte	3.3%
South America	Brazilian reais, Argentine	
	peso, Colombian peso	26.1%

- (1) Mexican peso, Quetzal, Balboa, Colón and U.S. dollar.
- (2) We have translated the revenues for the entire year using SICAD II exchange rate. As of December 31,2014, was 49.99 bolivars per U.S. dollar (0.29 Mexican peso per bolivar).

We estimate that a majority of our consolidated costs and expenses are denominated in Mexican pesos for Mexican subsidiaries and in the aforementioned currencies for the foreign subsidiaries, which are principally subsidiaries of Coca-Cola FEMSA. Substantially all of our costs and expenses denominated in a foreign currency, other than the functional currency of each country in which we operate, are denominated in U.S. dollars. As of December 31, 2014, after giving effect to all cross currency swaps, 42.7% of our long-term indebtedness was denominated in Mexican pesos, 22.6% was denominated in U.S. dollars, 1.0% was denominated in Colombian pesos, 1.1% was denominated in Argentine pesos and 32.7% was denominated in Brazilian reais. We also have short-term indebtedness, which consists of bank loans in Argentine pesos and Brazilian reais. Decreases in the value of the different currencies relative to the U.S. dollar will increase the cost of our foreign currency denominated operating costs and expenses, and the debt service obligations with respect to our foreign currency-denominated indebtedness. A depreciation of the Mexican peso relative to the U.S. dollar will also result in foreign exchange losses, as the Mexican peso value of our foreign currency-denominated long-term indebtedness is increased.

Our exposure to market risk associated with changes in foreign currency exchange rates relates primarily to U.S. dollar-denominated debt obligations as shown in the interest risk table above. We occasionally utilize financial derivative instruments to hedge our exposure to the U.S. dollar relative to the Mexican peso and other currencies.

As of December 31, 2014, we had forward agreements that met the hedging criteria for accounting purposes, to hedge our transactions denominated in U.S. dollars and Euros. The notional amount of these forward agreements was Ps. 5,603 million, for which we have recorded a fair value asset of Ps. 272 million. The maturity date of these forward agreements is in 2015 and 2016. The fair value of foreign currency forward contracts is estimated based on the quoted market price of each agreement at year-end assuming the same maturity dates originally contracted for. For the year ended December 31, 2014, a loss of Ps. 38 million was recorded in our consolidated results.

As of December 31, 2013, we had forward agreements that met the hedging criteria for accounting purposes, to hedge our transactions denominated in U.S. dollars and Euros. The notional amount of these forward agreements was Ps. 3,616 million, for which we have recorded a fair value liability of Ps. 16 million. The maturity date of these forward agreements is in 2014 and 2015. The fair value of foreign currency forward contracts is estimated based on the quoted market price of each agreement at year-end assuming the same maturity dates originally contracted for. For the year ended December 31, 2013, a gain of Ps. 1,710 million was recorded in our consolidated results.

As of December 31, 2012, we had forward agreements that met the hedging criteria for accounting purposes, to hedge our transactions denominated in U.S. dollars and Euros. The notional amount of these forward agreements was Ps. 2,803 million, for which we have recorded a fair value asset of Ps. 36 million. The maturity date of these forward agreements was in 2013. The fair value of foreign currency forward contracts is estimated based on the quoted market price of each agreement at year-end assuming the same maturity dates originally contracted for. For the year ended December 31, 2012, a gain of Ps. 126 million was recorded in our consolidated results.

As of December 31, 2014, we had options to purchase U.S. dollars to reduce our exposure to the risk of exchange rate fluctuations. The notional amount of these options was Ps. 402 million, for which we have recorded a net fair value asset of Ps. 56 million as part of cumulative other comprehensive income. The maturity date of these options is in 2015.

As of December 31, 2013, the Company had no outstanding options to purchase U.S. dollars.

As of December 31, 2012, we had options to purchase U.S. dollars to reduce our exposure to the risk of exchange rate fluctuations. The notional amount of these options was Ps. 982 million, for which we have recorded a net fair value asset of Ps. 47 million as part of cumulative other comprehensive income. The maturity date of these options was in 2013.

The following table illustrates the effects that hypothetical fluctuations in the exchange rates of the U.S. dollar and the Euro relative to the Mexican peso, and the U.S. dollar relative to the Brazilian reais and Colombian peso, would have on our equity and profit or loss:

	Change in Exchange			Effect o	
Foreign Currency Risk ⁽¹⁾⁽²⁾	Rate	Effect	on Equity_	or	Loss
<u>2014</u>					
FEMSA	+9%MXN/EUR	Ps.	(278)	Ps.	_
	-9% MXN/EUR		278		_
Coca-Cola FEMSA	+7%MXN/USD		119		_
	+14%BRL/USD		96		_
	+9%COP/USD		42		_
	+11%ARS/USD		22		
	-7%MXN/USD		(119)		_
	-14%BRL/USD		(96)		_
	-9%COP/USD		(42)		_
	-11%ARS/USD		(22)		
<u>2013</u>					
FEMSA	+7%MXN/EUR	Ps.	(157)	Ps.	
	-7% MXN/EUR		157		_
Coca-Cola FEMSA	+11%MXN/USD		67		_
	+13%BRL/USD		86		_
	+6%COP/USD		19		
	-11%MXN/USD		(67)		_
	-13%BRL/USD		(86)		
	-6%COP/USD		(19)		_
<u>2012</u>					
FEMSA	+9%MXN/EUR/	Ps.	(250)	Ps.	_
	+11%MXN/USD				
	-9%MXN/EUR/		104		_
	-11%MXN/USD				
Coca-Cola FEMSA	-11%MXN/USD		(204)		_

⁽¹⁾ The sensitivity analysis effects include all subsidiaries of the Company.

As of December 31, 2014, we had (i) cross currency swaps designated as fair value hedges under contracts with an aggregate notional amount of Ps. 30 million that expire in 2015, for which we have recorded a net fair value asset of Ps. 6 million; (ii) cross currency swaps designated as fair value hedges under contracts with an aggregate notional amount of Ps. 2,711 million that expire in 2017, for which we have recorded a net fair value asset of Ps. 1,209 million; (iii) cross currency swaps designated as fair value hedges under contracts with an aggregate notional amount of Ps. 33,410 million that expire in 2018, for which we have recorded a net fair value asset of Ps. 3,002 million; (iv) cross currency swaps designated as fair value hedges under contracts with an aggregate notional amount of Ps. 369 million that expire in 2019, for which we have recorded a net fair value asset of Ps. 15 million; (v) cross currency swaps designated as fair value hedges under contracts with an aggregate notional amount of Ps. 12,670 million that expire in 2023, for which we have recorded a net fair value asset of Ps. 2,060 million.

As of December 31, 2013, we had (i) cross currency swaps designated as fair value hedges under contracts with an aggregate notional amount of Ps. 50 million that expire in 2014, for which we have recorded a net fair value asset of Ps. 5 million; (ii) cross currency swaps designated as fair value hedges under contracts with an aggregate notional amount of Ps. 83 million that expire in 2015, for which we have recorded a net fair value asset of Ps. 11 million; (iii) cross currency swaps designated as fair value hedges under contracts with an aggregate notional

⁽²⁾ Includes the sensitivity analysis effects of all derivative financial instruments related to foreign exchange risk.

amount of Ps. 2,500 million that expire in 2017, for which we have recorded a net fair value asset of Ps. 1,142 million; (iv) cross currency swaps designated as fair value hedges under contracts with an aggregate notional amount of Ps. 5,884 million that expire in 2018, for which we have recorded a net fair value asset of Ps. 156 million; (v) cross currency swaps designated as fair value hedges under contracts with an aggregate notional amount of Ps. 11,403 million that expire in 2023, for which we have recorded a net fair value liability of Ps. 394 million. As of December 31, 2013, we had (i) cross currency swaps designated as cash flow hedges under contracts with an aggregate notional amount of Ps. 13 million; (ii) cross currency swaps designated as cash flow hedges under contracts with an aggregate notional amount of Ps 211 million that expire in 2017, for which we have recorded a net fair value asset of Ps. 38 million; (iii) cross currency swaps designated as cash flow hedges under contracts with an aggregate notional amount of Ps 18,046 million that expire in 2018, for which we have recorded a net fair value liability of Ps. 981 million; (iv) cross currency swaps designated as cash flow hedges under contracts with an aggregate notional amount of Ps 1,267 million that expire in 2023, for which we have recorded a net fair value asset of Ps. 44 million.

As of December 31, 2012, we had (i) cross currency swaps designated as fair value hedges under contracts with an aggregate notional amount of Ps. 2,553 million that expire in 2014, for which we have recorded a net fair value asset of Ps. 46 million; and (ii) cross currency swaps designated as fair value hedges under contracts with an aggregate notional amount of Ps. 2,711 million that expire in 2017, for which we have recorded a net fair value asset of Ps. 1,089 million. The net effect of our expired contracts for the year ended December 31, 2012, was recorded as interest expense of Ps. 44 million.

For the years ended December 31, 2014, 2013, and 2012, certain cross currency swap instruments did not meet the hedging criteria for accounting purposes; consequently, changes in the estimated fair value were recorded in the income statement. The changes in fair value of these contracts represented a gain of Ps 59 million in 2014, Ps. 33 million in 2013 and a loss of Ps. 2 million in 2012, respectively.

A hypothetical, instantaneous and unfavorable 10% devaluation of the Mexican peso relative to the U.S. dollar occurring on December 31, 2014 would have resulted in a foreign exchange loss decreasing our consolidated net income by approximately Ps. 830 million over the 12-month period of 2015, reflecting greater foreign exchange loss related to our U.S. dollar denominated indebtedness, net of a gain in the cash balances held by us in U.S. dollars and Euros.

As of April 17, 2015, the exchange rates relative to the U.S. dollar of all the countries in which we operate, as well as their devaluation/revaluation effect compared to December 31, 2014, were as follows:

<u>Country</u>	Currency	Exchange Rate as of April 17, 2015	(Devaluation) / Revaluation
Mexico	Mexican peso	15.39	4.6%
Brazil	Brazilian reais	3.05	15.0%
Venezuela	Bolívar fuerte	196.66(1)	293.4%
Colombia	Colombian peso	2,493.93	4.2%
Argentina	Argentine peso	8.87	3.7%
Costa Rica	Colón	537.38	(1.5)%
Guatemala	Quetzal	7.68	1.1%
Nicaragua	Cordoba	26.98	1.4%
Panama	U.S. dollar	1.00	0.0%
Euro Zone	Euro	0.93	13.1%
Peru	Nuevo Sol	3.13	4.5%
Chile	Chilean peso	612.30	0.8%

⁽¹⁾ SIMADI exchange rate as of April 17, 2015.

A hypothetical, instantaneous and unfavorable 10% devaluation in the value of the currencies in each of the countries in which we operate, relative to the U.S. dollar, occurring on December 31, 2014, would produce a reduction (or gain) in stockholders' equity as follows:

Country	Currency	Reduction in Stockholders' Equity (in millions of Mexican pesos)
Mexico	Mexican peso	1,429
Brazil	Brazilian reais	1,826
Venezuela	Bolívar fuerte	276
Colombia	Colombian peso	960
Costa Rica	Colón	269
Argentina	Argentine peso	96
Guatemala	Quetzal	71
Nicaragua	Cordoba	61
Panama	U.S. dollar	246
Peru	Nuevo Sol	19
Euro Zone	Euro	7,612

Equity Risk

As of December 31, 2014, 2013 and 2012, we did not have any equity derivative agreements, other than as described in Note 20.7 of our audited consolidated financial statements.

Commodity Price Risk

We entered into various derivative contracts to hedge the cost of certain raw materials that are exposed to variations of commodity price exchange rates. As of December 31, 2014, we had various derivative instruments contracts with maturity dates through 2017, notional amounts of Ps. 2,868 million and a fair value liability of Ps. 409 million. The results of our commodity price contracts for the years ended December 31, 2014, 2013, and 2012, were a loss of Ps. 291 million, a loss of Ps. 362 million, and a gain of Ps. 6 million, respectively, which were recorded in the results of each year.

ITEM 12. DESCRIPTION OF SECURITIES OTHER THAN EQUITY SECURITIES

ITEM 12A. DEBT SECURITIES

Not applicable.

ITEM 12B. WARRANTS AND RIGHTS

Not applicable.

ITEM 12C. OTHER SECURITIES

Not applicable.

ITEM 12D. AMERICAN DEPOSITARY SHARES

The Bank of New York Mellon serves as the depositary for our ADSs. Holders of our ADSs, evidenced by ADRs, are required to pay various fees to the depositary, and the depositary may refuse to provide any service for which a fee is assessed until the applicable fee has been paid.

ADS holders are required to pay the depositary amounts in respect of expenses incurred by the depositary or its agents on behalf of ADS holders, including expenses arising from compliance with applicable law, taxes or other governmental charges, cable, telex and facsimile transmission, or the conversion of foreign currency into U.S. dollars. The depositary may decide in its sole discretion to seek payment by either billing holders or by deducting the fee from one or more cash dividends or other cash distributions.

ADS holders are also required to pay additional fees for certain services provided by the depositary, as set forth in the table below.

Depositary service

Issuance and delivery of ADSs, including in connection with share distributions, stock splits

Distribution of dividends(1)

Withdrawal of shares underlying ADSs

Fee payable by ADS holders

Up to US\$ 5.00 per 100 ADSs (or portion thereof)

Up to US\$ 0.02 per ADS

Up to US\$ 5.00 per 100 ADSs (or portion thereof)

As of the date of this annual report, holders of our ADSs were not required to pay additional fees with respect to this service.

Direct and indirect payments by the depositary

The depositary pays us an agreed amount, which includes reimbursements for certain expenses we incur in connection with the ADS program. These reimbursable expenses include legal and accounting fees, listing fees, investor relations expenses and fees payable to service providers for the distribution of material to ADS holders. For the year ended December 31, 2014, this amount was US\$ 491,465.

ITEMS 13-14. NOT APPLICABLE

ITEM 15. CONTROLS AND PROCEDURES

(a) Disclosure Controls and Procedures

We have evaluated, with the participation of our principal executive officer and principal financial officer, the effectiveness of our disclosure controls and procedures as of December 31, 2014. There are inherent limitations to the effectiveness of any system of disclosure controls and procedures, including the possibility of human error and the circumvention or overriding of the controls and procedures. Accordingly, even effective disclosure controls and procedures can only provide reasonable assurance of achieving their control objectives. Based upon our evaluation, our principal executive officer and principal financial officer concluded that our disclosure controls and procedures were effective to provide reasonable assurance that information required to be disclosed by us in the reports that we file or submit under the Securities Exchange Act of 1934, as amended (or the Exchange Act) is recorded, processed, summarized and reported, within the time periods specified in the applicable rules and forms, and that it is accumulated and communicated to our management, including our principal executive officer and principal financial officer, as appropriate to allow timely decisions regarding required disclosure.

(b) Management's annual report on internal control over financial reporting

Our management is responsible for establishing and maintaining adequate internal control over financial reporting, as such term is defined in Rules 13a-15(f) and 15d-15(f) under the Exchange Act. Under the supervision and with the participation of our management, including our principal executive officer and principal financial officer, we conducted an evaluation of the effectiveness of our internal control over financial reporting based on the framework in "Internal Control—Integrated Framework," as issued by the Committee of Sponsoring Organizations of the Treadway Commission.

Our internal control over financial reporting is a process designed to provide reasonable assurance regarding the reliability of financial reporting and the preparation of financial statements for external purposes in accordance with international financial reporting standards. Our internal control over financial reporting includes those policies and procedures that (i) pertain to the maintenance of records that, in reasonable detail, accurately and fairly reflect the transactions and dispositions of our assets, (ii) provide reasonable assurance that transactions are recorded as necessary to permit preparation of financial statements in accordance with international financial reporting standards, and that our receipts and expenditures are being made only in accordance with authorizations of our management and directors, and (iii) provide reasonable assurance regarding prevention or timely detection of unauthorized acquisition, use, or disposition of our assets that could have a material effect on our financial statements.

Because of its inherent limitations, internal control over financial reporting may not prevent or detect misstatements. Also, projections of any evaluation of effectiveness to future periods are subject to the risk that controls may become inadequate because of changes in conditions, or that the degree of compliance with the policies or procedures may deteriorate. Based on our evaluation under the 2013 framework in "Internal Controls—Integrated Framework," as issued by the Committee of Sponsoring Organizations of the Treadway Commission, our management concluded that our internal control over financial reporting was effective as of December 31, 2014.

Our management's assessment and conclusion on the effectiveness of internal control over financial reporting as of December 31, 2014 did not identify any material changes in our internal control over financial reporting.

The effectiveness of our internal control over financial reporting as of December 31, 2014 has been audited by Mancera, S.C., a member practice of Ernst & Young Global, an independent registered public accounting firm, as stated in its report included herein.

(c) Attestation Report of the Registered Public Accounting Firm

REPORT OF INDEPENDENT REGISTERED PUBLIC ACCOUNTING FIRM ON INTERNAL CONTROL OVER FINANCIAL REPORTING

The Board of Directors and Shareholders of Fomento Económico Mexicano, S.A.B. de C.V.:

We have audited Fomento Económico Mexicano, S.A.B. de C.V. and subsidiaries' internal control over financial reporting as of December 31, 2014, based on criteria established in Internal Control—Integrated Framework issued by the Committee of Sponsoring Organizations of the Treadway Commission (the 2013 Framework) (the COSO criteria). Fomento Económico Mexicano, S.A.B. de C.V. and subsidiaries' management is responsible for maintaining effective internal control over financial reporting, and for its assessment of the effectiveness of internal control over financial reporting included in the accompanying Management's Annual Report on Internal Control over Financial Reporting. Our responsibility is to express an opinion on the Company's internal control over financial reporting based on our audit.

We conducted our audit in accordance with the standards of the Public Company Accounting Oversight Board (United States). Those standards require that we plan and perform the audit to obtain reasonable assurance about whether effective internal control over financial reporting was maintained in all material respects. Our audit included obtaining an understanding of internal control over financial reporting, assessing the risk that a material weakness exists, testing and evaluating the design and operating effectiveness of internal control based on the assessed risk, and performing such other procedures as we considered necessary in the circumstances. We believe that our audit provides a reasonable basis for our opinion.

A company's internal control over financial reporting is a process designed to provide reasonable assurance regarding the reliability of financial reporting and the preparation of financial statements for external purposes in accordance with International Financial Reporting Standards, as issued by the International Accounting Standard Board. A company's internal control over financial reporting includes those policies and procedures that (1) pertain to the maintenance of records that, in reasonable detail, accurately and fairly reflect the transactions and dispositions of the assets of the company; (2) provide reasonable assurance that transactions are recorded as necessary to permit preparation of financial statements in accordance with International Financial Reporting Standards as issued by the International Accounting Standard Board, and that receipts and expenditures of the company are being made only in accordance with authorizations of management and directors of the company; and (3) provide reasonable assurance regarding prevention or timely detection of unauthorized acquisition, use, or disposition of the company's assets that could have a material effect on the financial statements.

Because of its inherent limitations, internal control over financial reporting may not prevent or detect misstatements. Also, projections of any evaluation of effectiveness to future periods are subject to the risk that the controls may become inadequate because of changes in conditions, or that the degree of compliance with the policies or procedures may deteriorate.

In our opinion, Fomento Económico Mexicano, S.A.B. de C.V. and subsidiaries maintained, in all material respects, effective internal control over financial reporting as of December 31, 2014, based on the COSO criteria.

We also have audited, in accordance with the standards of the Public Company Accounting Oversight Board (United States), the consolidated statements of financial position of Fomento Económico Mexicano, S.A.B. de C.V. and subsidiaries as of December 31, 2014 and 2013, and the related consolidated income statements, consolidated statements of comprehensive income, consolidated statements of changes in equity and consolidated statements of cash flows for each of the three years in the period ended December 31, 2014 and our report dated April 21, 2015 expressed an unqualified opinion thereon.

Mancera, S.C. A member practice of Ernst & Young Global Limited

/s/ Agustín Aguilar Laurents

Monterrey, Mexico April 21, 2015

(d) Changes in Internal Control over Financial Reporting

There has been no change in our internal control over financial reporting during 2014 that has materially affected, or is reasonably likely to materially affect, our internal control over financial reporting.

ITEM 16A. AUDIT COMMITTEE FINANCIAL EXPERT

Our shareholders and our board of directors have designated José Manuel Canal Hernando, an independent director under the Mexican Securities Law and applicable U.S. Securities Laws and NYSE listing standards, as an "audit committee financial expert" within the meaning of this Item 16A. See "Item 6. Directors, Senior Management and Employees—Directors."

ITEM 16B. CODE OF ETHICS

We have adopted a code of ethics, within the meaning of this Item 16B of Form 20-F. Our code of ethics applies to our principal executive officer, principal financial officer, principal accounting officer and persons performing similar functions as well as to our directors and other officers and employees. Our code of ethics is available on our website at www.femsa.com. If we amend the provisions of our code of ethics that apply to our principal executive officer, principal financial officer, principal accounting officer and persons performing similar functions, or if we grant any waiver of such provisions, we will disclose such amendment or waiver on our website at the same address.

ITEM 16C. PRINCIPAL ACCOUNTANT FEES AND SERVICES

Audit and Non-Audit Fees

For the fiscal years ended December 31, 2014, 2013 and 2012, Mancera, S.C., a member practice of Ernst & Young Global Limited, was our auditor.

The following table summarizes the aggregate fees billed to us in 2014, 2013 and 2012 by Mancera, S.C., which is an independent registered public accounting firm, during the fiscal years ended December 31, 2014, 2013 and 2012:

	Year e	er 31,	
	2014	2013	2012
	(in milli	ons of Mexica	n pesos)
Audit fees	Ps. 101	Ps. 101	Ps. 88
Audit-related fees	3	10	5
Tax fees	15	12	9
Other fees	5	6	5
Total	Ps. 124	Ps. 129	Ps. 107

Audit fees. Audit fees in the above table represent the aggregate fees billed in connection with the audit of our annual financial statements, as well as to other limited procedures in connection with our quarterly financial information and other statutory and regulatory audit activities.

Audit-related fees. Audit-related fees in the above table are the aggregate fees billed for assurance and other services related to the performance of the audit, mainly in connection with bond issuance processes and other special audits and reviews.

Tax fees. Tax fees in the above table are fees billed for services based upon existing facts and prior transactions in order to document, compute, and obtain government approval for amounts included in tax filings such as value-added tax return assistance and transfer pricing documentation.

Other fees. Other fees in the above table include mainly fees billed for due diligence services.

Audit Committee Pre-Approval Policies and Procedures

We have adopted pre-approval policies and procedures under which all audit and non-audit services provided by our external auditors must be pre-approved by the audit committee as set forth in the Audit Committee's charter. Any service proposals submitted by external auditors need to be discussed and approved by the Audit Committee during its meetings, which take place at least four times a year. Once the proposed service is approved, we or our subsidiaries formalize the engagement of services. The approval of any audit and non-audit services to be provided by our external auditors is specified in the minutes of our Audit Committee. In addition, the members of our board of directors are briefed on matters discussed by the different committees of our board of directors.

ITEM 16D. NOT APPLICABLE

ITEM 16E. PURCHASES OF EQUITY SECURITIES BY THE ISSUER AND AFFILIATED PURCHASERS

We did not purchase any of our equity securities in 2014. The following table presents purchases by trusts that we administer in connection with our stock incentive plans, which purchases may be deemed to be purchases by an affiliated purchaser of us. See "Item 6. Directors, Senior Management and Employees —EVA Stock Incentive Plan."

Purchases of Equity Securities

				Maximum Number (or
			Total Number of	Appropriate U.S.
			Shares (or Units)	dollar Value) of Shares
	Total	Average	Purchased as	(or
	Number of	Price	Part of Publicly	Units) that May Yet
	BD Units	Paid per	Announced Plans	Be Purchased Under
<u>Period</u>	Purchased	BD Units	or Programs	the Plans or Programs
April 2014	517,855	Ps. 111.99		

ITEM 16F. NOT APPLICABLE

ITEM 16G. CORPORATE GOVERNANCE

Pursuant to Rule 303A.11 of the Listed Company Manual of the NYSE, we are required to provide a summary of the significant ways in which our corporate governance practices differ from those required for U.S. companies under the NYSE listing standards. We are a Mexican corporation with shares listed on the Mexican Stock Exchange. Our corporate governance practices are governed by our bylaws, the Mexican Securities Law and the regulations issued by the CNBV. We also disclose the extent of compliance with the *Código de Mejores Prácticas Corporativas* (Mexican Code of Best Corporate Practices), which was created by a group of Mexican business leaders and was endorsed by the CNBV.

The table below discloses the significant differences between our corporate governance practices and the NYSE standards.

NYSE Standards

Directors independence: A majority of the board of directors must be independent.

Executive sessions: Non-management directors must meet at regularly scheduled executive sessions without management.

Nominating/Corporate Governance Committee: A nominating/corporate governance committee composed entirely of independent directors is required.

Compensation Committee: A compensation committee composed entirely independent directors is required.

Our Corporate Governance Practices

Directors independence: Pursuant to the Mexican Securities Law, we are required to have a board of directors with a maximum of 21 members, 25% of whom must be independent.

The Mexican Securities Law sets forth, in article 26, the definition of "independence," which differs from the one set forth in Section 303A.02 of the Listed Company Manual of the NYSE. Generally, under the Mexican Securities Law, a director is not independent if such director: (i) is an employee or a relevant officer of the company or its subsidiaries; (ii) is an individual with significant influence over the company or its subsidiaries; (iii) is a shareholder or participant of the controlling group of the company; (iv) is a client, supplier, debtor, creditor, partner or employee of an important client, supplier, debtor or creditor of the company; or (v) is a family member of any of the aforementioned persons.

In accordance with the Mexican Securities Law, our shareholders are required to make a determination as to the independence of our directors at an ordinary meeting of our shareholders, though the CNBV may challenge that determination. Our board of directors is not required to make a determination as to the independence of our directors.

Executive sessions: Under our bylaws and applicable Mexican law, our non-management and independent directors are not required to meet in executive sessions.

Our bylaws state that the board of directors will meet at least four times a year, following the end of each quarter, to discuss our operating results and progress in achieving strategic objectives. Our board of directors can also hold extraordinary meetings.

Nominating/Corporate Governance Committee: We are not required to have a nominating committee, and the Mexican Code of Best Corporate Practices does not provide for a nominating committee.

However, Mexican law requires us to have a Corporate Practices Committee. Our Corporate Practices Committee is composed of three members, and as required by the Mexican Securities Law and our bylaws, the three members are independent, and its chairman is elected at the shareholders' meeting.

Compensation Committee: We do not have a committee that exclusively oversees compensation issues. Our Corporate Practices Committee, composed entirely of independent directors, reviews and recommends management compensation programs in order to ensure that they are aligned with shareholders' interests and corporate performance.

NYSE Standards

Audit Committee: Listed companies must have an audit committee satisfying the independence and other requirements of Rule 10A-3 under the Exchange Act and the NYSE independence standards.

Equity compensation plan: Equity compensation plans require shareholder approval, subject to limited exemptions.

Code of business conduct and ethics: Corporate governance guidelines and a code of conduct and ethics are required, with disclosure of any waiver for directors or executive officers.

ITEM 16H. NOT APPLICABLE

ITEM 17. NOT APPLICABLE

ITEM 18. FINANCIAL STATEMENTS

See pages F-1 through F-174, incorporated herein by reference.

Our Corporate Governance Practices

Audit Committee: We have an Audit Committee of four members, as required by the Mexican Securities Law. Each member of the Audit Committee is an independent director, and its chairman is elected at the shareholders' meeting.

Equity compensation plan: Shareholder approval is not required under Mexican law or our bylaws for the adoption and amendment of an equity compensation plan. Such plans should provide for general application to all executives. Our current equity compensation plans have been approved by our board of directors.

Code of business conduct and ethics: We have adopted a code of ethics, within the meaning of Item 16B of SEC Form 20-F. Our code of ethics applies to our Chief Executive Officer, Chief Financial Officer and persons performing similar functions as well as to our directors and other officers and employees. Our code of ethics is available on our website at www.femsa.com. If we amend the provisions of our code of ethics that apply to our Chief Executive Officer, Chief Financial Officer and persons performing similar functions, or if we grant any waiver of such provisions, we will disclose such amendment or waiver on our website at the same address.

ITEM 19. EXHIBITS

- Bylaws (estatutos sociales) of Fomento Económico Mexicano, S.A.B. de C.V., approved on April 22, 2008, together with an English translation thereof (incorporated by reference to Exhibit 1.1 of FEMSA's Annual Report on Form 20-F filed on June 30, 2008 (File No. 333-08752)).
- 1.2 Share Exchange Agreement by and between Heineken Holding N.V., Heineken N.V., Compañía Internacional de Bebidas, S.A. de C.V., Emprex and FEMSA dated as of January 11, 2010 (incorporated by reference to Exhibit 1.2 of FEMSA's Annual Report on Form 20-F filed on June 25, 2010 (File No. 333-08752)).
- 1.3 First Amendment to Share Exchange Agreement by and between Heineken Holding N.V., Heineken N.V., Compañía Internacional de Bebidas, S.A. de C.V., Emprex and FEMSA dated as of April 26, 2010 (incorporated by reference to Exhibit 1.3 of FEMSA's Annual Report on Form 20-F filed on June 25, 2010 (File No. 333-08752)).
- 1.4 Corporate Governance Agreement, dated April 30, 2010, between Heineken Holding N.V., Heineken N.V., L'Arche Green N.V., FEMSA and CB Equity. (incorporated by reference to Exhibit 1.4 of FEMSA's Annual Report on Form 20-F filed on April 27, 2012 (File No. 333-08752)).
- 2.1 Deposit Agreement, as further amended and restated as of May 11, 2007, among FEMSA, The Bank of New York Mellon (formerly The Bank of New York), and all owners and holders from time to time of any American Depositary Receipts, including the form of American Depositary Receipt (incorporated by reference to FEMSA's registration statement on Form F-6 filed on April 30, 2007 (File No. 333-142469)).
- 2.2 Specimen certificate representing a BD Unit, consisting of one Series B Share, two Series D-B Shares and two Series D-L Shares, together with an English translation (incorporated by reference to FEMSA's registration statement on Form F-4 filed on April 9, 1998 (File No. 333-8618)).
- 2.3 Indenture dated as of February 5, 2010 among Coca-Cola FEMSA and The Bank of New York Mellon (incorporated by reference to Exhibit 2.2 to Coca-Cola FEMSA's Annual Report on Form 20-F filed on June 10, 2010 (File No. 1-12260)).
- 2.4 First Supplemental Indenture dated as of February 5, 2010 among Coca-Cola FEMSA and The Bank of New York Mellon and the Bank of New York Mellon (Luxembourg) S.A. (incorporated by reference to Exhibit 2.3 to Coca-Cola FEMSA's Annual Report on Form 20-F filed on June 10, 2010 (File No. 1-12260)).
- 2.5 Second Supplemental Indenture dated as of April 1, 2011 among Coca-Cola FEMSA, Propimex, S. de R.L. de C.V. (formerly Propimex, S.A. de C.V.), as Guarantor, and The Bank of New York Mellon (incorporated by reference to Coca-Cola FEMSA's Annual Report on Form 20-F filed on June 17, 2011 (File No. 001-12260)).
- 2.6 Indenture dated as of April 8, 2013 between FEMSA, as Issuer, and The Bank of New York Mellon, as Trustee, Security Registrar, Paying Agent, and Transfer Agent (incorporated by reference to Exhibit 4.1 of FEMSA's registration statement on Form F-3 filed on April 9, 2013 (File No. 333-187806)).
- 2.7 First Supplemental Indenture, dated as of May 10, 2013, between FEMSA, as Issuer, and The Bank of New York Mellon, as Trustee, Security Registrar, Paying Agent and Transfer Agent, and The Bank of New York Mellon SA/NV, Dublin Branch, as Irish Paying Agent, including the form of global note therein (incorporated by reference to Exhibit 1.4 of FEMSA's registration statement on Form 8-A filed on May 17, 2013 (File No. 001-35934)).
- Third Supplemental Indenture dated as of September 6, 2013 among Coca-Cola FEMSA, as issuer, Propimex, S. de R.L. de C.V. (formerly Propimex, S.A. de C.V.), as existing guarantor, Comercializadora La Pureza de Bebidas, S. de R.L. de C.V., Grupo Embotellador Cimsa, S. de R.L. de C.V., Refrescos Victoria del Centro, S. de R.L. de C.V., Servicios Integrados Inmuebles del Golfo, S. de R.L. de C.V. and Yoli de Acapulco, S.A. de C.V., as additional guarantors, and The Bank of New York Mellon, as trustee, security registrar, paying agent and transfer agent (incorporated by reference to Exhibit 4.7 to Coca-Cola FEMSA's Registration Statement on Form F-3 filed on November 8, 2013 (File No.333-187275)).

- 2.9 Fourth Supplemental Indenture dated as of October 18, 2013 among Coca-Cola FEMSA, as issuer, Propimex, S. de R.L. de C.V., Comercializadora La Pureza de Bebidas, S. de R.L. de C.V., Grupo Embotellador Cimsa, S. de R.L. de C.V., Refrescos Victoria del Centro, S. de R.L. de C.V., Servicios Integrados Inmuebles del Golfo, S. de R.L. de C.V. and Yoli de Acapulco, S.A. de C.V., as existing guarantors, Controladora Interamericana de Bebidas, S. de R.L. de C.V., as additional guarantor, and The Bank of New York Mellon, as trustee, security registrar, paying agent and transfer agent (incorporated by reference to Exhibit 4.8 to Coca-Cola FEMSA's Registration Statement on Form F-3 filed on November 8, 2013 (File No. 333-187275)).
- 2.10 Fifth Supplemental Indenture dated as of November 26, 2013 among Coca-Cola FEMSA, as issuer, Propimex, S. de R.L. de C.V., Comercializadora La Pureza de Bebidas, S. de R.L. de C.V., Grupo Embotellador Cimsa, S. de R.L. de C.V., Refrescos Victoria del Centro, S. de R.L. de C.V., Servicios Integrados Inmuebles del Golfo, S. de R.L. de C.V., Yoli de Acapulco, S.A. de C.V. and Controladora Interamericana de Bebidas, S. de R.L. de C.V., as guarantors, and The Bank of New York Mellon, as trustee, security registrar, paying agent and transfer agent (incorporated by reference to Exhibit 4.1 to Coca-Cola FEMSA's Form 6-K filed on December 5, 2013 (File No.1-2260)).
- 2.11 Sixth Supplemental Indenture dated as of January 21, 2014 among Coca-Cola FEMSA, as issuer, Propimex, S. de R.L. de C.V., Comercializadora La Pureza de Bebidas, S. de R.L. de C.V., Grupo Embotellador Cimsa, S. de R.L. de C.V., Refrescos Victoria del Centro, S. de R.L. de C.V., Servicios Integrados Inmuebles del Golfo, S. de R.L. de C.V., Yoli de Acapulco, S.A. de C.V. and Controladora Interamericana de Bebidas, S. de R.L. de C.V., as guarantors, and The Bank of New York Mellon, as trustee, security registrar, paying agent and transfer agent (incorporated by reference to Exhibit 4.1 to Coca-Cola FEMSA's Form 6-K filed on January 27, 2014 (File No.1-2260)).
- 3.1 Amended Voting Trust Agreement among certain principal shareholders of FEMSA together with an English translation (incorporated by reference to FEMSA's Schedule 13D as amended filed on August 11, 2005 (File No. 005-54705)).
- 4.1 Amended and Restated Shareholders' Agreement, dated as of July 6, 2002, by and among CIBSA, Emprex, The Coca-Cola Company and Inmex (incorporated by reference to Coca-Cola FEMSA's Annual Report on Form 20-F filed on June 27, 2003 (File No. 1-12260)).
- 4.2 Amendment, dated May 6, 2003, to the Amended and Restated Shareholders' Agreement dated July 6, 2002, among CIBSA, Emprex, The Coca-Cola Company, Inmex, Atlantic Industries, Dulux CBAI 2003 B.V. and Dulux CBEXINMX 2003 B.V. (incorporated by reference to Exhibit 4.14 to Coca-Cola FEMSA's Annual Report on Form 20-F filed on June 27, 2003 (File No. 1-12260)).
- 4.3 Second Amendment, dated February 1, 2010, to the Amended and Restated Shareholders' Agreement dated July 6, 2002, among CIBSA, Emprex, The Coca-Cola Company, Inmex and Dulux CBAI 2003 B.V. (incorporated by reference to Exhibit 4.3 to Coca-Cola FEMSA's Annual Report on Form 20-F filed on June 10, 2010 (File No. 1-12260)).
- 4.4 Amended and Restated Bottler Agreement, dated June 21, 2003, between Coca-Cola FEMSA and The Coca-Cola Company with respect to operations in the southeast of Mexico (incorporated by reference to Exhibit 4.3 to Coca-Cola FEMSA's Annual Report on Form 20-F filed on April 5, 2004 (File No. 1-12260)).
- 4.5 Supplemental Agreement, dated June 21, 1993, between Coca-Cola FEMSA and The Coca-Cola Company with respect to operations in the southeast of Mexico (with English translation) (incorporated by reference to Exhibit 10.3 to Coca-Cola FEMSA's Registration Statement on Form F-1 filed on August 13, 1993 (File No. 333-67380)).
- 4.6 Amended and Restated Bottler Agreement, dated June 21, 2003, between Coca-Cola FEMSA and The Coca-Cola Company with respect to operations in the southeast of Mexico (incorporated by reference to Coca-Cola FEMSA's Annual Report on Form 20-F filed on April 5, 2004 (File No. 1-12260)).

- 4.7 Supplemental Agreement, dated June 21, 1993, between Coca-Cola FEMSA and The Coca-Cola Company with respect to operations in the southeast of Mexico (with English translation) (incorporated by reference to Exhibit 10.4 to Coca-Cola FEMSA's Registration Statement on Form F-1 filed on August 13, 1993 (File No. 333-67380)).
- 4.8 Amendments, dated May 17 and July 20, 1995, to Bottler Agreement and Letter of Agreement, dated August 22, 1994, each with respect to operations in Argentina between Coca-Cola FEMSA and The Coca-Cola Company (with English translation) (incorporated by reference to Exhibit 10.3 to Coca-Cola FEMSA's Annual Report on Form 20-F filed on June 28, 1996 (File No. 1-12260)).
- 4.9 Bottler Agreement, dated December 1, 1995, between Coca-Cola FEMSA and The Coca-Cola Company with respect to operations in SIRSA (with English translation) (incorporated by reference to Exhibit 10.4 to Coca-Cola FEMSA's Annual Report on Form 20-F filed on June 28, 1996 (File No. 1-12260)).
- 4.10 Supplemental Agreement, dated December 1, 1995, between Coca-Cola FEMSA and The Coca-Cola Company with respect to operations in SIRSA (with English translation) (incorporated by reference to Exhibit 10.6 to Coca-Cola FEMSA's Annual Report on Form 20-F filed on June 28, 1996 (File No. 1-12260)).
- 4.11 Amendment, dated February 1, 1996, to Bottler Agreement between Coca-Cola FEMSA and The Coca-Cola Company with respect to operations in SIRSA, dated December 1, 1995 (with English translation) (incorporated by reference to Exhibit 10.5 to Coca-Cola FEMSA's Annual Report on Form 20-F filed on June 28, 1996 (File No. 1-12260)).
- 4.12 Amendment, dated May 22, 1998, to Bottler Agreement with respect to the former SIRSA territory, dated December 1, 1995, between Coca-Cola FEMSA and The Coca-Cola Company (with English translation) (incorporated by reference to Exhibit 4.12 to Coca-Cola FEMSA's Annual Report on Form 20-F filed on June 20, 2001 (File No. 1-12260)).
- 4.13 Supply Agreement, dated June 21, 1993, between Coca-Cola FEMSA and FEMSA Empaques (incorporated by reference to FEMSA's registration statement on Form F-4 filed on April 9, 1998 (File No. 333-8618)).
- 4.14 Bottler Agreement and Side Letter dated June 1, 2005, between Panamco Golfo, S.A. de C.V. and The Coca-Cola Company with respect to operations in Golfo, Mexico (English translation) (incorporated by reference to Exhibit 4.7 to Coca-Cola FEMSA's Annual Report on Form 20-F filed on April 18, 2006 (File No. 1-12260)).
- 4.15 Bottler Agreement and Side Letter dated June 1, 2005, between Panamco Baijo, S.A. de C.V., and The Coca-Cola Company with respect to operations in Baijo, Mexico (English translation). (incorporated by reference to Exhibit 4.8 to Coca-Cola FEMSA's Annual Report on Form 20-F filed on April 18, 2006 (File No. 1-12260)).
- 4.16 Coca-Cola Tradename License Agreement dated June 21, 1993, between Coca-Cola FEMSA and The Coca-Cola Company (with English translation) (incorporated by reference to FEMSA's Registration Statement on Form F-4 filed on April 9, 1998 (File No. 333-8618)).
- 4.17 Amendment to the Trademark License Agreement, dated December 1, 2002, entered by and among Administración de Marcas, S.A. de C.V., as proprietor, and The Coca-Cola Export Corporation Mexico branch, as licensee (incorporated by reference to Panamco's Quarterly Report on Form 10-Q for the period ended March 31, 2003 (File No. 1-2290)).
- Trademark Sub-License Agreement, dated January 4, 2003, entered by and among Panamco Golfo, S.A. de C.V., as licensor, and The Coca-Cola Company, as licensee (incorporated by reference to Panamco's Quarterly Report on Form 10-Q for the period ended March 31, 2003 (File No. 1-12290)).
- 4.19 Trademark Sub-License Agreement, dated January 4, 2003, entered by and among Panamco Bajio, S.A. de C.V., as licensor, and The Coca-Cola Company, as licensee (incorporated by reference to Panamco's Quarterly Report on Form 10-Q for the period ended March 31, 2003 (File No. 1-12290)).

- Supply Agreement dated April 3, 1998, between ALPLA Fábrica de Plásticos, S.A. de C.V. and Industria Embotelladora de México, S.A. de C.V. (with English translation) (incorporated by reference to Exhibit 4.18 to Coca-Cola FEMSA's Annual Report on Form 20-F filed on July 1, 2002 (File No. 1-12260)).
- 4.21 Services Agreement, dated November 7, 2000, between Coca-Cola FEMSA and FEMSA Logística (with English translation) (incorporated by reference to Exhibit 4.15 to Coca-Cola FEMSA's Annual Report on Form 20-F filed on June 20, 2001 (File No. 1-12260)).
- 4.22 Promotion and Non-Compete Agreement, dated March 11, 2003, entered by and among The Coca-Cola Export Corporation Mexico branch and Panamco Bajio, S.A. de C.V. (with English translation) (incorporated by reference to Panamco's Quarterly Report on Form 10-Q for the period ended March 31, 2003 (File No. 1-12290)).
- 4.23 Promotion and Non-Compete Agreement, dated March 11, 2003, entered by and among The Coca-Cola Export Corporation Mexico branch and Panamco Golfo, S.A. de C.V. (with English translation) (incorporated by reference to Panamco's Quarterly Report on Form 10-Q for the period ended March 31, 2003 (File No. 1-12290)).
- 4.24 Memorandum of Understanding, dated as of March 11, 2003, by and among Panamco, as seller, and The Coca-Cola Company, as buyer (incorporated by reference to Panamco's Quarterly Report on Form 10-Q for the period ended March 31, 2003 (File No. 1-12290)).
- 4.25 Bottler Agreement, dated August 22, 1994, between Coca-Cola FEMSA and The Coca-Cola Company with respect to operations in Argentina (with English translation) (incorporated by reference to Exhibit 10.1 to Coca-Cola FEMSA's Annual Report on Form 20-F filed on June 30, 1995 (File No. 1-12260)).
- 4.26 Supplemental Agreement, dated August 22, 1994, between Coca-Cola FEMSA and The Coca-Cola Company with respect to operations in Argentina (with English translation) (incorporated by reference to Exhibit 10.2 to Coca-Cola FEMSA's Annual Report on Form 20-F filed on June 30, 1995 (File No. 1-12260)).
- 4.27 The Coca-Cola Company Memorandum to Steve Heyer from Jose Antonio Fernández, dated December 22, 2002 (incorporated by reference to Exhibit 10.1 to FEMSA's Registration Statement on Amendment No. 1 to the Form F-3 filed on September 20, 2004 (File No. 333-117795)).
- 4.28 Shareholders Agreement dated as of January 25, 2013, by and among CCFPI, Coca-Cola South Asia Holdings, Inc., Coca-Cola Holdings (Overseas) Limited and Controladora de Inversiones en Bebidas Refrescantes, S.L. (incorporated by reference to Exhibit 4.27 to Coca-Cola FEMSA's Annual Report on Form 20-F filed on March 15, 2013 (File No. 1-12260)).
- 8.1 Significant Subsidiaries.
- 12.1 CEO Certification pursuant to Section 302 of the Sarbanes-Oxley Act of 2002, dated April 21, 2015.
- 12.2 CFO Certification pursuant to Section 302 of the Sarbanes-Oxley Act of 2002, dated April 21, 2015.
- 13.1 Officer Certification pursuant to Section 906 of the Sarbanes-Oxley Act of 2002, dated April 21, 2015.
- 23.1 Consent of Mancera, S.C.
- 23.2 Consent of KPMG Accountants N.V.

SIGNATURE

The registrant hereby certifies that it meets all of the requirements for filing on Form 20-F and that it has duly caused and authorized the undersigned to sign this annual report on its behalf.

Date: April 21, 2015

Fomento Económico Mexicano, S.A.B. de C.V.

By: /s/ Daniel Alberto Rodríguez Cofré
Daniel Alberto Rodríguez Cofré
Chief Financial and Corporate Officer

FOMENTO ECONÓMICO MEXICANO, S.A.B. DE C.V. AND SUBSIDIARIES MONTERREY, N.L., MÉXICO INDEX TO FINANCIAL STATEMENTS

Audited consolidated financial statements of Fomento Económico Mexicano, S.A.B. de C.V.

Report of Mancera S.C., A Member Practice of Ernst & Young Global	F-1
Consolidated statements of financial position as of December 31, 2014 and 2013	F-2
Consolidated income statements for the years ended December 31, 2014, 2013 and 2012	F-3
Consolidated statements of comprehensive income for the years ended December 31, 2014, 2013 and 2012	F-4
Consolidated statements of changes in equity for the years ended December 31, 2014, 2013 and 2012	F-5
Consolidated statements of cash flows for the years ended December 31, 2014, 2013 and 2012	F-6
Notes to the audited consolidated financial statements	F-7
Audited consolidated financial statements of Heineken N.V.	
Report of KPMG Accountants N.V.	F-105
Consolidated income statements for the years ended December 31, 2014, 2013 and 2012	F-106
Consolidated statements of comprehensive income for the years ended December 31, 2014, 2013 and 2012	F-107
Consolidated statements of financial position as of December 31, 2014 and 2013	F-108
Consolidated statements of cash flows for the years ended December 31, 2014, 2013 and 2012	F-109
Consolidated statements of changes in equity for the years ended December 31, 2014, 2013 and 2012	F-110
Notes to the audited consolidated financial statements	F-113

REPORT OF INDEPENDENT REGISTERED PUBLIC ACCOUNTING FIRM

The Board of Directors and Shareholders of Fomento Económico Mexicano, S.A.B. de C.V.

We have audited the accompanying consolidated statements of financial position of Fomento Económico Mexicano, S.A.B. de C.V. and its subsidiaries as of December 31, 2014 and 2013, and the related consolidated income statements, consolidated statements of comprehensive income, consolidated statements of changes in equity and consolidated statements of cash flows for each of the three years in the period ended December 31, 2014. These financial statements are the responsibility of the Company's management. Our responsibility is to express an opinion on these financial statements based on our audits. We did not audit the consolidated financial statements of Heineken N.V. (a corporation in which the Company has a 12.53% interest) which is majority owned by Heineken Holding N.V. (a corporation in which the Company has a 14.94% interest) (collectively "Heineken"). In the consolidated financial statements, the Company's investment in Heineken is stated at Ps. 83,710 and Ps. 80,351 million at December 31, 2014 and 2013, respectively, and the Company's equity in the net income of Heineken is stated at Ps. 5,244, Ps. 4,587 and Ps. 8,311 million for the three years in the period ended December 31, 2014. Those statements were audited by other auditors whose report has been furnished to us, and our opinion, insofar as it relates to the amounts included for Heineken, is based solely on the report of the other auditors.

We conducted our audits in accordance with the standards of the Public Company Accounting Oversight Board (United States). Those standards require that we plan and perform the audit to obtain reasonable assurance about whether the financial statements are free of material misstatement. An audit includes examining, on a test basis, evidence supporting the amounts and disclosures in the financial statements. An audit also includes assessing the accounting principles used and significant estimates made by management, as well as evaluating the overall financial statement presentation. We believe that our audits and the report of other auditors provide a reasonable basis for our opinion.

In our opinion, based on our audits and the report of other auditors, the consolidated financial statements referred to above present fairly, in all material respects, the consolidated financial position of Fomento Económico Mexicano, S.A.B. de C.V. and its subsidiaries as of December 31, 2014 and 2013, and the consolidated results of their operations and their cash flows for each of the three years in the period ended December 31, 2014, in conformity with International Financial Reporting Standards as issued by the International Accounting Standards Board.

We have also audited, in accordance with the standards of the Public Company Accounting Oversight Board (United States), Fomento Económico Mexicano, S.A.B. de C.V. and its subsidiaries' internal control over financial reporting as of December 31, 2014, based on criteria established in Internal Control-Integrated Framework issued by the Committee of Sponsoring Organizations of the Treadway Commission (2013 Framework) and our report dated April 21, 2015 expressed an unqualified opinion thereon.

Mancera, S.C. A member practice of Ernst & Young Global Limited

/s/ Agustin Aguilar Laurents

Monterrey, N.L., Mexico April 21, 2015

FOMENTO ECONÓMICO MEXICANO, S.A.B. DE C.V. AND SUBSIDIARIES MONTERREY, N.L., MEXICO

Consolidated Statements of Financial Position

As of December 31, 2014 and 2013.

Amounts expressed in millions of U.S. dollars (\$) and in millions of Mexican pesos (Ps.)

	Note	December 2014 ^(*)	December 2014	December 2013
ASSETS				
Current Assets:				
Cash and cash equivalents	5	\$ 2,407	Ps. 35,497	Ps. 27,259
Investments	6	10	144	126
Accounts receivable, net	7	939	13,842	12,798
Inventories	8	1,167	17,214	18,289
Recoverable taxes		544	8,030	9,141
Other current financial assets	9	176	2,597	3,977
Other current assets	9	121	1,788	1,979
Total current assets		5,364	79,112	73,569
Investments in associates and joint ventures	10	6,926	102,159	98,330
Property, plant and equipment, net	11	5,127	75,629	73,955
Intangible assets, net	12	6,883	101,527	103,293
Deferred tax assets	24	426	6,278	3,792
Other financial assets	13	444	6,551	2,753
Other assets, net	13	333	4,917	3,500
TOTAL ASSETS		\$25,503	Ps. 376,173	Ps. 359,192
LIABILITIES AND EQUITY				
Current Liabilities:				
Bank loans and notes payable	18	\$ 30	Ps. 449	Ps. 529
Current portion of long-term debt	18	75	1,104	3,298
Interest payable		33	482	409
Suppliers		1,794	26,467	26,632
Accounts payable		527	7,778	6,911
Taxes payable		554	8,177	6,745
Other current financial liabilities	25	330	4,862	4,345
Total current liabilities		3,343	49,319	48,869
Long-Term Liabilities:				
Bank loans and notes payable	18	5,623	82,935	72,921
Post-employment and other long-term employee benefits	16	285	4,207	4,074
Deferred tax liabilities	24	247	3,643	2,993
Other financial liabilities	25	22	328	1,668
Provisions and other long-term liabilities	25	382	5,619	6,117
Total long-term liabilities		6,559	96,732	87,773
Total liabilities		9,902	146,051	136,642
Equity:				
Controlling interest:				
Capital stock		227	3,347	3,346
Additional paid-in capital		1,739	25,649	25,433
Retained earnings		9,974	147,122	130,840
Cumulative other comprehensive (loss) income		(383)	(5,645)	(227)
Total controlling interest		11,557	170,473	159,392
Non-controlling interest in consolidated subsidiaries	21	4,044	59,649	63,158
Total equity		15,601	230,122	222,550
TOTAL LIABILITIES AND EQUITY		\$25,503	Ps. 376,173	Ps. 359,192

^(*) Convenience translation to U.S. dollars (\$) – See Note 2.2.3

The accompanying notes are an integral part of these consolidated statements of financial position.

FOMENTO ECONÓMICO MEXICANO, S.A.B. DE C.V. AND SUBSIDIARIES MONTERREY, N.L., MEXICO

Consolidated Income Statements

For the years ended December 31, 2014, 2013 and 2012.

Amounts expressed in millions of U.S. dollars (\$) and in millions of Mexican pesos (Ps.), except per share amounts.

	Note	2014 (*)	2014		2013		2012
Net sales		\$17,816	Ps. 262,779	Ps.	256,804	Ps.	236,922
Other operating revenues		45	670		1,293		1,387
Total revenues		17,861	263,449		258,097		238,309
Cost of goods sold		10,392	153,278		148,443		137,009
Gross profit		7,469	110,171		109,654		101,300
Administrative expenses		694	10,244		9,963		9,552
Selling expenses		4,679	69,016		69,574		62,086
Other income	19	74	1,098		651		1,745
Other expenses	19	(86)	(1,277)		(1,439)		(1,973)
Interest expense	18	(454)	(6,701))	(4,331)		(2,506)
Interest income		58	862		1,225		783
Foreign exchange loss, net		(61)	(903)		(724)		(176)
Monetary position loss, net		(22)	(319)		(427)		(13)
Market value gain on financial instruments		5	73		8		8
Income before income taxes and share of the profit of associates and joint ventures							
accounted for using the equity method		1,610	23,744		25,080		27,530
Income taxes	24	424	6,253		7,756		7,949
Share of the profit of associates and joint ventures accounted for using the equity							
method, net of taxes	10	348	5,139		4,831		8,470
Consolidated net income		\$ 1,534	Ps. 22,630	Ps.	22,155	Ps.	28,051
Attributable to:							
Controlling interest		1,132	16,701		15,922		20,707
Non-controlling interest		402	5,929		6,233		7,344
Consolidated net income		\$ 1,534	Ps. 22,630	Ps.	22,155	Ps.	28,051
Basic net controlling interest income:							
Per series "B" share	23	\$ 0.06	Ps. 0.83	Ps.	0.79	Ps.	1.03
Per series "D" share	23	0.07	1.04		1.00		1.30
Diluted net controlling interest income:							
Per series "B" share	23	0.06	0.83		0.79		1.03
Per series "D" share	23	0.07	1.04		0.99		1.29

^(*) Convenience translation to U.S. dollars (\$) – See Note 2.2.3

The accompanying notes are an integral part of these consolidated income statements.

FOMENTO ECONÓMICO MEXICANO, S.A.B. DE C.V. AND SUBSIDIARIES MONTERREY, N.L., MEXICO

Consolidated Statements of Comprehensive Income

For the years ended December 31, 2014, 2013 and 2012.

Amounts expressed in millions of U.S. dollars (\$) and in millions of Mexican pesos (Ps.)

	Note	2014 (*)	2014	2013	2012
Consolidated net income		\$1,534	Ps. 22,630	Ps. 22,155	Ps. 28,051
Other comprehensive income:					
Items that may be reclassified to consolidated net income, net of tax:					
Unrealized loss on available for sale securities	6	_	_	(2)	(2)
Valuation of the effective portion of derivative financial instruments		33	493	(246)	(243)
Exchange differences on the translation of foreign operations and associates		(831)	(12,256)	1,151	(5,250)
Share of other comprehensive income of associates and joint ventures	10	30	441	(2,629)	(781)
Total items that may be reclassified		(768)	(11,322)	(1,726)	(6,276)
Items that will not to be reclassified to consolidated net income in subsequent periods, net of					
tax:					
Remeasurements of the net defined benefit liability	16	(24)	(361)	(112)	(279)
Total items that will not be reclassified		(24)	(361)	(112)	(279)
Total other comprehensive loss, net of tax		(792)	(11,683)	(1,838)	(6,555)
Consolidated comprehensive income, net of tax		\$ 742	Ps. 10,947	Ps. 20,317	Ps. 21,496
Controlling interest comprehensive income		765	11,283	15,030	15,638
Reattribution to non-controlling interest of other comprehensive income by acquisition of					
Grupo YOLI		_	_	(36)	_
Reattribution to non-controlling interest of other comprehensive income by acquisition of FOQUE		_	_	_	29
Controlling interest, net of reattribution		\$ 765	Ps. 11,283	Ps. 14,994	Ps. 15,667
Non-controlling interest comprehensive income		(23)	(336)	5,287	5,858
Reattribution from controlling interest of other comprehensive income by acquisition of		(-)	()	-, -	,,,,,,
Grupo YOLI		_	_	36	_
Reattribution from controlling interest of other comprehensive income by acquisition of					
FOQUE				<u> </u>	(29)
Non-controlling interest, net of reatribution		\$ (23)	Ps. (336)	Ps. 5,323	Ps. 5,829
Consolidated comprehensive income, net of tax		\$ 742	Ps. 10,947	Ps. 20,317	Ps. 21,496

^(*) Convenience translation to U.S. dollars (\$) – See Note 2.2.3

The accompanying notes are an integral part of these consolidated statements of comprehensive income.

FOMENTO ECONÓMICO MEXICANO, S.A.B. DE C.V. AND SUBSIDIARIES MONTERREY, N.L., MEXICO

Consolidated Statements of Changes in Equity

For the years ended December 31, 2014, 2013 and 2012.

Amounts expressed in millions of Mexican pesos (Ps.)

	Capital Stock	Additional Paid-in Capital	Retained Earnings	Unrealized Gain (Loss) on Available for sale Securities	Valuation of the Effective Portion of Derivative Financial Instrument	Exchange Differences on the Translation of Foreign Operations and Associates	Remeasurements of the Net Defined Benefit Liability	Total Controlling Interest	Non- Controlling Interest	Total Equity
Balances at January 1, 2012	Ps. 3,345	Ps. 20,656	Ps. 114,487	Ps. 4	Ps. 365	Ps. 5,717	Ps. (352)	Ps. 144,222	Ps. 47,949	Ps. 192,171
Net income			20,707					20,707	7,344	28,051
Other comprehensive income, net of tax				(2)	(17)	(3,725)	(1,296)	(5,040)	(1,515)	(6,555)
Comprehensive income			20,707	(2)	(17)	(3,725)	(1,296)	15,667	5,829	21,496
Dividends declared			(6,200)					(6,200)	(2,986)	(9,186)
Issuance (repurchase) of shares associated with share-based payment plans	1	(50)						(49)	(12)	(61)
Acquisition of Grupo Fomento Queretano through issuance of Coca-Cola FEMSA shares (see Note										
4)		2,134			1	(31)	1	2,105	4,172	6,277
Other transactions of non-controlling interest									(50)	(50)
Other movements of equity method of associates,			(400)					(400)		(400)
net of taxes	2.246		(486)					(486)		(486)
Balances at December 31, 2012	3,346	22,740	128,508	2	349	1,961	(1,647)	155,259	54,902	210,161
Net income			15,922					15,922	6,233	22,155
Other comprehensive income, net of tax				(2)	(170)	(1,214)	458	(928)	(910)	(1,838)
Comprehensive income			15,922	(2)	(170)	(1,214)	458	14,994	5,323	20,317
Dividends declared			(13,368)					(13,368)	(3,125)	(16,493)
Issuance (repurchase) of shares associated with share-based payment plans		(172)						(172)	(7)	(179)
Acquisition of Grupo Yoli through issuance of Coca-Cola FEMSA shares (see Note 4)		2,865			2	32	2	2,901	5,120	8,021
Other acquisitions (see Note 4)								_	430	430
Increase in share of non-controlling interest								_	515	515
Other movements of equity method of associates,										
net of taxes			(222)					(222)		(222)
Balances at December 31, 2013	3,346	25,433	130,840		181	779	(1,187)	159,392	63,158	222,550
Net income			16,701					16,701	5,929	22,630
Other comprehensive income, net of tax					126	(4,412)	(1,132)	(5,418)	(6,265)	(11,683)
Comprehensive income			16,701		126	(4,412)	(1,132)	11,283	(336)	10,947
Dividends declared								_	(3,152)	(3,152)
Issuance (repurchase) of shares associated with										
share-based payment plans	1	216						217	(21)	196
Other movements of equity method of associates, net of taxes			(419)					(419)		(419)
Balances at December 31, 2014	Ps. 3,347	Ps. 25,649	Ps. 147,122	Ps. —	Ps. 307	Ps. (3,633)	Ps. (2,319)	Ps. 170,473	Ps. 59,649	Ps. 230,122

The accompanying notes are an integral part of these consolidated statements of changes in equity.

FOMENTO ECONÓMICO MEXICANO, S.A.B. DE C.V. AND SUBSIDIARIES MONTERREY, N.L., MEXICO

Consolidated Statements of Cash Flows

For the years ended December 31, 2014, 2013 and 2012.

Amounts expressed in millions of U.S. dollars (\$) and in millions of Mexican pesos (Ps.)

	2014 (*)	2014	2013	2012
Cash flows from operating activities:	ф 4 OFO	D 00.000	D 20.011	D 00.000
Income before income taxes	\$ 1,958	Ps. 28,883	Ps. 29,911	Ps. 36,000
Adjustments for:	1.4	209	750	1 602
Non-cash operating expenses Employee profit sharing	14 77	1,138	752 1,936	1,683 1,650
Depreciation	612	9,029	8,805	7,175
Amortization	67	985	891	7,175
Loss (gain) on sale of long-lived assets		7	(41)	(132)
Gain on sale of shares	<u> </u>		(1 1)	(2,148)
Disposal of long-lived assets	10	153	122	133
Impairment of long-lived assets	10	145	_	384
Share of the profit of associates and joint ventures accounted for using the equity	10	1-15		501
method, net of taxes	(348)	(5,139)	(4,831)	(8,470)
Interest income	(58)	(862)	(1,225)	(783)
Interest expense	454	6,701	4,331	2,506
Foreign exchange loss, net	61	903	724	176
Monetary position loss, net	22	319	427	13
Market value (gain) on financial instruments	(5)	(73)	(8)	(8)
Cash flow from operating activities before changes in operating accounts and employee				
profit sharing	2,874	42,398	41,794	38,894
Accounts receivable and other current assets	(336)	(4,962)	(1,948)	(746)
Other current financial assets	118	1,736	(1,508)	(977)
Inventories	(76)	(1,122)	(1,541)	(2,289)
Derivative financial instruments	17	245	402	(17)
Suppliers and other accounts payable	468	6,910	517	3,833
Other long-term liabilities	(155)	(2,308)	(109)	(18)
Other current financial liabilities	54	793	417	329
Post-employment and other long-term employee benefits	(28)	(416)	(317)	(209)
Cash generated from operations	2,936	43,274	37,707	38,800
Income taxes paid	(401)	(5,910)	(8,949)	(8,015)
Net cash generated by operating activities	2,535	37,364	28,758	30,785
Cash flows from investing activities:	2,000	37,304	20,730	30,703
Acquisition of Grupo Fomento Queretano, net of cash acquired (see Note 4)	<u></u>			(1,114)
Acquisition of Grupo Yoli, net of cash acquired (see Note 4)	_	_	(1,046)	(1,114)
Acquisition of Companhia Fluminense de Refrigerantes, net of cash acquired (see Note	<u>—</u>	<u> </u>	(1,040)	<u> </u>
4)	_	_	(4,648)	
Acquisition of Spaipa S.A. Industria Brasileira de Bebidas, net of cash acquired (see	_	_	(4,040)	
Note 4)		_	(23,056)	
Other acquisitions, net of cash acquired (see Note 4)	_	_	(3,021)	
Investment in shares of Coca-Cola FEMSA Philippines, Inc. CCFPI (see Note 10)	_	_	(8,904)	
Other investments in associates and joint ventures (see Note 10)	(4)	(58)	(335)	(1,207)
Disposals of subsidiaries and associates, net of cash	_	-	—	1,055
Purchase of investments	(41)	(607)	(118)	(2,808)
Proceeds from investments	40	589	1,488	2,534
Interest received	59	863	1,224	777
Derivative financial instruments	(2)	(25)	119	94
Dividends received from associates and joint ventures	132	1,949	1,759	1,697
Long-lived assets acquisitions	(1,152)	(16,985)	(16,380)	(14,844)
Proceeds from the sale of long-lived assets	14	209	252	362
Acquisition of intangible assets	(48)	(706)	(1,077)	(441)
Investment in other assets	(54)	(796)	(1,436)	(1,264)
Investment in other financial assets	(3)	(41)	(52)	_
Collection in other financial assets			_	516
Net cash used in investing activities	(1,059)	(15,608)	(55,231)	(14,643)
Cash flows from financing activities:	(1,000)	(13,000)	(00,201)	(1.,0.0)
Proceeds from borrowings	363	5,354	78,907	14,048
Payments of bank loans	(388)	(5,721)	(39,962)	(5,872)
Interest paid	(270)	(3,984)	(3,064)	(2,172)
Derivative financial instruments	(154)	(2,267)	(5,004)	(209)
Dividends paid	(214)	(3,152)	(16,493)	(9,186)
Acquisition of non-controlling interests	(=14)	(0,102)	(10,400)	(6)
Increase in shares of non-controlling interest	_	_	515	
Other financing activities	33	482	(16)	(21)
Net cash (used in) generated by financing activities	(630)	(9,288)	20,584	(3,418)
iver casar (asea in) Renerated by initalicitik activities	(030)	(3,400)	20,304	(3,410

Increase (decrease) in cash and cash equivalents	846	12,468	(5,889)	12,724
Initial balance of cash and cash equivalents	1,848	27,259	36,521	25,841
Effects of exchange rate changes and inflation effects on cash and cash equivalents held in				
foreign currencies	(287)	(4,230)	(3,373)	(2,044)
Ending balance of cash and cash equivalents	\$ 2,407	Ps. 35,497	Ps. 27,259	Ps. 36,521

(*) Convenience translation to U.S. dollars (\$) – see Note 2.2.3

The accompanying notes are an integral part of these consolidated statements of cash flow.

FOMENTO ECONÓMICO MEXICANO, S.A.B. DE C.V. AND SUBSIDIARIES MONTERREY, N.L., MEXICO

Notes to the Consolidated Financial Statements

As of December 31, 2014, 2013 and 2012.

Amounts expressed in millions of U.S. dollars (\$) and in millions of Mexican pesos (Ps.)

Note 1. Activities of the Company

Fomento Económico Mexicano, S.A.B. de C.V. ("FEMSA") is a Mexican holding company. The principal activities of FEMSA and its subsidiaries (the "Company"), as an economic unit, are carried out by operating subsidiaries and companies under direct and indirect holding company subsidiaries (the "Subholding Companies") of FEMSA.

The following is a description of the activities of the Company as of the date of the issuance of these consolidated financial statements, together with the ownership interest in each Subholding Company:

% Ownership

	% Ow	nership	
Subholding Company	December 31, 2014	December 31, 2013	Activities
Coca-Cola FEMSA, S.A.B. de C.V. and subsidiaries	47.9% (1)	47.9% (1)	Production, distribution and marketing of certain Coca-
("Coca-Cola FEMSA")	(63.0% of	(63.0% of	Cola trademark beverages in Mexico, Guatemala,
	the voting	the voting	Nicaragua, Costa Rica, Panama, Colombia, Venezuela,
	shares)	shares)	Brazil, Argentina and Philippines (see Note 10). At
			December 31, 2014, The Coca-Cola Company (TCCC)
			indirectly owns 28.1% of Coca-Cola FEMSA's capital
			stock. In addition, shares representing 24.0% of Coca-
			Cola FEMSA's capital stock are traded on the Bolsa
			Mexicana de Valores (Mexican Stock Exchange "BMV").
			Its American Depositary Shares ("ADS") trade on the
			New York Stock Exchange, Inc (NYSE).
FEMSA Comercio, S.A. de C.V. and subsidiaries ("FEMSA Comercio")	100%	100%	Operation of chains of small-box retail formats in Mexico, Colombia and the United States, mainly under the trade
			name "OXXO."
CB Equity, LLP ("CB Equity")	100%	100%	This Company holds Heineken N.V. and Heineken Holding N.V. shares, which represents in the aggregate a 20% economic interest in both entities ("Heineken Company").
Other companies	100%	100%	Companies engaged in the production and distribution of coolers, commercial refrigeration equipment and plastic cases; as well as transportation logistics and maintenance services to FEMSA's subsidiaries and to third parties.

⁽¹⁾ The Company controls Coca-Cola FEMSA's relevant activities.

Note 2. Basis of Preparation

2.1 Statement of compliance

The consolidated financial statements have been prepared in accordance with International Financial Reporting Standards ("IFRS") as issued by the International Accounting Standards Board ("IASB").

The Company's consolidated financial statements and notes were authorized for issuance by the Company's Chief Executive Officer Carlos Salazar Lomelín and Chief Financial and Administrative Officer Javier Astaburuaga Sanjines on February 20, 2015. Those consolidated financial statements and notes were then approved by the Company's Board of Directors on February 25, 2015 and by the Shareholders on March 19, 2015. The accompanying consolidated financial statements were approved for issuance in the Company's annual report on Form 20-F by the Company's Chief Executive Officer and Chief Financial and Administrative Officer on April 21, 2015, and subsequent events have been considered through that date (See Note 28).

2.2 Basis of measurement and presentation

The consolidated financial statements have been prepared on the historical cost basis, except for the following:

- Available-for-sale investments.
- Derivative financial instruments.
- Long-term notes payable on which fair value hedge accounting is applied.
- Trust assets of post-employment and other long-term employee benefit plans.

The financial statements of subsidiaries whose functional currency is the currency of a hyperinflationary economy are stated in terms of the measuring unit current at the end of the reporting period.

2.2.1 Presentation of consolidated income statement

The Company classifies its costs and expenses by function in the consolidated income statement, in order to conform to the industry practices where the Company operates. Information about expenses by their nature is disclosed in notes of these financial statements.

2.2.2 Presentation of consolidated statements of cash flows

The Company's consolidated statement of cash flows is presented using the indirect method.

2.2.3 Convenience translation to U.S. dollars (\$)

The consolidated financial statements are stated in millions of Mexican pesos ("Ps.") and rounded to the nearest million unless stated otherwise. However, solely for the convenience of the readers, the consolidated statement of financial position as of December 31, 2014, the consolidated income statement, the consolidated statement of comprehensive income and consolidated statement of cash flows for the year ended December 31, 2014 were converted into U.S. dollars at the exchange rate of 14.7500 Mexican pesos per U.S. dollar as published by the U.S. Federal Reserve Board in its H.10 Weekly Release of Foreign Exchange Rates as of that date. This arithmetic conversion should not be construed as representation that the amounts expressed in Mexican pesos may be converted into U.S. dollars at that or any other exchange rate.

2.3 Critical accounting judgments and estimates

In the application of the Company's accounting policies, which are described in Note 3, management is required to make judgments, estimates and assumptions about the carrying amounts of assets and liabilities that are not readily apparent from other sources. The estimates and associated assumptions are based on historical experience and other factors that are considered to be relevant. Actual results may differ from these estimates.

The estimates and underlying assumptions are reviewed on an ongoing basis. Revisions to accounting estimates are recognized in the period in which the estimate is revised if the revision affects only that period or in the period of the revision and future periods if the revision affects both current and future periods.

2.3.1 Key sources of estimation uncertainty

The following are the key assumptions concerning the future and other key sources of estimation uncertainty at the end of the reporting period that have a significant risk of causing a material adjustment to the carrying amounts of assets and liabilities within the next financial year. Existing circumstances and assumptions about future developments, however, may change due to market changes or circumstances arising beyond the control of the Company. Such changes are reflected in the assumptions when they occur.

2.3.1.1 Impairment of indefinite lived intangible assets, goodwill and depreciable long-lived assets

Intangible assets with indefinite lives including goodwill are subject to annual impairment tests. An impairment exists when the carrying value of an asset or cash generating unit (CGU) exceeds its recoverable amount, which is the higher of its fair value less costs to sell and its value in use. The fair value less costs to sell calculation is based on available data from binding sales transactions in arm's length transactions of similar assets or observable market prices less incremental costs for disposing of the asset. In order to determine whether such assets are impaired, the Company initially calculates an estimation of the value in use of the cash-generating units to which such assets have been allocated. The value in use calculation requires management to estimate the future cash flows expected to arise from the cash-generating unit and a suitable discount rate in order to calculate present value. The Company reviews annually the carrying value of its intangible assets with indefinite lives and goodwill for impairment based on recognized valuation techniques. While the Company believes that its estimates are reasonable, different assumptions regarding such estimates could materially affect its evaluations. Impairment losses are recognized in current earnings in the period the related impairment is determined. The key assumptions used to determine the recoverable amount for the Company's CGUs, including a sensitivity analysis, are further explained in Notes 3.16 and 12.

The Company assesses at each reporting date whether there is an indication that an asset may be impaired. If any indication exists, or when annual impairment testing for an asset is required, the Company estimates the asset's recoverable amount. When the carrying amount of an asset or CGU exceeds its recoverable amount, the asset is considered impaired and is written down to its recoverable amount. In assessing value in use, the estimated future cash flows are discounted to their present value using a pre-tax discount rate that reflects current market assessments of the time value of money and the risks specific to the asset. In determining fair value less costs to sell, recent market transactions are taken into account, if available. If no such transactions can be identified, an appropriate valuation model is used. These calculations are corroborated by valuation multiples, quoted share prices for publicly traded subsidiaries or other available fair value indicators.

2.3.1.2 Useful lives of property, plant and equipment and intangible assets with defined useful lives

Property, plant and equipment, including returnable bottles as they are expected to provide benefits over a period of more than one year, as well as intangible assets with defined useful lives are depreciated/amortized over their estimated useful lives. The Company bases its estimates on the experience of its technical personnel as well as based on its experience in the industry for similar assets, see Notes 3.12, 3.14, 11 and 12.

2.3.1.3 Post-employment and other long-term employee benefits

The Company regularly evaluates the reasonableness of the assumptions used in its post-employment and other long-term employee benefit computations. Information about such assumptions is described in Note 16.

2.3.1.4 Income taxes

Deferred income tax assets and liabilities are determined based on the differences between the financial statement carrying amounts and the tax basis of assets and liabilities. The Company regularly reviews its deferred tax assets for recoverability, and records a deferred tax asset based on its judgment regarding the probability of historical taxable income continuing in the future, projected future taxable income and the expected timing of the reversals of existing temporary differences, see Note 24.

2.3.1.5 Tax, labor and legal contingencies and provisions

The Company is subject to various claims and contingencies related to tax, labor and legal proceedings as described in Note 25. Due to their nature, such legal proceedings involve inherent uncertainties including, but not limited to, court rulings, negotiations between affected parties and governmental actions. Management periodically assesses the probability of loss for such contingencies and accrues a provision and/or discloses the relevant circumstances, as appropriate. If the potential loss of any claim or legal proceeding is considered probable and the amount can be reasonably estimated, the Company accrues a provision for the estimated loss. Management's judgement must be excercised to determine the likelihood of such a loss and an estimate of the amount, due to the subjective nature of the loss.

2.3.1.6 Valuation of financial instruments

The Company is required to measure all derivative financial instruments at fair value.

The fair values of derivative financial instruments are determined considering quoted prices in recognized markets. If such instruments are not traded, fair value is determined by applying techniques based upon technical models supported by sufficient reliable and verifiable data, recognized in the financial sector. The Company bases its forward price curves upon market price quotations. Management believes that the chosen valuation techniques and assumptions used are appropriate in determining the fair value of financial instruments, see Note 20.

2.3.1.7 Business combinations

Acquisitions of businesses are accounted for using the acquisition method. The consideration transferred in a business combination is measured at fair value, which is calculated as the sum of the acquisition-date fair values of the assets transferred by the Company, liabilities assumed by the Company to the former owners of the acquiree and the equity interests issued by the Company in exchange for control of the acquiree.

At the acquisition date, the identifiable assets acquired and the liabilities assumed are recognized at their fair value, except that:

- Deferred tax assets or liabilities, and assets or liabilities related to employee benefit arrangements are recognized and measured in accordance with IAS 12, *Income Taxes* and IAS 19, *Employee Benefits*, respectively;
- Liabilities or equity instruments related to share-based payment arrangements of the acquiree or share-based payment arrangements of the Company entered into to replace share-based payment arrangements of the acquiree are measured in accordance with IFRS 2, *Share-based Payment* at the acquisition date, see Note 3.24; and
- Assets (or disposal groups) that are classified as held for sale in accordance with IFRS 5, *Non-current Assets Held for Sale and Discontinued Operations* are measured in accordance with that Standard.

Management's judgement must be exercised to determine the fair value of assets acquired and liabilities assumed.

Goodwill is measured as the excess of the sum of the consideration transferred, the amount of any non-controlling interests in the acquiree, and the fair value of the Company previously held equity interest in the acquiree (if any) over the net of the acquisition-date amounts of the identifiable assets acquired and the liabilities assumed. If, after reassessment, the net of the acquisition-date amounts of the identifiable assets acquired and liabilities assumed exceeds the sum of the consideration transferred, the amount of any non-controlling interests in the acquiree and the fair value of the Company previously held interest in the acquiree (if any), the excess is recognized immediately in profit or loss as a bargain purchase gain.

For each business combination, with respect to the non-controlling present ownership interests in the acquiree that entitle their holders to a proportionate share of net assets in liquidation, the Company elects whether to measure such interest at fair value or at the proportionate share of the acquiree's identifiable net assets.

2.3.1.8 Investments in associates

If the Company holds, directly or indirectly, 20 per cent or more of the voting power of the investee, it is presumed that it has significant influence, unless it can be clearly demonstrated that this is not the case. If the Company holds, directly or indirectly, less than 20 per cent of the voting power of the investee, it is presumed that the Company does not have significant influence, unless such influence can be clearly demonstrated. Decisions regarding the propriety of utilizing the equity method of accounting for a less than 20 per cent-owned corporate investee requires a careful evaluation of voting rights and their impact on the Company's ability to exercise significant influence. Management considers the existence of the following circumstances which may indicate that the Company is in a position to exercise significant influence over a less than 20 per cent-owned corporate investee:

- Representation on the board of directors or equivalent governing body of the investee;
- Participation in policy-making processes, including participation in decisions about dividends or other distributions;
- Material transactions between the Company and the investee;
- Interchange of managerial personnel; or
- Provision of essential technical information.

Management also considers the existence and effect of potential voting rights that are currently exercisable or currently convertible when assessing whether the Company has significant influence.

In addition, the Company evaluates certain indicators that provide evidence of significant influence, such as:

- Whether the extent of the Company's ownership is significant relative to other shareholders (i.e., a lack of concentration of other shareholders);
- · Whether the Company's significant shareholders, fellow subsidiaries, or officers hold additional investment in the investee; and
- Whether the Company is a part of significant investee committees, such as the executive committee or the finance committee.

2.3.1.9 Joint arrangements

An arrangement can be a joint arrangement even though not all of its parties have joint control of the arrangement. When the Company is a party to an arrangement it shall assess whether the contractual arrangement gives all the parties, or a group of the parties, control of the arrangement collectively; joint control exists only when decisions about the relevant activities require the unanimous consent of the parties that control the arrangement collectively.

Management needs to apply judgment when assessing whether all the parties, or a group of the parties, have joint control of an arrangement. When assessing joint control, management considers the following facts and circumstances:

- a) Whether all the parties or a group of the parties, control the arrangement, considering definition of joint control, as described in Note 3.11.2; and
- b) Whether decisions about the relevant activities require the unanimous consent of all the parties, or of a group of the parties.

As mentioned in Note 10, on January 25, 2013, Coca-Cola FEMSA closed the acquisition of 51% of Coca-Cola FEMSA Philippines, Inc (CCFPI) (formerly Coca-Cola Bottlers Philippines, Inc.). Coca-Cola FEMSA jointly controls CCFPI with TCCC. This is based on the following factors: (i) during the initial four-year period, some relevant activities require joint approval between Coca-Cola FEMSA and TCCC; and (ii) potential voting rights to acquire the remaining 49% of CCFPI are not likely to be exercised in the foreseeable future due to the fact that the call option is "out of the money" as of December 31, 2014 and 2013.

2.3.1.10 Venezuela exchange rates

As is further explained in Note 3.3 below, the exchange rate used to account for foreign currency denominated monetary items arising in Venezuela, and also the exchange rate used to translate the financial statements of the Company's Venezuelan subsidiary for group reporting purposes are both key sources of estimation uncertainty in preparing the accompanying consolidated financial statements.

2.4 Changes in accounting policies

The Company has adopted the following new IFRS and amendments to IFRS, during 2014:

- Amendments to IAS 32, Offsetting Financial Assets and Financial Liabilities
- Amendments to IAS 36, Impairment of Assets
- Amendments to IAS 39, Financial Instruments: Recognition and Measurement
- Annual Improvements 2010-2012 Cycle
- Annual Improvements 2011-2013 Cycle
- IFRIC 21, Levies

The nature and the effect of the changes are further explained below.

Amendments to IAS 32, Offsetting Financial Assets and Financial Liabilities

Amendments to IAS 32, "Offsetting Financial Assets and Financial Liabilities", clarify existing application issues relating to the offsetting requirements. Specifically, the amendments clarify the meaning of 'currently has a legally enforceable right of set-off' and 'simultaneous realization and settlement'. The amendments to IAS 32 are effective for annual periods beginning on or after January 1, 2014, with retrospective application required. The Company adopted these amendments, which had no impact on its consolidated financial statements because the Company's policy for offsetting financial instruments was already in accordance with the amendments made to IAS 32.

Amendments to IAS 36, Impairment of Assets

Amendments to IAS 36 "Impairment of Assets", reduce the circumstances in which the recoverable amount of assets or cash-generating units is required to be disclosed, clarify the disclosures required, and introduce an explicit requirement to disclose the discount rate used in determining impairment (or reversals) where recoverable amount (based on fair value less costs of disposal) is determined using a present value technique. The amendments to IAS 36 are effective for annual periods beginning on or after January 1, 2014.

Amendments to IAS 39, Financial Instruments: Recognition and Measurement

Amendments to IAS 39 "Financial Instruments: Recognition and Measurement" clarify that there is no need to discontinue hedge accounting if a hedging derivative is novated, provided certain criteria are met. A novation indicates an event where

the original parties to a derivative agree that one or more clearing counterparties replace their original counterparty to become the new counterparty to each of the parties. In order to apply the amendments and continue hedge accounting, novation to a central counterparty (CCP) must happen as a consequence of laws or regulations or the introduction of laws or regulations. The amendments to IAS 39 are effective for annual periods beginning on or after January 1, 2014. The Company adopted these amendments and they had no impact on the Company's consolidated financial statements because the Company did not have novated derivatives designated as hedging instruments.

Annual Improvements 2010-2012 Cycle

Annual Improvements 2010-2012 Cycle includes amendments to: IFRS 2 "Share-based payment", by amending the definitions of vesting condition and market condition, and adding definitions for performance condition and service condition, had no impact on the Company's consolidated financial statements derived from these amended definitions; IFRS 3 "Business combinations", which requires contingent consideration that is classified as an asset or a liability to be measured at fair value at each reporting date, which the Company will apply to future business combinations; IFRS 13 "Fair value measurement", clarifying that issuing IFRS 13 and amending IFRS 9 and IAS 39 did not remove the ability to measure certain short-term receivables and payables on an undiscounted basis when the discount amount is immaterial (amends basis for conclusions only), This improvement had no impact because financial instruments that qualify as accounts receivable or accounts payable, when measured at fair value, approximate their carrying value quantified on an undiscounted basis. These amendments are applicable to annual periods beginning on or after July 1, 2014.

Annual Improvements 2011-2013 Cycle

Annual Improvements 2011-2013 Cycle includes amendments to: IFRS 13, clarifying the scope of the portfolio exception of paragraph 52, which permits an entity to measure the fair value of a group of financial assets and financial liabilities on the basis of the price that would be received to sell a net long position for a particular risk exposure or to transfer a net short position for a particular risk exposure in an orderly transaction between market participants at the measurement date under current market conditions. The amendments clarify that the portfolio exception in IFRS 13 can be applied not only to financial assets and financial liabilities, but also to other contracts within the scope of IAS 39. These improvements are applicable to annual periods beginning on or after July 1, 2014. The Company adopted these amendments and they had no impact on the Company's consolidated financial statements, because it has no instruments it manages on a net basis.

IFRIC 21, Levies

IFRIC 21 Levies, provides guidance on when to recognize a liability for a levy imposed by a government, both for levies that are accounted for in accordance with IAS 37 Provisions, Contingent Liabilities and Contingent Assets and those where the timing and amount of the levy is certain. This interpretation is effective for accounting periods beginning on or after January 1, 2014, with early adoption permitted. The Company adopted this interpretation and it had no impact on the financial statements because taxes other than income and consumption taxes are recorded at the time the event giving rise to the payment obligation arises.

Note 3. Significant Accounting Policies

3.1 Basis of consolidation

The consolidated financial statements comprise the financial statements of the Company and its subsidiaries. Control is achieved when the Company is exposed, or has rights, to variable returns from its involvement with the investee and has the ability to affect those returns through its power over the investee.

Specifically, the Company controls an investee if and only if the Company has:

- · Power over the investee (i.e. existing rights that give it the current ability to direct the relevant activities of the investee);
- Exposure, or rights, to variable returns from its involvement with the investee; and
- The ability to use its power over the investee to affect its returns.

When the Company has less than a majority of the voting or similar rights of an investee, the Company considers all relevant facts and circumstances in assessing whether it has power over an investee, including:

- The contractual arrangements with the other vote holders of the investee;
- Rights arising from other contractual arrangements; and
- The Company's voting rights and potential voting rights.

The Company re-assesses whether or not it controls an investee if facts and circumstances indicate that there are changes to one or more of the three elements of control. Consolidation of a subsidiary begins when the Company obtains control over the subsidiary and ceases when the Company loses control of the subsidiary. Assets, liabilities, income and expenses of a subsidiary acquired or disposed of during the year are included in the consolidated financial statements from the date the Company gains control until the date the Company ceases to control the subsidiary.

Consolidated net income and each component of other comprehensive income (OCI) are attributed to the equity holders of the parent of the Company and to the non-controlling interests, even if this results in the non-controlling interests having a deficit balance. When necessary, adjustments are made to the financial statements of subsidiaries to bring their accounting policies into line with the Company's accounting policies. All intercompany assets and liabilities, equity, income, expenses and cash flows have been eliminated in full on consolidation.

3.1.1 Acquisitions of non-controlling interests

Acquisitions of non-controlling interests are accounted for as transactions with owners in their capacity as owners and therefore no goodwill is recognized as a result. Adjustments to non-controlling interests arising from transactions that do not involve the loss of control are measured at carrying amount and reflected in shareholders' equity as part of additional paid-in capital.

3.1.2 Loss of control

Upon the loss of control, the Company derecognizes the assets (including goodwill) and liabilities of the subsidiary, any non-controlling interests, cumulative translation differences recorded in equity and the other components of equity related to the subsidiary. The Company recognizes the fair value of the consideration received, and any surplus or deficit arising on the loss of control is recognized in consolidated net income, including the share by the controlling interest of components previously recognized in other comprehensive income. If the Company retains any interest in the previous subsidiary, then such interest is measured at fair value at the date that control is lost. Subsequently it is accounted for by the equity method or as a financial asset depending on the level of influence retained.

3.2 Business combinations

Business combinations are accounted for using the acquisition method at the acquisition date, which is the date on which control is transferred to the Company. In assessing control, the Company takes into consideration substantive potential voting rights.

The Company measures goodwill at the acquisition date as the fair value of the consideration transferred plus the fair value of any previously-held equity interest in the acquiree and the recognized amount of any non-controlling interests in the acquiree (if any), less the net recognized amount of the identifiable assets acquired and liabilities assumed. If after reassessment, the excess is negative, a bargain purchase gain is recognized in consolidated net income at the time of the acquisition.

The consideration transferred does not include amounts related to the settlement of pre-existing relationships. Such amounts are recognized in consolidated net income of the Company.

Costs related to the acquisition, other than those associated with the issuance of debt or equity securities, that the Company incurs in connection with a business combination are expensed as incurred.

Any contingent consideration payable is recognized at fair value at the acquisition date. If the contingent consideration is classified as equity, it is not remeasured and settlement is accounted for within equity. Otherwise, if after reassessment, subsequent changes to the fair value of the contingent considerations are recognized in consolidated net income.

If the initial accounting for a business combination is incomplete by the end of the reporting period in which the combination occurs, the Company reports provisional amounts for the items for which the accounting is incomplete, and discloses that its allocation is preliminary in nature. Those provisional amounts are adjusted during the measurement period (not greater than 12 months), or additional assets or liabilities are recognized, to reflect new information obtained about facts and circumstances that existed at the acquisition date that, if known, would have affected the amounts recognized at that date.

3.3 Foreign currencies, consolidation of foreign subsidiaries and accounting for investments in associates and joint ventures

In preparing the financial statements of each individual subsidiary and accounting for investments in associates and joint ventures, transactions in currencies other than the individual entity's functional currency (foreign currencies) are recognized at the rates of exchange prevailing at the dates of the transactions. At the end of each reporting period, monetary items denominated in foreign currencies are retranslated at the rates prevailing at that date. Non-monetary items that are measured in terms of historical cost in a foreign currency are not remeasured.

Exchange differences on monetary items are recognized in consolidated net income in the period in which they arise except for:

- The variations in the net investment in foreign subsidiaries generated by exchange rate fluctuation which are included as part of the exchange differences on translation of foreign operations within the cumulative other comprehensive income (loss) item, which is recorded in equity.
- Intercompany financing balances with foreign subsidiaries are considered as long-term investments when there is no plan to pay such financing in the foreseeable future. Monetary position and exchange rate fluctuation regarding this financing is recorded in the exchange differences on translation of foreign operations within the cumulative other comprehensive income (loss) item, which is recorded in equity.
- · Exchange differences on transactions entered into in order to hedge certain foreign currency risks.

For incorporation into the Company's consolidated financial statements, each foreign subsidiary, associates or joint venture's individual financial statements are translated into Mexican pesos, as described as follows:

- For hyperinflationary economic environments, the inflation effects of the origin country are recognized, and subsequently translated into Mexican pesos using the year-end exchange rate for the consolidated statements of financial position and consolidated income statement and comprehensive income; and
- For non-hyperinflationary economic environments, assets and liabilities are translated into Mexican pesos using the year-end exchange rate, equity is translated into Mexican pesos using the historical exchange rate, and the income statement and comprehensive income is translated using the exchange rate at the date of each transaction. The Company uses the average exchange rate of each month only if the exchange rate does not fluctuate significantly.

		Exchange Rates of Local Currencies Translated to Mexican Pesos				
		A	verage Exchang Rate for	e	Exchange	Rate as of
Country or Zone	Functional / Recording Currency	2014	2013	2012	December 31, 2014	December 31, 2013
Guatemala	Quetzal	1.72	1.62	1.68	1.94	1.67
Costa Rica	Colon	0.02	0.03	0.03	0.03	0.03
Panama	U.S. dollar	13.30	12.77	13.17	14.72	13.08
Colombia	Colombian peso	0.01	0.01	0.01	0.01	0.01
Nicaragua	Cordoba	0.51	0.52	0.56	0.55	0.52
Argentina	Argentine peso	1.64	2.34	2.90	1.72	2.01
Venezuela	Bolivar	1.28	2.13	3.06	0.29	2.08
Brazil	Reai	5.66	5.94	6.76	5.54	5.58
Euro Zone	Euro (€)	17.66	16.95	16.92	17.93	17.98
Philippines	Philippine peso	0.30	0.30	0.31	0.33	0.29

The Company has operated under exchange controls in Venezuela since 2003 that affect its ability to remit dividends abroad or make payments other than in local currencies and that may increase the real price of raw materials purchased in local currency. Cash balances of the Company's Venezuela subsidiary which are not readily available for use within the group are disclosed in Note 5.

As of December, 31, 2014, Venezuela's entities were able to convert bolivars to US dollars at one of three legal exchange rates:

- i) The official exchange rate. Used for transactions involving what the Venezuelan government considers to be "essential goods and services".
- ii) SICAD I. Used for certain transactions, including payment of services and payments related to foreign investments in Venezuela, which were transacted at the state-run Supplementary Foreign Currency Administration System (SICAD-I) exchange rate. The SICAD-I determined an alternative exchange rate based on limited periodic sales of US dollars through auction.
- iii) SICAD II. The Venezuelan government enacted a new law in 2014 that authorized an additional method of exchanging Venezuelan bolivars to U.S. dollars at rates other than either the official exchange rate or the SICAD-I exchange rate. SICAD-II was used for certain types of defined transactions not otherwise covered by the official exchange rate or the SICAD-I exchange rate.

As of December 31, 2014, the official exchange rate was 6.30 bolivars per U.S. dollar (2.34 Mexican peso per bolivar), the SICAD-I exchange rate was 12.00 bolivars per US dollar (1.23 Mexican peso per bolivar), and the SICAD-II exchange rate was 49.99 bolivars per US dollar (0.29 Mexican peso per bolivar).

The Company's recognition of its Venezuela operations involves a two-step accounting process in order to translate into bolivars all transactions in a different currency than the Venezuelan currency and then to translate to Mexican Pesos.

Step-one.- Transactions are first recorded in the stand-alone accounts of the Venezuelan subsidiary in its functional currency, that is the bolivars. Any non-bolivar denominated monetary assets or liabilities are translated into bolivar at each balance sheet date using the exchange rate at which the Company expects them to be settled, with the corresponding effect of such translation being recorded in the income statement.

As of December 31, 2014 Coca-Cola FEMSA had US \$ 449 million in monetary liabilities recorded using the official exchange rate. The Company believes that these payables for imports of essential goods should continue to qualify for settlement at the official exchange rate. If there is a change in the official exchange rate in the future, or should we determine these amounts no longer qualify, we will recognize the impact of this change in the income statement.

Step-two.- In order to integrate the results of the Venezuelan operations into the consolidated figures of the Company, such Venezuelan results are translated from Venezuelan bolivars into Mexican pesos. During the first three quarters of 2014, the Company used SICAD-I exchange rate as the rate for the translation of the Venezuelan amounts based on the expectation this would have been the exchange rate at which dividends will be settled. During the fourth quarter, the Company decided to move from SICAD-II of SICAD-II exchange rate to reflect its revised estimate. In accordance with IAS 21 and given the fact that Venezuela is considered a hyper-inflationary economy, we have translated the results for the entire year using SICAD II exchange rate. Prior to 2014, the Company used the official exchange rate of 6.30 and 4.30 bolivars per US dollar in 2013 and 2012, respectively.

As a result of the change in exchange rate applied to translate financial statements during 2014 and the devaluation of Bolivar in 2013, the statement of financial position reflects a reduction in equity of Ps. 11,836 and Ps. 3,700, respectively. These reductions in equity are presented as part of other comprehensive income.

Official exchange rates for Argentina are published by the Argentine Central Bank. The Argentine peso has experienced significant devaluation over the past several years and the government has adopted various rules and regulations since late 2011 that established new restrictive controls on capital flows into the country. These enhanced exchange controls have practically closed the foreign exchange market to retail transactions. It is widely reported that the Argentine peso/U.S. dollar exchange rate in the unofficial market substantially differs from the official foreign exchange rate. The Argentine government could impose further exchange controls or restrictions on the movement of capital and take other measures in the future in response to capital flight or a significant depreciation of the Argentine peso. The Company uses the official exchange rate.

On the disposal of a foreign operation (i.e., a disposal of the Company's entire interest in a foreign operation, or a disposal involving loss of control over a subsidiary that includes a foreign operation, a disposal involving loss of joint control over a joint venture that includes a foreign operation, or a disposal involving loss of significant influence over an associate that includes a foreign operation), all of the exchange differences accumulated in other comprehensive income in respect of that operation attributable to the owners of the Company are recognized in the consolidated income statement.

In addition, in relation to a partial disposal of a subsidiary that does not result in the Company losing control over the subsidiary, the proportionate share of accumulated exchange differences are re-attributed to non-controlling interests and are not recognized in profit or loss. For all other partial disposals (i.e., partial disposals of associates or joint ventures that do not result in the Company losing significant influence or joint control), the proportionate share of the accumulated exchange differences is reclassified to profit or loss.

Goodwill and fair value adjustments on identifiable assets and liabilities acquired arising on the acquisition of a foreign operation are treated as assets and liabilities of the foreign operation and translated at the rate of exchange prevailing at the end of each reporting period. Foreign exchange differences arising are recognized in equity as part of the cumulative translation adjustment.

The translation of assets and liabilities denominated in foreign currencies into Mexican pesos is for consolidation purposes and does not indicate that the Company could realize or settle the reported value of those assets and liabilities in Mexican pesos. Additionally, this does not indicate that the Company could return or distribute the reported Mexican peso value equity to its shareholders.

3.4 Recognition of the effects of inflation in countries with hyperinflationary economic environments

The Company recognizes the effects of inflation on the financial information of its Venezuelan subsidiary that operates in hyperinflationary economic environments (when cumulative inflation of the three preceding years is approaching, or exceeds, 100% or more in addition to other qualitative factors), which consists of:

- Using inflation factors to restate non-monetary assets, such as inventories, property, plant and equipment, intangible assets, including related costs and expenses when such assets are consumed or depreciated;
- Applying the appropriate inflation factors to restate capital stock, additional paid-in capital, net income, retained earnings and items of other comprehensive
 income by the necessary amount to maintain the purchasing power equivalent in the currency of Venezuela on the dates such capital was contributed or
 income was generated up to the date of these consolidated financial statements are presented; and
- Including the monetary position gain or loss in consolidated net income.

The Company restates the financial information of subsidiaries that operate in a hyperinflationary economic environment (Venezuela) using the consumer price index of that country. The Venezuelan economy's cumulative inflation rate for the period 2012-2014, 2011-2013 and 2010-2012 was 210.2%, 139.3% and 94.8%; respectively. While the inflation rate for the period 2010-2012 was less than 100%, it was approaching 100%, and qualitative factors supported its continued classification as a hyper-inflationary economy.

During 2014, the International Monetary Fund (IMF) issued a declaration of censure and called on Argentina to adopt remedial measures to address the quality of its official inflation data. The IMF noted that alternative data sources have shown considerably higher inflation rates than the official data since 2008. Consumer price data reported by Argentina from January 2014 onwards reflect the new national CPI (IPCNu), which differs substantively from the preceding CPI. Because of the differences in geographical coverage, weights, sampling, and methodology, the IPCNu data cannot be directly compared to the earlier CPI-GBA data.

3.5 Cash and cash equivalents and restricted cash

Cash is measured at nominal value and consists of non-interest bearing bank deposits. Cash equivalents consist principally of short-term bank deposits and fixed rate investments, both with maturities of three months or less at the acquisition date and are recorded at acquisition cost plus interest income not yet received, which is similar to market prices.

The Company also maintains restricted cash held as collateral to meet certain contractual obligations (see Note 9.2). Restricted cash is presented within other current financial assets given that the restrictions are short-term in nature.

3.6 Financial assets

Financial assets are classified into the following specified categories: "fair value through profit or loss (FVTPL)," "held-to-maturity investments," "available-for-sale" and "loans and receivables" or as derivatives designated as hedging instruments in an effective hedge, as appropriate. The classification depends on the nature and purpose of holding the financial assets and is determined at the time of initial recognition.

When a financial asset is recognized initially, the Company measures it at its fair value plus, in the case of a financial asset not at fair value through profit or loss, transaction costs that are directly attributable to the acquisition of the financial asset.

The fair value of an asset or a liability is measured using the assumptions that market participants would use when pricing the asset or liability, assuming that market participants act in their economic best interest.

The Company's financial assets include cash, cash equivalents and restricted cash, investments with maturities of greater than three months, loans and receivables, derivative financial instruments and other financial assets.

3.6.1 Effective interest rate method

The effective interest rate method is a method of calculating the amortized cost of loans and receivables and other financial assets (designated as held to-maturity) and of allocating interest income/expense over the relevant period. The effective interest rate is the rate that exactly discounts estimated future cash receipts (including all fees on points paid or received that form an integral part of the effective interest rate, transaction costs and other premiums or discounts) through the expected life of the financial asset, or (where appropriate) a shorter period, to the net carrying amount on initial recognition.

3.6.2 Investments

Investments consist of debt securities and bank deposits with maturities of more than three months at the acquisition date. Management determines the appropriate classification of investments at the time of purchase and assesses such designation as of each reporting date (see Note 6).

3.6.2.1 Available-for-sale investments are those non-derivative financial assets that are designated as available for sale or are not classified as loans and receivables, held to maturity investments or financial assets at fair value through profit or loss. These investments are carried at fair value, with the unrealized gains and losses, net of tax, reported in other comprehensive income. Interest and dividends on investments classified as available-for-sale are included in interest income. The fair values of the investments are readily available based on quoted market prices. The exchange effects of securities available for sale are recognized in the consolidated income statement in the period in which they arise.

3.6.2.2 Held-to maturity investments are those that the Company has the positive intent and ability to hold to maturity, and after initial measurement, such financial assets are subsequently measured at amortized cost, which includes any cost of purchase and premium or discount related to the investment. Subsequently, the premium/discount is amortized over the life of the investment based on its outstanding balance utilizing the effective interest method less any impairment. Interest and dividends on investments classified as held-to maturity are included in interest income.

3.6.3 Loans and receivables

Loans and receivables are non-derivative financial instruments with fixed or determinable payments that are not quoted in an active market. Loans and receivables with a stated term (including trade and other receivables) are measured at amortized cost using the effective interest method, less any impairment.

Interest income is recognized by applying the effective interest rate, except for short-term receivables when the recognition of interest would be immaterial. For the years ended December 31, 2014, 2013 and 2012 the interest income on loans and receivables recognized in the interest income line item within the consolidated income statements is Ps. 47, Ps. 127 and Ps. 87, respectively.

3.6.4 Other financial assets

Other financial assets include long term accounts receivable and derivative financial instruments. Long term accounts receivable with a stated term are measured at amortized cost using the effective interest method, less any impairment.

3.6.5 Impairment of financial assets

Financial assets, other than those at FVTPL, are assessed for indicators of impairment at the end of each reporting period. Financial assets are considered to be impaired when there is objective evidence that, as a result of one or more events that occurred after the initial recognition of the financial asset, (an incurred "loss event") and that loss event has an impact on the estimated future cash flows of the financial assets that can be reliably estimated.

Evidence of impairment may include indicators as follows:

- Significant financial difficulty of the issuer or counterparty; or
- Default or delinquent in interest or principal payments; or

- It becoming probable that the borrower will enter bankruptcy or financial re-organization; or
- The disappearance of an active market for that financial asset because of financial difficulties.

For financial assets carried at amortized cost, the amount of the impairment loss recognized is the difference between the asset's carrying amount and the present value of estimated future cash flows, discounted at the financial asset's original effective interest rate.

The carrying amount of the financial asset is reduced by the impairment loss directly for all financial assets with the exception of trade receivables, where the carrying amount is reduced through the use of an allowance for doubtful accounts. When a trade receivable is considered uncollectible, it is written off against the allowance account. Subsequent recoveries of amounts previously written off are credited against the allowance account. Changes in the carrying amount of the allowance account are recognized in consolidated net income.

No impairment was recognized for the years ended December 31, 2014 and 2013. For the year ended December 31, 2012, the Company recognized impairment of Ps. 384 (see Note 19).

3.6.6 Derecognition

A financial asset (or, where applicable, a part of a financial asset or part of a group of similar financial assets) is derecognized when:

- The rights to receive cash flows from the financial asset have expired, or
- The Company has transferred its rights to receive cash flows from the asset or has assumed an obligation to pay the received cash flows in full without material delay to a third party under a 'pass-through' arrangement; and either (a) the Company has transferred substantially all the risks and rewards of the asset, or (b) the Company has neither transferred nor retained substantially all the risks and rewards of the asset, but has transferred control of the asset.

3.6.7 Offsetting of financial instruments

Financial assets are required to be offset against financial liabilities and the net amount reported in the consolidated statement of financial position if, and only when the Company:

- · Currently has an enforceable legal right to offset the recognized amounts; and
- Intends to settle on a net basis, or to realize the assets and settle the liabilities simultaneously.

3.7 Derivative financial instruments

The Company is exposed to different risks related to cash flows, liquidity, market and third party credit. As a result, the Company contracts different derivative financial instruments in order to reduce its exposure to the risk of exchange rate fluctuations between the Mexican peso and other currencies, and interest rate fluctuations associated with its borrowings denominated in foreign currencies and the exposure to the risk of fluctuation in the costs of certain raw materials.

The Company values and records all derivative financial instruments and hedging activities, in the consolidated statement of financial position as either an asset or liability measured at fair value, considering quoted prices in recognized markets. If such instruments are not traded in a formal market, fair value is determined by applying techniques based upon technical models supported by sufficient, reliable and verifiable market data. Changes in the fair value of derivative financial instruments are recorded each year in current earnings or as a component of cumulative other comprehensive income based on the item being hedged and the effectiveness of the hedge.

3.7.1 Hedge accounting

The Company designates certain hedging instruments, which include derivatives in respect of foreign currency risk, as either fair value hedges or cash flow hedges. Hedges of foreign exchange risk on firm commitments are accounted for as cash flow hedges.

At the inception of the hedge relationship, the Company documents the relationship between the hedging instrument and the hedged item, along with its risk management objectives and its strategy for undertaking various hedge transactions. Furthermore, at the inception of the hedge and on an ongoing basis, the Company documents whether the hedging instrument is highly effective in offsetting changes in fair values or cash flows of the hedged item attributable to the hedged risk.

3.7.2 Cash flow hedges

The effective portion of changes in the fair value of derivatives that are designated and qualify as cash flow hedges is recognized in other comprehensive income and accumulated under the heading valuation of the effective portion of derivative financial instruments. The gain or loss relating to the ineffective portion is recognized immediately in consolidated net income, and is included in the market value (gain) loss on financial instruments line item within the consolidated income statements.

Amounts previously recognized in other comprehensive income and accumulated in equity are reclassified to consolidated net income in the periods when the hedged item is recognized in consolidated net income, in the same line of the consolidated income statement as the recognized hedged item. However, when the hedged forecast transaction results in the recognition of a non-financial asset or a non-financial liability, the gains and losses previously recognized in other comprehensive income and accumulated in equity are transferred from equity and included in the initial measurement of the cost of the non-financial asset or non-financial liability.

Hedge accounting is discontinued when the Company revokes the hedging relationship, when the hedging instrument expires or is sold, terminated, or exercised, or when it no longer qualifies for hedge accounting. Any gain or loss recognized in cumulative other comprehensive income in equity at that time remains in equity and is recognized when the forecast transaction is ultimately recognized in consolidated net income. When a forecast transaction is no longer expected to occur, the gain or loss accumulated in equity is recognized immediately in consolidated net income.

3.7.3 Fair value hedges

The change in the fair value of a hedging derivative is recognized in the consolidated income statement as foreign exchange gain or loss. The change in the fair value of the hedged item attributable to the risk hedged is recorded as part of the carrying value of the hedged item and is also recognized in the consolidated income statement as foreign exchange gain or loss.

For fair value hedges relating to items carried at amortized cost, any adjustment to carrying value is amortized through profit or loss over the remaining term of the hedge using the EIR method. EIR amortization may begin as soon as an adjustment exists and no later than when the hedged item ceases to be adjusted for changes in its fair value attributable to the risk being hedged. If the hedged item is derecognized, the unamortized fair value is recognized immediately in profit or loss.

When an unrecognized firm commitment is designated as a hedged item, the subsequent cumulative change in the fair value of the firm commitment attributable to the hedged risk is recognized as an asset or liability with a corresponding gain or loss recognized in the consolidated net income.

3.8 Fair value measurement

The Company measures financial instruments, such as derivatives, and non-financial assets, at fair value at each balance sheet date. Also, fair values of financial instruments measured at amortized cost are disclosed in Notes 13 and 18.

Fair value is the price that would be received to sell an asset or paid to transfer a liability in an orderly transaction between market participants at the measurement date. The fair value measurement is based on the presumption that the transaction to sell the asset or transfer the liability takes place either:

- In the principal market for the asset or liability; or
- In the absence of a principal market, in the most advantageous market for the asset or liability.

A fair value measurement of a non-financial asset takes into account a market participant's ability to generate economic benefits by using the asset in its highest and best use or by selling it to another market participant that would use the asset in its highest and best use.

The Company uses valuation techniques that are appropriate in the circumstances and for which sufficient data are available to measure fair value, maximizing the use of relevant observable inputs and minimizing the use of unobservable inputs.

All assets and liabilities for which fair value is measured or disclosed in the financial statements are categorized within the fair value hierarchy, described as follows, based on the lowest level input that is significant to the fair value measurement as a whole:

- Level 1 Quoted prices (unadjusted) in active markets for identical assets or liabilities that the reporting entity has the ability to access at the
 measurement date.
- Level 2 Inputs other than quoted prices included within level 1 that are observable for the asset or liability, either directly or indirectly.
- Level 3 Are unobservable inputs for the asset or liability. Unobservable inputs shall be used to measure fair value to the extent that observable inputs are
 not available, thereby allowing for situations in which there is little, if any, market activity for the asset or liability at the measurement date.

For assets and liabilities that are recognized in the financial statements on a recurring basis, the Company determines whether transfers have occurred between Levels in the hierarchy by re-assessing categorization (based on the lowest level input that is significant to the fair value measurement as a whole) at the end of each reporting period.

The Company determines the policies and procedures for both recurring fair value measurements, such as those described in Note 20 and unquoted liabilities such as debt described in Note 18.

For the purpose of fair value disclosures, the Company has determined classes of assets and liabilities on the basis of the nature, characteristics and risks of the asset or liability and the level of the fair value hierarchy as explained above.

3.9 Inventories and cost of goods sold

Inventories are measured at the lower of cost and net realizable value. Net realizable value represents the estimated selling price for inventories less all estimated costs of completion and costs necessary to make the sale.

Inventories represent the acquisition or production cost which is incurred when purchasing or producing a product, and are based on the weighted average cost formula. The operating segments of the Company use inventory costing methodologies to value their inventories, such as the weighted average cost method in Coca-Cola FEMSA and retail method in FEMSA Comercio.

Cost of goods sold is based on average cost of the inventories at the time of sale.

Cost of goods sold in Coca-Cola FEMSA includes expenses related to the purchase of raw materials used in the production process, as well as labor costs (wages and other benefits), depreciation of production facilities, equipment and other costs, including fuel, electricity, equipment maintenance, inspection and plant transfers costs.

Cost of goods sold in FEMSA Comercio includes expenses related to the purchase of goods and services used in the sale process of the Company's products.

3.10 Other current assets

Other current assets, which will be realized within a period of less than one year from the reporting date, are comprised of prepaid assets and agreements with customers.

Prepaid assets principally consist of advances to suppliers of raw materials, advertising, promotional, leasing and insurance costs, and are recognized as other current assets at the time of the cash disbursement. Prepaid assets are carried to the appropriate caption in the income statement when inherent benefits and risks have already been transferred to the Company or services have been received.

The Company has prepaid advertising costs which consist of television and radio advertising airtime paid in advance. These expenses are generally amortized over the period based on the transmission of the television and radio spots. The related production costs are recognized in consolidated net income as incurred.

Coca-Cola FEMSA has agreements with customers for the right to sell and promote Coca-Cola FEMSA's products over a certain period. The majority of these agreements have terms of more than one year, and the related costs are amortized using the straight-line method over the term of the contract, with amortization presented as a reduction of net sales. During the years ended December 31, 2014, 2013 and 2012, such amortization aggregated to Ps. 338, Ps. 696 and Ps. 970, respectively.

3.11 Investments in associates and joint arrangements

3.11.1 Investments in associates

Associates are those entities over which the Company has significant influence. Significant influence is the power to participate in the financial and operating policy decisions of the investee, but is not control over those policies.

Investments in associates are accounted for using the equity method and initial recognition comprises the investment's purchase price and any directly attributable expenditure necessary to acquire it.

The consolidated financial statements include the Company's share of the consolidated net income and other comprehensive income, after adjustments to align the accounting policies with those of the Company, from the date that significant influence commences until the date that significant influence ceases.

Profits and losses resulting from 'upstream' and 'downstream' transactions between the Company (including its consolidated subsidiaries) and an associate are recognized in the consolidated financial statements only to the extent of unrelated investors' interests in the associate. 'Upstream' transactions are, for example, sales of assets from an associate to the Company. 'Downstream' transactions are, for example, sales of assets from the Company to an associate. The Company's share in the associate's profits and losses resulting from these transactions is eliminated.

When the Company's share of losses exceeds the carrying amount of the associate, including any long-term investments, the carrying amount is reduced to nil and recognition of further losses is discontinued except to the extent that the Company has a legal or constructive obligation to pay the associate or has made payments on behalf of the associate.

Goodwill identified at the acquisition date is presented as part of the investment in shares of the associate in the consolidated statement of financial position. Any goodwill arising on the acquisition of the Company's interest in an associate is measured in accordance with the Company's accounting policy for goodwill arising in a business combination, see Note 3.2.

After application of the equity method, the Company determines whether it is necessary to recognize an additional impairment loss on its investment in its associate. The Company determines at each reporting date whether there is any objective evidence that the investment in the associates is impaired. If this is the case, the Company calculates the amount of impairment as the difference between the recoverable amount of the associate and its carrying value, and recognizes the amount in the share of the profit or loss of associates and joint ventures accounted for using the equity method in the consolidated income statements.

3.11.2 Joint arrangements

A joint arrangement is an arrangement of which two or more parties have joint control. Joint control is the contractually agreed sharing of control of an arrangement, which exists only when decisions about the relevant activities require the unanimous consent of the parties sharing control. The Company classifies its interests in joint arrangements as either joint operations or joint ventures depending on the Company's rights to the assets and obligations for the liabilities of the arrangements.

Joint venture is a joint arrangement whereby the parties that have joint control of the arrangement have rights to the net assets of the arrangement. The Company recognizes its interest in the joint ventures as an investment and accounts for that investment using the equity method, as described in note 3.11.1. As of December 31, 2014 and 2013 the Company does not have an interest in joint operations.

After application of the equity method, the Company determines whether it is necessary to recognize an impairment loss on its investment in its joint venture. The Company determines at each reporting date whether there is any objective evidence that the investment in the joint ventures is impaired. If this is the case, the Company calculates the amount of impairment as the difference between the recoverable amount of the joint venture and its carrying value and recognizes the amount in the share of the profit or loss of joint ventures accounted for using the equity method in the consolidated statements of income.

3.12 Property, plant and equipment

Property, plant and equipment are initially recorded at their cost of acquisition and/or construction, and are presented net of accumulated depreciation and/or accumulated impairment losses, if any. The borrowing costs related to the acquisition or construction of qualifying asset is capitalized as part of the cost of that asset.

Major maintenance costs are capitalized as part of total acquisition cost. Routine maintenance and repair costs are expensed as incurred.

Investments in progress consist of long-lived assets not yet in service, in other words, that are not yet used for the purpose that they were bought, built or developed. The Company expects to complete those investments during the following 12 months.

Depreciation is computed using the straight-line method over the asset's estimated useful life. Where an item of property, plant and equipment comprises major components having different useful lives, they are accounted and depreciated for as separate items (major components) of property, plant and equipment. The Company estimates depreciation rates, considering the estimated useful lives of the assets.

The estimated useful lives of the Company's principal assets are as follows:

	Years
Buildings	15-50
Machinery and equipment	10-20
Distribution equipment	7-15
Refrigeration equipment	5-7
Returnable bottles	1.5-3
Leasehold improvements	The shorter of lease term or 15 years
Information technology equipment	3-5
Other equipment	3-10

The estimated useful lives, residual values and depreciation method are reviewed at the end of each reporting period, with the effect of any changes in estimate accounted for on a prospective basis.

An item of property, plant and equipment is derecognized upon disposal or when no future economic benefits are expected to arise from the continued use of the asset. Any gain or loss arising on the disposal or retirement of an item of property, plant and equipment is determined as the difference between the sales proceeds (if any) and the carrying amount of the asset and is recognized in consolidated net income.

Returnable and non-returnable bottles:

Coca-Cola FEMSA has two types of bottles: returnable and non-returnable.

- Non returnable: Are recorded in consolidated net income at the time of product sale.
- Returnable: Are classified as long-lived assets as a component of property, plant and equipment. Returnable bottles are recorded at acquisition cost; and for countries with hyperinflationary economies, restated according to IAS 29, "Financial Reporting in Hyperinflationary Economies." Depreciation of returnable bottles is computed using the straight-line method considering their estimated useful lives.

There are two types of returnable bottles:

- · Those that are in Coca-Cola FEMSA's control within its facilities, plants and distribution centers; and
- Those that have been placed in the hands of customers, but still belong to Coca-Cola FEMSA.

Returnable bottles that have been placed in the hands of customers are subject to an agreement with a retailer pursuant to which Coca-Cola FEMSA retains ownership. These bottles are monitored by sales personnel during periodic visits to retailers and Coca-Cola FEMSA has the right to charge any breakage identified to the retailer. Bottles that are not subject to such agreements are expensed when placed in the hands of retailers.

Coca-Cola FEMSA's returnable bottles are depreciated according to their estimated useful lives (3 years for glass bottles and 1.5 years for PET bottles). Deposits received from customers are amortized over the same useful estimated lives of the bottles.

3.13 Borrowing costs

Borrowing costs directly attributable to the acquisition, construction or production of qualifying assets, which are assets that necessarily take a substantial period of time to get ready for their intended use or sale, are added to the cost of those assets, until such time as the assets are substantially ready for their intended use or sale. Borrowing costs may include:

- Interest expense; and
- Exchange differences arising from foreign currency borrowings to the extent that they are regarded as an adjustment to interest costs.

Interest income earned on the temporary investment of specific borrowings pending their expenditure on qualifying assets is deducted from the borrowing costs eligible for capitalization.

All other borrowing costs are recognized in consolidated net income in the period in which they are incurred.

3.14 Intangible assets

Intangible assets are identifiable non monetary assets without physical substance and represent payments whose benefits will be received in future years. Intangible assets acquired separately are measured on initial recognition at cost. The cost of intangible assets acquired in a business combination is their fair value as at the date of acquisition (see Note 3.2). Following initial recognition, intangible assets are carried at cost less any accumulated amortization and accumulated impairment losses. The useful lives of intangible assets are assessed as either finite or indefinite, in accordance with the period over which the Company expects to receive the benefits.

Intangible assets with finite useful lives are amortized and mainly consist of:

- Information technology and management system costs incurred during the development stage which are currently in use. Such amounts are capitalized and then amortized using the straight-line method over their expected useful lives, with a range in useful lives from 3 to 10 years. Expenses that do not fulfill the requirements for capitalization are expensed as incurred.
- Long-term alcohol licenses are amortized using the straight-line method over their estimated useful lives, which range between 12 and 15 years, and are presented as part of intangible assets with finite useful lives.

Amortized intangible assets, such as finite lived intangible assets are reviewed for impairment whenever events or changes in circumstances indicate that the carrying amount of an asset or group of assets may not be recoverable through its expected future cash flows.

Intangible assets with an indefinite life are not amortized and are subject to impairment tests on an annual basis as well as whenever certain circumstances indicate that the carrying amount of those intangible assets exceeds their recoverable value.

The Company's intangible assets with an indefinite life mainly consist of rights to produce and distribute Coca-Cola trademark products in the Company's territories. These rights are contained in agreements that are standard contracts that The Coca-Cola Company has with its bottlers.

As of December 31, 2014, Coca-Cola FEMSA had nine bottler agreements in Mexico: (i) the agreements for the Valley of Mexico, which are up for renewal in April 2016 and June 2023, (ii) the agreements for the Central territory, which are up for renewal in May 2015 (three agreements) and July 2016, (iii) the agreement for the Northeast territory, which is up for revewal in May 2015 (iv) the agreement for the Bajio territory, which is up for renewal in May 2015, and (v) the agreement for the Southeast territory, which is up for revewal in June 2023. As of December 31, 2014, Coca-Cola FEMSA had four bottler agreements in Brazil, which are up for renewal in October 2017 (two agreements) and April 2024 (two agreements). The bottler agreements with The Coca-Cola Company will expire for territories in other countries as follows: Argentina, which is up for renewal in September 2024; Colombia, which is up for renewal in June 2024; Venezuela, which is up for renewal in August 2016; Guatemala, which is up for renewal in March 2025; Costa Rica, which is up for renewal in September 2017; Nicaragua, which is up for renewal in May 2016 and Panama, which is up for renewal in November 2024. All of these bottler agreements are automatically renewable for ten-year terms, subject to the right of either party to give prior notice that it does not wish to renew the applicable agreement. In addition, these agreements generally may be terminated in the case of material breach. Termination would prevent Coca-Cola FEMSA from selling Coca-Cola trademark beverages in the affected territory and would have an adverse effect on the Company's business, financial conditions, results from operations and prospects.

3.15 Non-current assets held for sale

Non-current assets and disposal groups are classified as held for sale if their carrying amount will be recovered principally through a sale transaction rather than through continuing use. This condition is regarded as met only when the sale is highly probable and the non-current asset (or disposal group) is available for immediate sale in its present condition. Management must be committed to the sale, which should be expected to qualify for recognition as a completed sale within one year from the date of classification.

When the Company is committed to a sale plan involving loss of control of a subsidiary, all of the assets and liabilities of that subsidiary are classified as held for sale when the criteria described above are met, regardless of whether the Company will retain a non-controlling interest in its former subsidiary after the sale.

Non-current assets (and disposal groups) classified as held for sale are measured at the lower of their previous carrying amount and fair value less costs to sell.

3.16 Impairment of non financial assets

At the end of each reporting period, the Company reviews the carrying amounts of its tangible and intangible assets to determine whether there is any indication that those assets have suffered an impairment loss. If any such indication exists, the recoverable amount of the asset is estimated in order to determine the extent of the impairment loss (if any). Where it is not possible to estimate the recoverable amount of an individual asset, the Company estimates the recoverable amount of the cash-generating unit to which the asset belongs. Where a reasonable and consistent basis of allocation can be identified, corporate assets are also allocated to individual CGUs, or otherwise they are allocated to the smallest CGUs for which a reasonable and consistent allocation basis can be identified.

For goodwill and other indefinite lived intangible assets, the Company tests for impairment on an annual basis and whenever certain circumstances indicate that the carrying amount of the cash generating unit might exceed its recoverable amount.

Recoverable amount is the higher of fair value less costs to sell and value in use. In assessing value in use, the estimated future cash flows are discounted to their present value using a pre-tax discount rate that reflects current market assessments of the time value of money and the risks specific to the asset for which the estimates of future cash flows have not been adjusted.

If the recoverable amount of an asset (or CGU) is estimated to be less than its carrying amount, the carrying amount of the asset (or CGU) is reduced to its recoverable amount. An impairment loss is recognized immediately in consolidated net income.

Where an impairment loss subsequently reverses, the carrying amount of the asset (or CGU) is increased to the revised estimate of its recoverable amount, but so that the increased carrying amount does not exceed the carrying amount that would have been determined had no impairment loss been recognized for the asset (or CGU) in prior years. A reversal of an impairment loss is recognized immediately in consolidated net income. Impairment losses related to goodwill are not reversible.

For the year ended December 31, 2014, the Company recognized impairment of Ps. 145 (see Note 19). No impairment was recognized for the years ended December 31, 2013 and 2012.

3.17 Leases

The determination of whether an arrangement is, or contains, a lease is based on the substance of the arrangement at inception date, whether fulfillment of the arrangement is dependent on the use of a specific asset or assets or the arrangement conveys a right to use the asset, even if that right is not explicitly specified in an arrangement.

Leases are classified as finance leases whenever the terms of the lease transfer substantially all the risks and rewards of ownership to the lessee. All other leases are classified as operating leases.

Assets held under finance leases are initially recognized as assets of the Company at their fair value at the inception of the lease or, if lower, at the present value of the minimum lease payments. The corresponding liability to the lessor is included in the consolidated statement of financial position as a finance lease obligation. Lease payments are apportioned between finance expenses and reduction of the lease obligation so as to achieve a constant rate of interest on the remaining balance of the liability. Interest expenses are recognized immediately in consolidated net income, unless they are directly attributable to qualifying assets, in which case they are capitalized in accordance with the Company's general policy on borrowing costs. Contingent rentals are recognized as expenses in the periods in which they are incurred. Assets held under finance leases are depreciated over their expected useful lives on the same basis as owned assets or, where shorter, the term of the relevant lease.

Operating lease payments are recognized as an expense on a straight-line basis over the lease term, except where another systematic basis is more representative of the time pattern in which economic benefits from the leased asset are consumed. Contingent rentals arising under operating leases are recognized as an expense in the period in which they are incurred. In the event that lease incentives are received to enter into operating leases, such incentives are recognized as a liability. The aggregate benefit of incentives is recognized as a reduction of rental expense on a straight-line basis, except where another systematic basis is more representative of the time pattern in which economic benefits from the leased asset are consumed. Leasehold improvements on operating leases are amortized using the straight-line method over the shorter of either the useful life of the assets or the related lease term.

3.18 Financial liabilities and equity instruments

3.18.1 Classification as debt or equity

Debt and equity instruments issued by the Company are classified as either financial liabilities or as equity in accordance with the substance of the contractual arrangements and the definitions of a financial liability and an equity instrument.

3.18.2 Equity instruments

An equity instrument is any contract that evidences a residual interest in the assets of an entity after deducting all of its liabilities. Equity instruments issued by the Company are recognized at the proceeds received, net of direct issue costs.

Repurchase of the Company's own equity instruments is recognized and deducted directly in equity. No gain or loss is recognized in profit or loss on the purchase, sale, issue or cancellation of the Company's own equity instruments.

3.18.3 Financial liabilities

Initial recognition and measurement

Financial liabilities within the scope of IAS 39 are classified as financial liabilities at FVTPL, loans and borrowings, or as derivatives designated as hedging instruments in an effective hedge, as appropriate. The Company determines the classification of its financial liabilities at initial recognition.

All financial liabilities are recognized initially at fair value less, in the case of loans and borrowings, directly attributable transaction costs.

The Company financial liabilities include trade and other payables, loans and borrowings, and derivative financial instruments, see Note 3.7.

Subsequent measurement

The measurement of financial liabilities depends on their classification as described below.

3.18.4 Loans and borrowings

After initial recognition, interest bearing loans and borrowings are subsequently measured at amortized cost using the effective interest method. Gains and losses are recognized in the consolidated income statements when the liabilities are derecognized as well as through the effective interest method amortization process.

Amortized cost is calculated by taking into account any discount or premium on acquisition and fees or costs that are an integral part of the effective interest method. The effective interest method amortization is included in interest expense in the consolidated income statements, see Note 18.

3.18.5 Derecognition

A financial liability is derecognized when the obligation under the liability is discharged or cancelled or expires. When an existing financial liability is replaced by another from the same lender on substantially different terms, or the terms of an existing liability are substantially modified, such an exchange or modification is treated as the derecognition of the original liability and the recognition of a new liability. The difference in the respective carrying amounts is recognized in the consolidated income statements.

3.19 Provisions

Provisions are recognized when the Company has a present obligation (legal or constructive) as a result of a past event, it is probable that the Company will be required to settle the obligation, and a reliable estimate can be made of the amount of the obligation.

The amount recognized as a provision is the best estimate of the consideration required to settle the present obligation at the end of the reporting period, taking into account the risks and uncertainties surrounding the obligation. When a provision is measured using the cash flows estimated to settle the present obligation, its carrying amount is the present value of those cash flows (where the effect of the time value of money is material).

When some or all of the economic benefits required to settle a provision are expected to be recovered from a third party, a receivable is recognized as an asset if it is virtually certain that reimbursement will be received and the amount of the receivable can be measured reliably.

The Company recognizes a provision for a loss contingency when it is probable (i.e., the probability that the event will occur is greater than the probability that it will not) that certain effects related to past events, would materialize and can be reasonably quantified. These events and their financial impact are also disclosed as loss contingencies in the consolidated financial statements when the risk of loss is deemed to be other than remote. The Company does not recognize an asset for a gain contingency until the gain is realized, see Note 25.

Restructuring provisions are recognized only when the recognition criteria for provisions are fulfilled. The Company has a constructive obligation when a detailed formal plan identifies the business or part of the business concerned, the location and number of employees affected, a detailed estimate of the associated costs, and an appropriate timeline. Furthermore, the employees affected must have been notified of the plan's main features.

3.20 Post-employment and other long-term employee benefits

Post-employment and other long-term employee benefits, which are considered to be monetary items, include obligations for pension and retirement plans, seniority premiums and postretirement medical services, are all based on actuarial calculations, using the projected unit credit method.

In Mexico, the economic benefits from employee benefits and retirement pensions are granted to employees with 10 years of service and minimum age of 60. In accordance with Mexican Labor Law, the Company provides seniority premium benefits to its employees under certain circumstances. These benefits consist of a one-time payment equivalent to 12 days wages for each year of service (at the employee's most recent salary, but not to exceed twice the legal minimum wage), payable to all employees with 15 or more years of service, as well as to certain employees terminated involuntarily prior to the vesting of their seniority premium benefit. For qualifying employees, the Company also provides certain post-employment healthcare benefits such as the medical-surgical services, pharmaceuticals and hospital.

For defined benefit retirement plans and other long-term employee benefits, such as the Company's sponsored pension and retirement plans, seniority premiums and postretirement medical service plans, the cost of providing benefits is determined using the projected unit credit method, with actuarial valuations being carried out at the end of each reporting period. All remeasurements of the Company's defined benefit obligation such as actuarial gains and losses are recognized directly in other comprehensive income ("OCI"). The Company presents service costs within cost of goods sold, administrative and selling expenses in the consolidated income statements. The Company presents net interest cost within interest expense in the consolidated income statements. The projected benefit obligation recognized in the consolidated statement of financial position represents the present value of the defined benefit obligation as of the end of each reporting period. Certain subsidiaries of the Company have established plan assets for the payment of pension benefits, seniority premiums and postretirement medical services through irrevocable trusts of which the employees are named as beneficiaries, which serve to increase the funded status of such plans' related obligations.

Costs related to compensated absences, such as vacations and vacation premiums, are recognized on an accrual basis. Cost for mandatory severance benefits are recorded as incurred.

The Company recognizes a liability and expense for termination benefits at the earlier of the following dates:

- a) When it can no longer withdraw the offer of those benefits; or
- b) When it recognizes costs for a restructuring that is within the scope of IAS 37 "Provisions, Contingent Liabilities and Contingent Assets," and involves the payment of termination benefits.

The Company is demonstrably committed to a termination when, and only when, the entity has a detailed formal plan for the termination and is without realistic possibility of withdrawal.

A settlement occurs when an employer enters into a transaction that eliminates all further legal of constructive obligations for part or all of the benefits provided under a defined benefit plan. A curtailment arises from an isolated event such as closing of a plant, discontinuance of an operation or termination or suspension of a plan. Gains or losses on the settlement or curtailment of a defined benefit plan are recognized when the settlement or curtailment occurs.

During 2014, the Company settled its pension plan in Brazil and consequently recognized the corresponding effects of the settlement on the results of the current period, refer to Note 16.

3.21 Revenue recognition

Sales of products are recognized as revenue upon delivery to the customer, and once all the following conditions are satisfied:

- The Company has transferred to the buyer the significant risks and rewards of ownership of the goods;
- · The Company retains neither continuing managerial involvement to the degree usually associated with ownership nor effective control over the goods sold;
- The amount of revenue can be measured reliably;
- It is probable that the economic benefits associated with the transaction will flow to the Company; and
- The costs incurred or to be incurred in respect of the transaction can be measured reliably.

All of the above conditions are typically met at the point in time that goods are delivered to the customer at the customers' facilities. Net sales reflect units delivered at list prices reduced by promotional allowances, discounts and the amortization of the agreements with customers to obtain the rights to sell and promote the Company's products.

Rendering of services and other

Revenue arising from services of sales of waste material and packing of raw materials are recognized in the other operating revenues caption in the consolidated income statement.

The Company recognized these transactions as revenues in accordance with the requirements established in the IAS 18 "Revenue" for delivery of goods and rendering of services, which are:

- The amount of revenue can be measured reliably;
- b) It is probable that the economic benefits associated with the transaction will flow to the entity.

Interest income

Revenue arising from the use by others of entity assets yielding interest is recognized once all the following conditions are satisfied:

- The amount of the revenue can be measured reliably; and
- It is probable that the economic benefits associated with the transaction will flow to the entity.

For all financial instruments measured at amortized cost and interest bearing financial assets classified as available for sale, interest income is recorded using the effective interest rate ("EIR"), which is the rate that exactly discounts the estimated future cash or receipts through the expected life of the financial instrument or a shorter period, where appropriate, to the net carrying amount of the financial asset. The related interest income is included in the consolidated income statements.

3.22 Administrative and selling expenses

Administrative expenses include labor costs (salaries and other benefits, including employee profit sharing "PTU") of employees not directly involved in the sale or production of the Company's products, as well as professional service fees, the depreciation of office facilities, amortization of capitalized information technology system implementation costs and any other similar costs.

Selling expenses include:

- Distribution: labor costs (salaries and other related benefits), outbound freight costs, warehousing costs of finished products, write off of returnable bottles in the distribution process, depreciation and maintenance of trucks and other distribution facilities and equipment. For the years ended December 31, 2014, 2013 and 2012, these distribution costs amounted to Ps. 19,236, Ps. 17,971 and Ps. 16,839, respectively;
- · Sales: labor costs (salaries and other benefits, including PTU) and sales commissions paid to sales personnel; and
- Marketing: labor costs (salaries and other benefits), promotional expenses and advertising costs.

PTU is paid by the Company's Mexican and Venezuelan subsidiaries to its eligible employees. In Mexico, employee profit sharing is computed at the rate of 10% of the individual company taxable income, except for considering cumulative dividends received from resident legal persons in Mexico, depreciation of historical rather tax restated values, foreign exchange gains and losses, which are not included until the asset is disposed of or the liability is due and other effects of inflation are also excluded. As of January 1, 2014, PTU in Mexico will be calculated from the same taxable income for income tax, except for the following: a) neither tax losses from prior years nor the PTU paid during the year are deductible; and b) payments exempt from taxes for the employees are fully deductible in the PTU computation.

In Venezuela, employee profit sharing is computed at a rate equivalent to 15% of after tax income, and it is no more than four months of salary.

3.23 Income taxes

Income tax expense represents the sum of the tax currently payable and deferred tax. Income taxes are charged to consolidated net income as they are incurred, except when they relate to items that are recognized in other comprehensive income or directly in equity, in which case, the current and deferred tax are also recognized in other comprehensive income or directly in equity, respectively.

3.23.1 Current income taxes

Income taxes are recorded in the results of the year they are incurred.

3.23.2 Deferred income taxes

Deferred tax is recognized on temporary differences between the carrying amounts of assets and liabilities in the consolidated financial statements and the corresponding tax bases used in the computation of taxable profit. Deferred tax liabilities are generally recognized for all taxable temporary differences. Deferred tax assets are generally recognized for all deductible temporary differences to the extent that it is probable that taxable profits will be available against which those deductible temporary differences can be utilized and if any, future benefits from tax loss carry forwards and certain tax credits. Such deferred tax assets and liabilities are not recognized if the temporary difference arises from initial recognition of goodwill (no

recognition of deferred tax liabilities) or from the initial recognition (other than in a business combination) of other assets and liabilities in a transaction that affects neither the taxable profit nor the accounting profit, except in the case of Brazil, where certain goodwill amounts are at times deductible for tax purposes.

Deferred tax liabilities are recognized for taxable temporary differences associated with investments in subsidiaries, associates, and interests in joint ventures, except where the Company is able to control the reversal of the temporary difference and it is probable that the temporary difference will not reverse in the foreseeable future. Deferred tax assets arising from deductible temporary differences associated with such investments and interests are only recognized to the extent that it is probable that there will be sufficient taxable profits against which to utilize the benefits of the temporary differences and they are expected to reverse in the foreseeable future.

Deferred income taxes are classified as a long-term asset or liability, regardless of when the temporary differences are expected to reverse.

The carrying amount of deferred tax assets is reviewed at the end of each reporting period and reduced to the extent that it is no longer probable that sufficient taxable profits will be available to allow all or part of the asset to be recovered.

Deferred tax assets and liabilities are measured at the tax rates that are expected to apply in the period in which the liability is settled or the asset realized, based on tax rates (and tax laws) that have been enacted or substantively enacted by the end of the reporting period. The measurement of deferred tax liabilities and assets reflects the tax consequences that would follow from the manner in which the Company expects, at the end of the reporting period, to recover or settle the carrying amount of its assets and liabilities.

In Mexico, the income tax rate is 30% for 2012, 2013 and 2014, and as result of Mexican Tax Reform for 2014, it will remain at 30% for the following years (see Note 24).

3.24 Share-based payments arrangements

Senior executives of the Company receive remuneration in the form of share-based payment transactions, whereby employees render services as consideration for equity instruments. The equity instruments are granted and then held by a trust controlled by the Company until vesting. They are accounted for as equity settled transactions. The award of equity instruments is a fixed monetary value on grant date.

Equity-settled share-based payments to employees are measured at the fair value of the equity instruments at the grant date. The fair value determined at the grant date of the equity-settled share-based payments is expensed and recognized based on the graded vesting method over the vesting period, based on the Company's estimate of equity instruments that will eventually vest. At the end of each reporting period, the Company revises its estimate of the number of equity instruments expected to vest. The impact of the revision of the original estimates, if any, is recognized in consolidated net income such that the cumulative expense reflects the revised estimate.

3.25 Earnings per share

The Company presents basic and diluted earnings per share (EPS) data for its shares. Basic EPS is calculated by dividing the net income attributable to controlling interest by the weighted average number of shares outstanding during the period adjusted for the weighted average of own shares purchased in the year. Diluted EPS is determined by adjusting the weighted average number of shares outstanding including the weighted average of own shares purchased in the year for the effects of all potentially dilutive securities, which comprise share rights granted to employees described above.

3.26 Issuance of subsidiary stock

The Company recognizes the issuance of a subsidiary's stock as an equity transaction. The difference between the book value of the shares issued and the amount contributed by the non-controlling interest holder or third party is recorded as additional paid-in capital.

Note 4. Mergers, Acquisitions and Disposals

4.1 Mergers and acquisitions

The Company had certain business mergers and acquisitions that were recorded using the acquisition method of accounting. The results of the acquired operations have been included in the consolidated financial statements since the date on which the Company obtained control of the business, as disclosed below. Therefore, the consolidated income statements and the consolidated statements of financial position in the years of such acquisitions are not comparable with previous periods. The consolidated statements of cash flows for the years ended December 31, 2013 and 2012 show the merged and acquired operations net of the cash related to those mergers and acquisitions. For the year ended December 31, 2014, the Company did not have any acquisitions or mergers.

While the acquired companies disclosed below, from note 4.1.1 to note 4.1.4, represent bottlers of Coca-Cola trademarked beverages, such entities were not under common ownership control prior to their acquisition.

4.1.1 Acquisition of Grupo Spaipa

On October 29, 2013, Coca-Cola FEMSA through its Brazilian subsidiary Spal Industria Brasileira de Bebidas, S.A. completed the acquisition of 100% of Grupo Spaipa. Grupo Spaipa is comprised of the bottler entity Spaipa, S.A. Industria Brasileira de Bebidas and three Holding Companies (collectively "Spaipa") and was acquired for Ps. 26,856 in an all cash transaction. Spaipa was a bottler of Coca-Cola trademark products which operated mainly in Sao Paulo and Paraná, Brazil. This acquisition was made to reinforce Coca-Cola FEMSA's leadership position in Brazil. Transaction related costs of Ps. 8 were expensed by the Company as incurred, and recorded as a component of administrative expenses in the accompanying consolidated income statements. Spaipa was included in operating results from November 2013.

The fair value of Grupo Spaipa's net assets acquired is as follows:

	Preliminary Estimate Disclosed in 2013	Additional Fair Value Adjustments	2014 Final Purchase Price Allocation
Total current assets (including cash acquired of Ps. 3,800)	Ps. 5,918	Ps. —	Ps. 5,918
Total non-current assets	5,390	(300)(1)	5,090
Distribution rights	13,731	(1,859)	11,872
Total assets	25,039	(2,159)	22,880
Total liabilities	(5,734)	(1,073) ⁽²⁾	(6,807)
Net assets acquired	19,305	(3,232)	16,073
Goodwill	7,551	3,232	10,783
Total consideration transferred	Ps. 26,856	Ps. —	Ps. 26,856

⁽¹⁾ Originated by changes in fair value of property, plant and equipment and investment in associates.

⁽²⁾ Originated by changes in valuation of contingencies identified at acquisition date.

Coca-Cola FEMSA expects to recover the amount recorded as goodwill through synergies related to the available production capacity. Goodwill has been allocated to Coca-Cola FEMSA's cash generating unit in Brazil. The goodwill recognized and expected to be deductible for income tax purposes according to Brazil tax law, is Ps. 22,202.

Selected income statement information of Spaipa for the period from the acquisition date through December 31, 2013 is as follows:

Income Statement	2013
Total revenues	Ps. 2,466
Income before income taxes	354
Net income	Ps. 311

4.1.2 Acquisition of Companhia Fluminense de Refrigerantes

On August 22, 2013, Coca-Cola FEMSA through its Brazilian subsidiary Spal Industria Brasileira de Bebidas, S.A. completed the acquisition of 100% of Companhia Fluminense de Refrigerantes ("Companhia Fluminense") for Ps. 4,657 in an all cash transaction. Companhia Fluminense was a bottler of Coca-Cola trademark products which operated in the states of Minas Gerais, Rio de Janeiro and Sao Paulo, Brazil. This acquisition was made to reinforce Coca-Cola FEMSA's leadership position in Brazil. Transaction related costs of Ps. 11 were expensed by Coca-Cola FEMSA as incurred, and recorded as a component of administrative expenses in the accompanying consolidated income statements. Companhia Fluminense was included in operating results from September 2013.

The fair value of Companhia Fluminense's net assets acquired is as follows:

	Preliminary Estimate Disclosed in 2013	Additional Fair Value Adjustments	2014 Final Purchase Price Allocation
Total current assets (including cash acquired of Ps. 9)	Ps. 515	Ps. —	Ps. 515
Total non-current assets	1,467	254(1)	1,721
Distribution rights	2,634	(557)	2,077
Total assets	4,616	(303)	4,313
Total liabilities	(1,581)	(382)(2)	(1,963)
Net assets acquired	3,035	(685)	2,350
Goodwill	1,622	685	2,307
Total consideration transferred	Ps. 4,657	Ps. —	Ps. 4,657

⁽¹⁾ Originated by changes in fair value of property, plant and equipment and investment in associates.

Coca-Cola FEMSA expects to recover the amount recorded as goodwill through synergies related to the available production capacity. Goodwill has been allocated to Coca-Cola FEMSA's cash generating unit in Brazil. The goodwill recognized and expected to be deductible for income tax purposes according to Brazil tax law is Ps. 4.581.

⁽²⁾ Originated by changes in valuation of contingencies identified at acquisition date.

Selected income statement information of Companhia Fluminense for the period from the acquisition date through December 31, 2013 is as follows:

Income Statement	2013
Total revenues	Ps. 981
Loss before taxes	(39)
Net loss	Ps. (34)

4.1.3 Merger with Grupo YOLI

On May 24, 2013, Coca-Cola FEMSA completed the merger of 100% of Grupo Yoli. Grupo Yoli comprised the bottler entity YOLI de Acapulco, S.A. de C.V. and other nine entities. Grupo Yoli was a bottler of Coca-Cola trademark products which operated mainly in the state of Guerrero, as well as in parts of the state of Oaxaca in Mexico. This merger was made to reinforce Coca-Cola FEMSA's leadership position in Mexico. The transaction involved the issuance of 42,377,925 new L shares of Coca-Cola FEMSA, along with a cash payment immediately prior to closing of Ps. 1,109, in exchange for 100% share ownership of Grupo YOLI, which was accomplished through a merger. The total purchase price was Ps. 9,130 based on a share price of Ps. 189.27 per share on May 24, 2013. Transaction related costs of Ps. 82 were expensed by Coca-Cola FEMSA as incurred, and recorded as a component of administrative expenses in the accompanying consolidated income statements. Grupo YOLI was included in operating results from June 2013.

The fair value of Grupo Yoli net assets acquired is as follows:

	2013	
Total current assets (including cash acquired of Ps. 63)	Ps. 837	
Total non-current assets	2,144	
Distribution rights	3,503	
Total assets	6,484	
Total liabilities	(1,487)	
Net assets acquired	4,997	
Goodwill	4,133	
Total consideration transferred	Ps. 9,130	

Coca-Cola FEMSA expects to recover the amount recorded as goodwill through synergies related to the available production capacity. Goodwill has been allocated to Coca-Cola FEMSA's cash generating unit in Mexico. The entire amount of goodwill will not be tax deductible.

Selected income statement information of Grupo YOLI for the period from the acquisition date through December 31, 2013 is as follows:

2013
Ps. 2,240
70
Ps. 44

4.1.4 Merger with Grupo Fomento Queretano

On May 4, 2012, Coca-Cola FEMSA completed the merger of 100% of Grupo Fomento Queretano. Grupo Fomento Queretano comprised the bottler entity Refrescos Victoria del Centro, S. de R.L. de C.V. and three other entities. Grupo Fomento Queretano was a bottler of Coca-Cola trademark products in the state of Queretaro in Mexico. This merger was made to reinforce Coca-Cola FEMSA's leadership position in Mexico. The transaction involved the issuance of 45,090,375 new L shares of Coca-Cola FEMSA, along with a cash payment prior to closing of Ps. 1,221, in exchange for 100% share ownership of Grupo Fomento Queretano, which was accomplished through a merger. The total purchase price was Ps. 7,496 based on a share price of Ps. 139.22 per share on May 4, 2012. Transaction related costs of Ps. 12 were expensed by Coca-Cola FEMSA as incurred, and recorded as a component of administrative expenses in the accompanying consolidated income statements. Grupo Fomento Queretano was included in operating results from May 2012.

The fair value of the Grupo Fomento Queretano's net assets acquired is as follows:

2012
Ps. 445
2,123
2,921
5,489
(598)
4,891
2,605
Ps. 7,496

Coca-Cola FEMSA expects to recover the amount recorded as goodwill through synergies related to the available production capacity. Goodwill has been allocated to Coca-Cola FEMSA's cash generating unit in Mexico. The entire amount of goodwill will not be tax deductible.

Selected income statement information of Grupo Fomento Queretano for the period from the acquisition date through December 31, 2012 is as follows:

Income Statement	20	012
Total revenues		2,293
Income before taxes		245
Net income	Ps.	186

4.1.5 Other acquisitions

During 2013, other cash payments, net of cash acquired, related to the Company's smaller acquisitions amounted to Ps. 3,021. These payments were primarily related to the following: acquisition of Expresso Jundiaí, supplier of logistics services in Brazil, with experience in the service industry breakbulk logistics, warehousing and value added services. Expresso Jundiaí operated a network of 42 operating bases as of the date of the agreement, and has presence in six states in South and Southeast Brazil; acquisition of 80% of Doña Tota, brand leader in quick service restaurants in Northeast Mexico, originated in the state of Tamaulipas, Mexico, which operated 204 restaurants in Mexico and 11 in the state of Texas, United States, as of the date of the agreement. This transaction resulted in the acquisition of assets and rights for the production, processing, marketing and distribution of its fast food products, which was treated as business combination according to IFRS 3 "Business Combinations;" acquisition of Farmacias Moderna, leading pharmacy in the state of Sinaloa, Mexico which operated 100 stores in Mazatlan, Sinaloa as of the date of the agreement; and acquisition of 75% of Farmacias YZA, a leading pharmacy in Southeast Mexico, in the state of Yucatan, which operated 330 stores, as of the date of the agreement.

Unaudited Pro Forma Financial Data

The following unaudited consolidated pro forma financial data represent the Company's historical financial statements, adjusted to give effect to (i) the acquisition of Spaipa, Companhia Fluminense and merger of Grupo Yoli, mentioned in the preceding paragraphs as if they occurred on January 1, 2013; and (ii) certain accounting adjustments mainly related to the pro forma depreciation of fixed assets of the acquired companies. Unaudited Pro Forma Financial Data for all other acquisitions is not included, as they are not material.

	informati	oro forma financial on for the –year cember 31, 2013
Total revenues	Ps.	270,705
Income before income taxes and share of the profit of associates and joint ventures accounting for		
using the equity method		23,814
Net income		20,730
Basic net controlling interest income per share Series "B"		0.76
Basic net controlling interest income per share Series "D"		0.95

Below are pro-forma 2012 results as if Grupo Fomento Queretano was acquired on January 1, 2012:

		pro forma financial
		ion for the –year
	ended De	ecember 31, 2012
Total revenues	Ps.	239,297
Income before income taxes and share of the profit of associates and joint ventures accounting for		
using the equity method		27,618
Net income		28,104
Basic net controlling interest income per share Series "B"		1.03
Basic net controlling interest income per share Series "D"		1.30

4.2 Disposals

During 2012, gain on sale for shares from the disposal of subsidiaries and investments of associates amounted to Ps. 1,215, primarily related to the sale of the Company's subsidiary Industria Mexicana de Quimicos, S.A. de C.V., a manufacturer and supplier of cleaning and sanitizing products and services related to food and beverage industrial processes, as well as of water treatment, for an amount of Ps. 975. The Company recognized a gain of Ps. 871, as a sales of shares within other income, which is the difference between the fair value of the consideration received and the book value of the net assets disposed. None of the Company's other disposals was individually significant. (See Note 19).

Note 5. Cash and Cash Equivalents

For the purposes of the statement of cash flows, cash includes cash on hand and in banks and cash equivalents, which are short-term, highly liquid investments that are readily convertible to known amounts of cash and which are subject to an insignificant risk of changes in value, with a maturity date of three months or less at their acquisition date. Cash at the end of the reporting period as shown in the consolidated statement of cash flows is comprised of the following:

	December 31,	December 31,
	2014	2013
Cash and bank balances	Ps. 12,654	Ps. 16,862
Cash equivalents (see Note 3.5)	22,843	10,397
	Ps. 35,497	Ps. 27,259

As explained in Note 3.3 above, the Company operates in Venezuela, which has a certain level of exchange control restrictions, which might prevent cash and cash equivalent balances from being available for use elsewhere in the group. At December 31, 2014 and 2013, cash and cash equivalent balances of the Company's Venezuela subsidiaries were Ps. 1,954 and Ps. 5,603, respectively.

Note 6. Investments

As of December 31, 2014 and 2013 investments are classified as held-to maturity, the carrying value of the investments is similar to their fair value. The following is a detail of held-to maturity investments:

		2013
Held-to Maturity (1)		
Bank Deposits		
Acquisition cost	Ps. 143	Ps. 125
Accrued interest	1	1
Amortized cost	Ps. 144	Ps. 126
	Ps. 144	126

⁽¹⁾ Denominated in euros at a fixed interest rate. Investments as of December 31, 2014 mature during 2015.

For the years ended December 31, 2014, 2013 and 2012, the effect of the investments in the consolidated income statements under the interest income item is Ps. 3, Ps. 3 and Ps. 23, respectively.

Note 7. Accounts Receivable, Net

	December 31, 2014	December 31, 2013
Trade receivables	Ps. 9,083	Ps. 9,294
Allowance for doubtful accounts	(456)	(489)
Current trade customer notes receivable	229	185
The Coca-Cola Company (see Note 14)	1,584	1,700
Loans to employees	242	275
Other related parties (see Note 14)	273	235
Heineken Company (see Note 14)	811	454
Others	2,076	1,144
	Ps. 13,842	Ps. 12,798

7.1 Trade receivables

Accounts receivable representing rights arising from sales and loans to employees or any other similar concept, are presented net of discounts and the allowance for doubtful accounts.

Coca-Cola FEMSA has accounts receivable from The Coca-Cola Company arising from the latter's participation in advertising and promotional programs and investment in refrigeration equipment and returnable bottles made by Coca-Cola FEMSA.

The carrying value of accounts receivable approximates its fair value as of December 31, 2014 and 2013.

Aging of past due but not impaired (days outstanding)

	December 31, 2014	December 31, 2013
60-90 days	Ps. 65	Ps. 208
90-120 days	24	40
120+ days	182	299
Total	Ps. 271	Ps. 547

7.2 Changes in the allowance for doubtful accounts

	2014	2013	2012
Opening balance	Ps. 489	Ps. 413	Ps. 343
Allowance for the year	94	154	330
Charges and write-offs of uncollectible accounts	(90)	(34)	(232)
Restatement of beginning balance in hyperinflationary economies and effects of changes in foreign exchange rates	(37)	(44)	(28)
Ending balance	Ps. 456	Ps. 489	Ps. 413

In determining the recoverability of trade receivables, the Company considers any change in the credit quality of the trade receivable from the date credit was initially granted up to the end of the reporting period. The concentration of credit risk is limited due to the customer base being large and unrelated.

Aging of impaired trade receivables (days outstanding)

	December 31,		December 31	
	2()14	2013	
60-90 days	Ps.	13	Ps.	69
90-120 days		10		14
120+ days		433	4	06
Total	Ps.	456	Ps. 48	89

7.3 Payments from The Coca-Cola Company

The Coca-Cola Company participates in certain advertising and promotional programs as well as in the Coca-Cola FEMSA's refrigeration equipment and returnable bottles investment program. Contributions received by Coca-Cola FEMSA for advertising and promotional incentives are recognized as a reduction in selling expenses and contributions received for the refrigeration equipment and returnable bottles investment program are recorded as a reduction in the investment in refrigeration equipment and returnable bottles items. For the years ended December 31, 2014, 2013 and 2012 contributions received were Ps. 4,118, Ps. 4,206 and Ps. 3,018, respectively.

Note 8. Inventories

	December 31, 2014	December 31, 2013
Finished products	Ps. 10,989	Ps. 10,492
Raw materials	3,493	4,934
Spare parts	1,353	1,404
Work in process	279	238
Inventories in transit	929	1,057
Other	171	164
	Ps. 17,214	Ps. 18,289

For the years ended at 2014, 2013 and 2012, the Company recognized write-downs of its inventories for Ps. 1,028, Ps. 1,322 and Ps. 793 to net realizable value, respectively.

For the years ended at 2014, 2013 and 2012, changes in inventories are comprised as follows and included in the consolidated income statement under the cost of goods sold caption:

	2014	2013	2012
Changes in inventories of finished goods and work in progress	Ps. 92,390	Ps. 76,163	Ps. 68,712
Raw materials and consumables used	55,038	49,740	51,033
Total	Ps. 147,428	Ps. 125,903	Ps. 119,745

Note 9. Other Current Assets and Other Current Financial Assets

9.1 Other current assets

	December 31, 2014	December 31, 2013	
Prepaid expenses	Ps. 1,375	Ps. 1,666	
Agreements with customers	161	148	
Short-term licenses	68	55	
Other	184	110	
	Ps. 1,788	Ps. 1,979	

Prepaid expenses as of December 31, 2014 and 2013 are as follows:

		December 31, 2014		nber 31, 013
Advances for inventories	Ps.	380	Ps.	478
Advertising and promotional expenses paid in advance		156		191
Advances to service suppliers		517		309
Prepaid leases		80		120
Prepaid insurance		29		33
Others		213		535
	Ps.	1,375	Ps.	1,666

Advertising and promotional expenses paid in advance recorded in the consolidated income statement for the years ended December 31, 2014, 2013 and 2012 amounted to Ps. 4,460, Ps. 6,232 and Ps. 4,471, respectively.

9.2 Other current financial assets

	December 31, 2014	December 31, 2013
Restricted cash	Ps. 1,213	Ps. 3,106
Derivative financial instruments (see Note 20)	384	28
Short term note receivable (1)	1,000	843
	Ps. 2,597	Ps. 3,977

⁽¹⁾ The carrying value approximates its fair value as of December 31, 2014 and 2013.

The Company has pledged part of its short-term deposits in order to fulfill the collateral requirements for the accounts payable in different currencies. As of December 31, 2014 and 2013, the fair value of the short-term deposit pledged were:

	December 31, 2014	December 31, 2013
Venezuelan bolivars	Ps. 550	Ps. 2,658
Brazilian reais	640	340
Colombian pesos	23	108
	Ps. 1,213	Ps. 3,106

Note 10. Investments in Associates and Joint Ventures

Details of the Company's associates and joint ventures accounted for under the equity method at the end of the reporting period are as follows:

Ownership Percentage						Carrying Amount		
Investee	Principal Activity	Place of Incorporation	December 31, 2014	December 31, 2013	December 31, 2014	December 31, 2013		
Heineken Company (1) (2)		The						
	Beverages	Netherlands	20.0%	20.0%	Ps. 83,710	Ps. 80,351		
Coca-Cola FEMSA:								
Joint ventures:								
Grupo Panameño de Bebidas	Beverages	Panama	50.0%	50.0%	1,740	892		
Dispensadoras de Café, S.A.P.I. de C.V.	Services	Mexico	50.0%	50.0%	190	187		
Estancia Hidromineral Itabirito, LTDA	Bottling and							
	distribution	Brazil	50.0%	50.0%	164	142		
Coca-Cola FEMSA Philippines, Inc. ("CCFPI")	Bottling	Philippines	51.0%	51.0%	9,021	9,398		
Associates:								
Promotora Industrial Azucarera, S.A. de C.V. ("PIASA")	Sugar							
	production	Mexico	36.3%	36.3%	2,082	2,034		
Industria Envasadora de Queretaro, S.A. de C.V.("IEQSA")	Canned							
	bottling	Mexico	32.8%	32.8%	194	181		
Industria Mexicana de Reciclaje, S.A. de C.V. ("IMER")	Recycling	Mexico	35.0%	35.0%	98	90		
Jugos del Valle, S.A.P.I. de C.V.	Beverages	Mexico	26.3%	26.2%	1,470	1,470		
KSP Partiçipações, LTDA	Beverages	Brazil	38.7%	38.7%	91	85		
Leao Alimentos e Bebidas, LTDA (3)	Beverages	Brazil	24.4%	26.1%	1,670	2,176		
Other investments in Coca Cola FEMSA's companies	Various	Various	Various	Various	606	112		
FEMSA Comercio:								
Café del Pacifico, S.A.P.I. de C.V.								
(Caffenio) (1)	Coffee	Mexico	40.0%	40.0%	467	466		
Other investments (1) (4)	Various	Various	Various	Various	656	746		
					Ps. 102,159	Ps. 98,330		

⁽¹⁾ Associate.

As mentioned in Note 4, on May 24, 2013 and May 4, 2012, Coca-Cola FEMSA completed the acquisition of 100% of Grupo Yoli and Grupo Fomento Queretano, respectively. As part of these acquisitions, Coca-Cola FEMSA increased its equity interest to 36.3% and 26.1% in Promotora Industrial Azucarera, S.A de C.V., respectively. Coca-Cola FEMSA has recorded the incremental interest acquired at its estimated fair value.

During 2014 Coca-Cola FEMSA converted its account receivable from Compañía Panameña de Bebidas, S.A.P.I. de C.V. in the amount of Ps. 814 into an additional capital contribution in the investee.

⁽²⁾ As of December 31, 2014, comprised of 12.53% of Heineken, N.V. and 14.94% of Heineken Holding, N.V., which represents an economic interest of 20% in Heineken. The Company has significant influence, mainly, due to the fact that it participates in the Board of Directors of Heineken Holding, N.V. and the Supervisory Board of Heineken N.V.; and for the material transactions between the Company and Heineken Company.

⁽³⁾ During March 2013, Holdfab2 Partiçipações Societárias, LTDA and SABB-Sistema de Alimentos e Bebidas Do Brasil, LTDA. were merged into Leao Alimentos e Bebidas, Ltda.

⁽⁴⁾ Joint ventures.

During 2014 and 2013 Coca-Cola FEMSA made capital contributions to Jugos del Valle, S.A.P.I. de C.V. in the amount of Ps. 25 and Ps. 27, respectively.

During 2014 Coca-Cola FEMSA received dividends from Jugos del Valle, S.A.P.I. de C.V, Estancia Hidromineral Itabirito, Ltda; and Fountain Agual Mineral Ltda., in the amount of Ps. 48, Ps. 50 and Ps. 50, respectively.

On January 25, 2013, Coca-Cola FEMSA finalized the acquisition of 51% of CCFPI for an amount of \$688.5 U.S. dollars (Ps. 8,904) in an all-cash transaction. As part of the agreement, Coca-Cola FEMSA obtained a call option to acquire the remaining 49% of CCFPI at any time during the seven years following the closing. Coca-Cola FEMSA also has a put option to sell its 51% ownership to The Coca-Cola Company at any time from the fifth anniversary of the date of acquisition until the sixth anniversary, at a price which is based in part on the fair value of CCFPI at the date of acquisition (see Note 20.7).

From the date of the investment acquisition through December 31, 2014, the results of CCFPI have been recognized by Coca-Cola FEMSA using the equity method, this is based on the following factors: (i) during the initial four-year period some relevant activities require joint approval between Coca-Cola FEMSA and The Coca-Cola Company; and (ii) potential voting rights to acquire the remaining 49% of CCFPI are not probable to be executed in the foreseeable future due to the fact that the call option is "out of the money" as of December 31, 2014 and 2013.

On February 23, 2012, a wholly-owned subsidiary of Mitsubishi Corporation, and Stichting Depositary PGGM Infrastructure Funds, a pension fund managed by PGGM, acquired the 45% interest held by FEMSA in the parent companies of the Mareña Renovables Wind Power Farm. The sale of FEMSA's participation as an investor resulted in a gain of Ps. 933. Certain subsidiaries of FEMSA, FEMSA Comercio and Coca-Cola FEMSA have entered into 20-year wind power supply agreements with the Mareña Renovables Wind Power Farm to purchase some of the energy output produced by it. These agreements will remain in full force and effect.

On April 30, 2010, the Company acquired an economic interest of 20% of Heineken Group. Heineken's main activities are the production, distribution and marketing of beer worldwide. The Company recognized an equity income of Ps. 5,244, Ps. 4,587 and Ps. 8,311, net of taxes regarding its interest in Heineken for the years ended December 31, 2014, 2013 and 2012, respectively.

Summarized financial information in respect of the associate Heineken accounted for under the equity method is set out below.

	December 31, 2014 Million of		December 3 Million	
	Peso	Euro	Peso	Euro
Total current assets	Ps. 109,101	€. 6,086	Ps. 98,814	€. 5,495
Total non-current assets	515,282	28,744	500,667	27,842
Total current liabilities	152,950	8,532	143,913	8,003
Total non-current liabilities	230,285	12,846	233,376	12,978
Total equity	241,148	13,452	222,192	12,356
Equity attributable to equity holders of Heineken	222,453	12,409	205,038	11,402
Total revenue and other income	Ps. 342,313	€. 19,350	Ps. 333,437	€. 19,429
Total cost and expenses	293,134	16,570	289,605	16,875
Net income	Ps. 30,216	€. 1,708	Ps. 27,236	€. 1,587
Net income attributable to equity holders of the company	26,819	1,516	23,409	1,364
Other comprehensive income	4,210	238	(18,998)	(1,107)
Total comprehensive income	Ps. 34,426	€. 1,946	Ps. 8,238	€. 480
Total comprehensive income attributable to equity holders of the company	29,826	1,686	5,766	336

Reconciliation from the equity of the associate Heineken to the investment of the Company.

	December 31, 2014		December 31	, 2013
	Million	of	Million	of
	Peso	Euro	Peso	Euro
Equity attributable to equity holders of Heineken	Ps. 222,453	€. 12,409	Ps. 205,038	€. 11,402
Effects of fair value determined by Purchase Price Allocation	88,537	4,939	88,822	4,939
Goodwill	107,560	6,000	107,895	6,000
Equity attributable to equity holders of Heineken adjusted		·		
	Ps. 418,550	€. 23,348	Ps. 401,755	€ 22,341
Economic ownership percentage	20%	20%	20%	20%
Investment in Heineken Company		· ·		•
	Ps. 83,710	€. 4,670	Ps. 80,351	€ 4,468

As of December 31, 2014 and 2013 fair value of Company's investment in Heineken N.V. Holding and Heineken N.V. represented by shares equivalent to 20% of its outstanding shares amounted to Ps. 116,327 (€ 6,489 million) and Ps. 99,279 (€ 5,521 million) based on quoted market prices of those dates. As of April 17, 2015, fair value amounted to € 8,150 million.

During the years ended December 31, 2014, 2013 and 2012, the Company received dividends distributions from Heineken, amounting to Ps. 1,795, Ps. 1,752 and Ps. 1,697, respectively.

Summarized financial information in respect of the interests in individually immaterial of Coca-Cola FEMSA's associates accounted for under the equity method is set out below.

	2014	2013	2012
Total current assets	Ps. 8,622	Ps. 8,232	Ps. 6,958
Total non-current assets	17,854	18,957	12,023
Total current liabilities	5,612	4,080	3,363
Total non-current liabilities	2,684	3,575	2,352
Total revenue	Ps. 20,796	Ps. 20,889	Ps. 16,609
Total cost and expenses	20,173	20,581	15,514
Net income (1)	502	433	858

⁽¹⁾ Includes FEMSA Comercio's investments and other investments.

Summarized financial information in respect of the interests in individually immaterial of Coca-Cola FEMSA's joint ventures accounted for under the equity method is set out below.

Total current assets Ps. 8,735 Ps. 8,622 1	Ps. 1,612
Total non-current assets 22,689 18,483	2,616
Total current liabilities 5,901 6,547	1,977
Total non-current liabilities 2,699 1,939	106
Total revenue Ps. 18,557 Ps. 16,844	Ps. 2,187
Total cost and expenses 19,019 16,622	2,262
Net (loss) income (1) (328) 113	(77)

⁽¹⁾ Includes FEMSA Comercio's investments and other investments.

The Company's share of other comprehensive income from equity investees, net of taxes for the year ended December 31, 2014, 2013 and 2012 are as follows:

	2014	2013	2012
Valuation of the effective portion of derivative financial instruments	Ps. (257)	Ps. (91)	Ps. 113
Exchange differences on translating foreign operations	1,579	(3,029)	183
Remeasurements of the net defined benefit liability	(881)	491	(1,077)
	Ps. 441	Ps. (2,629)	Ps. (781)

Note 11. Property, Plant and Equipment, Net

			Machinery	To City and	D. 11	Investments in Fixed			
Cost	Land	Buildings	and Equipment	Refrigeration Equipment	Returnable Bottles	Assets in Progress	Leasehold Improvements	Other	Total
Cost as of January 1, 2012	Ps. 5,144	Ps. 13,066	Ps. 40.624	Ps. 10.636	Ps. 4,115	Ps. 4,102	Ps. 8,273	Ps. 595	Ps. 86,555
Additions	329	415	4,607	1,176	1,434	6,511	186	186	14,844
Additions from business combinations	206	390	486	84	18		_	_	1,184
Adjustments of fair value of past business combinations	57	312	(462)	(39)	(77)	_	(1)	_	(210)
Transfer of completed projects in progress	137	339	1,721	901	765	(5,183)	1,320	_	_
Transfer to/(from) assets classified as held for sale	_	_	(34)	_	_	(0,100)		_	(34)
Disposals	(82)	(131)	(963)	(591)	(324)	(14)	(100)	(69)	(2,274)
Effects of changes in foreign exchange rates	(107)	(485)	(2,051)	(451)	(134)	(28)	(60)	(41)	(3,357)
Changes in value on the recognition of inflation effects	85	471	1,138	275	17	(31)		83	2,038
Capitalization of borrowing costs	_	_	16	_	_		_	_	16
Cost as of December 31, 2012	Ps. 5,769	Ps. 14,377	Ps. 45,082	Ps. 11,991	Ps. 5,814	Ps. 5,357	Ps. 9,618	Ps. 754	Ps. 98,762
			Machinery and	Refrigeration	Returnable	Investments in Fixed Assets in	Leasehold		
Cost	Land	Buildings	Equipment	Equipment	Bottles	Progress	Improvements	Other	Total
Cost as of January 1, 2013	Ps. 5.769	Ps. 14.377	Ps. 45.082	Ps. 11.991	Ps. 5,814	Ps. 5,357	Ps. 9.618	Ps. 754	Ps. 98,762
Additions	433	167	4,648	1,107	1,435	8,238	13. 3,010	341	16,380
Additions from business combinations	536	2,278	2,814	428	96	614	36	264	7,066
Transfer of completed projects in progress	389	1,158	992	1,144	785	(6,296)	1,828	_	_
Transfer to/(from) assets classified as held for sale	_	_	(216)		_	_	_	_	(216)
Disposals	(11)	(291)	(2,049)	(749)	(324)	(748)	(697)	(15)	(4,884)
Effects of changes in foreign exchange rates	(250)	(1,336)	(3,678)	(1,135)	(466)	(291)	(103)	(55)	(7,314)
Changes in value on the recognition of inflation effects	228	1,191	2,252	603	46	165		277	4,762
Capitalization of borrowing costs			32						32
Cost as of December 31, 2013	Ps. 7,094	Ps. 17,544	Ps. 49,877	Ps. 13,389	Ps. 7,386	Ps. 7,039	Ps. 10,693	Ps. 1,566	Ps. 114,588
Cost									
Cost as of January 1, 2014	Ps. 7,094	Ps. 17,544	Ps. 49,877	Ps. 13,389	Ps. 7,386	Ps. 7,039	Ps. 10,693	Ps. 1,566	Ps. 114,588
Additions	803	54	4,156	32	398	11,209	99	234	16,985
Changes in fair value of past acquisitions	(115)	(610)	891	(57)	_	(68)	99	(253)	(113)
Transfer of completed projects in progress		1,717	2,823	1,523	1,994	(10,050)	1,990	3	_
Transfer to/(from) assets classified as held for sale	_	_	(134)	_	_		_	_	(134)
Disposals	(17)	(144)	(2,243)	(632)	(60)	(5)	(587)	(79)	(3,767)
Effects of changes in foreign exchange rates	(664)	(3,125)	(5,415)	(1,975)	(323)	(545)	(44)	(506)	(12,597)
Changes in value on the recognition of inflation effects	110	355	531	186	7	29		110	1,328
Capitalization of borrowing costs			33			263			296
Cost as of December 31, 2014	Ps. 7,211	Ps. 15,791	Ps. 50,519	Ps. 12,466	Ps. 9,402	Ps. 7,872	Ps. 12,250	Ps. 1,075	Ps. 116,586

			Machinery and	Refrigeration	Returnable	Investments in Fixed Assets in	Leasehold		
Accumulated Depreciation	Land	Buildings	Equipment	Equipment	Bottles	Progress	Improvements	Other	Total
Accumulated Depreciation as of January 1, 2012	Ps. —	Ps. (4,161)	Ps. (17,849)	Ps. (6,044)	Ps. (1,031)	Ps. —	Ps. (2,699)	Ps. (208)	Ps. (31,992)
Depreciation for the year		(361)	(3,781)	(1,173)	(1,149)	_	(639)	(72)	(7,175)
Transfer (to)/from assets classified as held for sale	_	1	10	_	_	_	_	(26)	(15)
Disposals	_	158	951	492	200	_	94	1	1,896
Effects of changes in foreign exchange rates	_	200	749	303	(5)	_	68	(5)	1,310
Changes in value on the recognition of inflation effects		(288)	(641)	(200)	(3)			(5)	(1,137)
Accumulated Depreciation as of December 31, 2012	Ps. —	Ps. (4,451)	Ps. (20,561)	Ps. (6,622)	Ps. (1,988)	Ps. —	Ps. (3,176)	Ps. (315)	Ps. (37,113)
Accumulated Depreciation									
Accumulated Depreciation as of January 1, 2013	Ps. —	Ps. (4,451)	Ps. (20,561)	Ps. (6,622)	Ps. (1,988)	Ps. —	Ps. (3,176)	Ps. (315)	Ps. (37,113)
Depreciation for the year	_	(431)	(4,380)	(1,452)	(1,662)	_	(784)	(96)	(8,805)
Transfer (to)/from assets classified as held for sale	_	- '	105			_	<u>—</u> `		105
Disposals	_	200	1,992	785	33	_	682	6	3,698
Effects of changes in foreign exchange rates	_	591	2,061	755	143	_	8	73	3,631
Changes in value on the recognition of inflation effects		(583)	(996)	(442)	(6)			(122)	(2,149)
Accumulated Depreciation as of December 31, 2013	Ps. —	Ps. (4,674)	Ps. (21,779)	Ps. (6,976)	Ps. (3,480)	Ps. —	Ps. (3,270)	Ps. (454)	Ps. (40,633)
Accumulated Depreciation		,	,					<u> </u>	
Accumulated Depreciation as of January 1, 2014	Ps. —	Ps. (4,674)	Ps. (21,779)	Ps. (6,976)	Ps. (3,480)	Ps. —	Ps. (3,270)	Ps. (454)	Ps. (40,633)
Depreciation for the year	_	(466)	(4,525)	(1,181)	(1,879)	_	(863)	(115)	(9,029)
Transfer (to)/from assets classified as held for sale	_	`— `	62	`-	`—	_	`_ `	<u>`</u>	62
Disposals	_	77	2,086	602	57	_	517	1	3,340
Effects of changes in foreign exchange rates	_	1,512	3,481	1,046	105	_	2	236	6,382
Changes in value on the recognition of inflation effects		(175)	(707)	(135)	(8)			(54)	(1,079)
Accumulated Depreciation as of December 31, 2014	Ps. —	Ps. (3,726)	Ps. (21,382)	Ps. (6,644)	Ps. (5,205)	Ps. —	Ps. (3,614)	Ps. (386)	Ps. (40,957)

						Investments			
			Machinery			in Fixed			
			and	Refrigeration	Returnable	Assets in	Leasehold		
Carrying Amount	Land	Buildings	Equipment	Equipment	Bottles	Progress	Improvements	Other	Total
As of December 31, 2012	Ps. 5,769	Ps . 9,926	Ps. 24,521	Ps. 5,369	Ps. 3,826	Ps. 5,357	Ps. 6,442	Ps. 439	Ps. 61,649
As of December 31, 2013	Ps. 7,094	Ps. 12,870	Ps. 28,098	Ps. 6,413	Ps. 3,906	Ps. 7,039	Ps. 7,423	Ps. 1,112	Ps. 73,955
As of December 31, 2014	Ps. 7,211	Ps. 12,065	Ps. 29,137	Ps. 5,822	Ps. 4,197	Ps. 7,872	Ps. 8,636	Ps. 689	Ps. 75,629

During the years ended December 31, 2014, 2013 and 2012 the Company capitalized Ps. 296, Ps. 32 and Ps. 16, respectively of borrowing costs in relation to Ps. 1,915, Ps. 790 and Ps. 196 in qualifying assets. The effective interest rates used to determine the amount of borrowing costs eligible for capitalization were 4.8%, 4.1% and 4.3%, respectively.

For the years ended December 31, 2014, 2013 and 2012 interest expense, interest income and net foreign exchange losses are analyzed as follows:

	2014	2013	2012
Interest expense, interest income and foreign exchange losses	Ps. 7,080	Ps. 3,887	Ps. 1,937
Amount capitalized (1)	338	57	38
Net amount in consolidated income statements	Ps. 6,742	Ps. 3,830	Ps. 1,899

⁽¹⁾ Amount capitalized in property, plant and equipment and amortized intangible assets. Commitments related to acquisitions of property, plant and equipment are disclosed in Note 25.

Note 12. Intangible Assets

Cost	Rights to Produce and Distribute Coca-Cola Trademark Products	Goodwill	Other Indefinite Lived Intangible Assets	Total Unamortized Intangible Assets	Technology Costs and Management Systems	Systems in Development	Alcohol Licenses	Other	Total Amortized Intangible Assets	Total Intangible Assets
Cost as of January 1, 2012	Ps. 54,938	Ps. 4,515	Ps. 395	Ps. 59,848	Ps. 2,373	Ps. 1,431	Ps. 560	Ps. 281	Ps. 4,645	Ps. 64.493
Purchases			6	6	35	90	166	106	397	403
Acquisition from business combinations	2,973	2,605	_	5,578	_	_	_	_	_	5,578
Capitalization of internally developed	_,_,_	_,,,,,		0,0.0						0,0.0
systems	_	_	_	_	_	38	_	_	38	38
Adjustments of fair value of past										
business combinations	(42)	(148)	_	(190)	_	_	_	_	_	(190)
Transfer of completed development										
systems	_	_	_	_	559	(559)	_	_	_	
Disposals		_	(62)	(62)	(7)		_		(7)	(69)
Effect of movements in exchange rates	(478)	_	_	(478)	(97)	(3)		(3)	(103)	(581)
Changes in value on the recognition of	(404)			404						(404)
inflation effects	(121)	_	_	(121)	_	_	_	_	_	(121)
Capitalization of borrowing costs						22			22	22
Balance as of December 31, 2012	Ps. 57,270	Ps. 6,972	Ps. 339	Ps. 64,581	Ps. 2,863	Ps. 1,019	Ps. 726	Ps. 384	Ps. 4,992	Ps. 69,573
Cost as of January 1, 2013	Ps. 57,270	Ps. 6,972	Ps. 339	Ps. 64,581	Ps. 2,863	Ps. 1,019	Ps. 726	Ps. 384	Ps. 4,992	Ps. 69,573
Purchases	_	_	_	_	164	644	179	123	1,110	1,110
Acquisition from business combinations	19,868	14,692	1,621	36,181	70	_	_	196	266	36,447
Transfer of completed development										
systems	_	_	_	_	172	(172)	_	_	_	_
Disposals		_	(163)	(163)		_	(46)	_	(46)	(209)
Effect of movements in exchange rates	(1,828)	(356)	(10)	(2,194)	(75)	_	_	(13)	(88)	(2,282)
Changes in value on the recognition of										
inflation effects	417			417		113			113	530
Capitalization of borrowing costs					25				25	25
Cost as of December 31, 2013	Ps. 75,727	Ps. 21,308	Ps. 1,787	Ps. 98,822	Ps. 3,219	Ps. 1,604	Ps. 859	Ps. 690	Ps. 6,372	Ps. 105,194

<u>Cost</u>	Rights to Produce and Distribute Coca-Cola Trademark Products	Goodwill	Other Indefinite Lived Intangible Assets	Total Unamortized Intangible Assets	Technology Costs and Management Systems	Systems in Development	Alcohol Licenses	Other	Total Amortized Intangible Assets	Total Intangible Assets
Cost as of January 1, 2014	Ps. 75,727	Ps. 21,308	Ps. 1,787	Ps. 98,822	Ps. 3,219	Ps. 1,604	Ps. 859	Ps. 690	Ps. 6,372	Ps. 105,194
Purchases	_	_	13	13	227	229	168	44	668	681
Change in fair value of past acquisitions	(2,416)	4,117	(205)	1,496	_	_	_	(17)	(17)	1,479
Transfer of completed development systems	_	_	_	_	278	(278)	_	_	_	_
Disposals	_	_	(8)	(8)	(387)	_	_	(33)	(420)	(428)
Effect of movements in exchange rates	(5,343)	(251)	(10)	(5,604)	(152)	(1)	_	(13)	(166)	(5,770)
Changes in value on the recognition of inflation effects	2,295	_	_	2,295	(2)	_	_	_	(2)	2,293
Capitalization of borrowing costs	_	_	_	_	42	_	_	_	42	42
Cost as of December 31, 2014	Ps. 70,263	Ps. 25,174	Ps. 1,577	Ps. 97,014	Ps. 3,225	Ps. 1,554	Ps. 1.027	Ps. 671	Ps. 6,477	Ps. 103,491
Amortization and Impairment Losses Amortization as of January 1, 2012 Amortization expense Disposals Effect of movements in exchange rates Amortization as of December 31, 2012 Amortization as of January 1, 2013 Amortization expense Disposals Effect of movements in exchange rates Amortization as of January 1, 2013 Amortization expense	Ps. — ———————————————————————————————————	Ps. — ———————————————————————————————————	Ps. (103) ———————————————————————————————————	Ps. (103) ———————————————————————————————————	Ps. (1,116) (202) 25 65 Ps. (1,228) (271) 2 3 35 Ps. (1,462)	Ps. — ———————————————————————————————————	Ps. (114) (36) ————————————————————————————————————	Ps. (130) (66) (3) Ps. (199) Ps. (199) (72) 9 Ps. (262)	Ps. (1,360) (304) 25 62 Ps. (1,577) Ps. (1,577) (416) 48 44 Ps. (1,901)	Ps. (1,463) (304) 25 62 Ps. (1,680) Ps. (1,680) (416) 151 44 Ps. (1,901)
Amortization and impairment losses										
Amortization as of January 1, 2014	Ps. —	Ps. —	Ps. —	Ps. —	Ps. (1,462)	Ps. —	Ps. (177)	Ps. (262)	Ps. (1,901)	Ps. (1,901)
Amortization expense	_			_	(268)	_	(58)	(97)	(423)	(423)
Impairment losses	_	_	(36)	(36)		_	_	_		(36)
Disposals	_	_	_	_	387	_	_		387	387
Effect of movements in exchange rates								9	9	9
Amortization as of December 31, 2014	<u>Ps. —</u>	<u>Ps. —</u>	Ps. (36)	Ps. (36)	Ps. (1,343)	<u>Ps. —</u>	Ps. (235)	Ps. (350)	Ps. (1,928)	Ps. (1,964)
Carrying Amount										
As of December 31, 2012	Ps. 57,270	Ps. 6,972	Ps. 236	Ps. 64,478	Ps. 1,635	Ps. 1,019	Ps. 576	Ps. 185	Ps. 3,415	Ps. 67,893
As of December 31, 2013	Ps. 75,727	Ps. 21,308	Ps. 1,787	Ps. 98,822	Ps. 1,757	Ps. 1,604	Ps. 682	Ps. 428	Ps. 4,471	Ps. 103,293
As of December 31, 2014	Ps. 70,263	Ps. 25,174	Ps. 1,541	Ps. 96,978	Ps. 1,882	Ps. 1,554	Ps. 792	Ps. 321	Ps. 4,549	Ps. 101,527
120 01 December 01, 2017	1 3. 7 0,203	2 0, 20,174	1 0, 1,0-11	1 3, 50,570	1 3, 1,002	1 3, 1,004	13.702	10.021	1 3, 7,070	_ 3. 101,0 <i>L</i> /

During the years ended December 31, 2014, 2013 and 2012 the Company capitalized Ps. 42, Ps. 25 and Ps. 22, respectively of borrowing costs in relation to Ps. 600, Ps. 630 and Ps. 674 in qualifying assets, respectively. The effective interest rates used to determine the amount of borrowing costs eligible for capitalization were 4.2%, 4.1% and 4.3%, respectively.

For the years ended 2014, 2013 and 2012, allocation for amortization expense is as follows:

	2014	2013	2012
Cost of goods sold	Ps. 12	Ps. 10	Ps. 3
Administrative expenses	156	249	204
Selling expenses	255	157	97
	Ps. 423	Ps. 416	Ps. 304

The average remaining period for the Company's intangible assets that are subject to amortization is as follows:

	rears
Technology Costs and Management Systems	7
Alcohol Licenses	9

Coca-Cola FEMSA Impairment Tests for Cash-Generating Units Containing Goodwill and Distribution Rights

For the purpose of impairment testing, goodwill and distribution rights are allocated and monitored on an individual country basis, which is considered to be the CGU.

The aggregate carrying amounts of goodwill and distribution rights allocated to each CGU are as follows:

	December 31, 2014	December 31, 2013
Mexico	Ps. 55,137	Ps. 55,126
Guatemala	352	303
Nicaragua	418	390
Costa Rica	1,188	1,134
Panama	884	785
Colombia	5,344	5,895
Venezuela	823	3,508
Brazil	29,622	28,405
Argentina	88	103
Total	Ps. 93,856	Ps. 95,649

Goodwill and distribution rights are tested for impairments annually. The recoverable amounts of the CGUs are based on value-in-use calculations. Value in use was determined by discounting the future cash flows generated from the continuing use of the CGU.

The foregoing forecasts could differ from the results obtained over time; however, Coca-Cola FEMSA prepares its estimates based on the current situation of each of the CGUs.

The recoverable amounts are based on value in use. The value in use of CGUs is determined based on the method of discounted cash flows. The key assumptions used in projecting cash flows are: volume, expected annual long-term inflation, and the weighted average cost of capital ("WACC") used to discount the projected flows.

To determine the discount rate, Coca-Cola FEMSA uses the WACC as determined for each of the cash generating units in real terms and as described in following paragraphs.

The estimated discount rates to perform the IAS 36 "Impairment of assets", impairment test for each CGU consider market participants' assumptions. Market participants were selected taking into consideration the size, operations and characteristics of the business that are similar to those of Coca-Cola FEMSA.

The discount rates represent the current market assessment of the risks specific to each CGU, taking into consideration the time value of money and individual risks of the underlying assets that have not been incorporated in the cash flow estimates. The discount rate calculation is based on the specific circumstances of Coca-Cola FEMSA and its operating segments and is derived from its WACC. The WACC takes into account both debt and equity. The cost of equity is derived from the expected return on investment by Company's investors. The cost of debt is based on the interest bearing borrowings Coca-Cola FEMSA is obliged to service. Segment-specific risk is incorporated by applying individual beta factors. The beta factors are evaluated annually based on publicly available market data.

Market participant assumptions are important because, not only do they include industry data for growth rates, management also assesses how the CGU's position, relative to its competitors, might change over the forecasted period.

The key assumptions used for the value-in-use calculations are as follows:

- Cash flows were projected based on actual operating results and the five-year business plan. Cash flows for a further five-year were forecasted maintaining the same stable growth and margins per country of the last year base. Coca-Cola FEMSA believes that this forecasted period is justified due to the non-current nature of the business and past experiences.
- Cash flows after the first ten-year period were extrapolated using a perpetual growth rate equal to the expected annual population growth, in order to
 calculate the terminal recoverable amount.
- A per CGU-specific Weighted Average Cost of Capital ("WACC") was applied as a hurdle rate to discount cash flows to get the recoverable amount of the
 units; the calculation assumes, size premium adjusting.

The key assumptions by CGU for impairment test as of December 31, 2014 were as follows:

CGU	Pre- tax WACC	Post-tax WACC	Expected Annual Long- Term Inflation 2015-2024	Expected Volume Growth Rates 2015-2024
Mexico	5.5%	5.0%	3.5%	2.3%
Colombia	6.4%	5.9%	3.0%	5.3%
Venezuela	12.9%	12.3%	51.1%	3.9%
Costa Rica	7.7%	7.6%	4.7%	2.7%
Guatemala	10.0%	9.4%	5.0%	4.3%
Nicaragua	12.7%	12.2%	6.0%	2.7%
Panama	7.6%	7.2%	3.8%	4.1%
Argentina	9.9%	9.3%	22.3%	2.5%
Brazil	6.2%	5.6%	6.0%	3.8%

The key assumptions by CGU for impairment test as of December 31, 2013 were as follows:

			Expected Annual Long-	
CGU	Pre-tax <u>WACC</u>	Post-tax WACC	Term Inflation 2014-2024	Expected Volume Growth Rates 2014-2024
Mexico	5.7%	5.1%	3.9%	1.3%
Colombia	6.6%	6.0%	3.0%	5.0%
Venezuela	11.5%	10.8%	32.2%	2.5%
Costa Rica	7.5%	7.2%	5.0%	2.4%
Guatemala	10.4%	9.7%	5.2%	5.2%
Nicaragua	13.1%	12.5%	6.3%	4.1%
Panama	7.7%	7.1%	4.2%	5.7%
Argentina	11.6%	10.9%	11.1%	3.8%
Brazil	6.6%	5.9%	6.0%	4.4%

The values assigned to the key assumptions represent management's assessment of future trends in the industry and are based on both external sources and internal sources (historical data). Coca-Cola FEMSA consistently applied its methodology to determine CGU specific WACC's to perform its annual impairment testing.

Sensitivity to Changes in Assumptions

At December 31, 2014 Coca-Cola FEMSA performed an additional impairment sensitivity calculation, taking into account an adverse change in post-tax WACC, according to the country risk premium, using for each country the relative standard deviation between equity and sovereign bonds and an additional sensitivity to the volume of 100 basis points, except for Costa Rica and concluded that no impairment would be recorded.

CGU	Change in WACC	Change in Volume Growth CAGR ⁽¹⁾	Effect on Valuation
Mexico	+1.5%	-1.0%	Passes by 6.62x
Colombia	+0.6%	-1.0%	Passes by 6.17x
Venezuela	+5.8%	-1.0%	Passes by 8.94x
Costa Rica	+2.2%	-0.6%	Passes by 1.78x
Guatemala	+1.9%	-1.0%	Passes by 4.67x
Nicaragua	+3.6%	-1.0%	Passes by 1.77x
Panama	+1.9%	-1.0%	Passes by 7.00x
Argentina	+3.5%	-1.0%	Passes by 65.61x
Brazil	+2.0%	-1.0%	Passes by 1.86x

⁽¹⁾ Compound Annual Growth Rate (CAGR).

Note 13. Other Assets, Net and Other Financial Assets

13.1 Other assets, net

	December 31, 2014	December 31, 2013
Agreement with customers, net	Ps. 239	Ps. 314
Long term prepaid advertising expenses	87	102
Guarantee deposits (1)	1,400	1,147
Prepaid bonuses	92	116
Advances to acquire property, plant and equipment	988	866
Recoverable taxes	1,329	185
Others	782	770
	Ps. 4,917	Ps. 3,500

⁽¹⁾ As it is customary in Brazil, the Company is required to collaterize tax, legal and labor contingencies by guarantee deposits (see Note 25.7).

13.2 Other financial assets

	December 31,	December 31,
	2014	2013
Non-current accounts receivable	Ps.155	Ps. 1,120
Derivative financial instruments (see Note 20)	6,299	1,472
Other non-current financial assets	97	161
	Ps. 6,551	Ps. 2,753

As of December 31, 2014 and 2013, the fair value of long term accounts receivable amounted to Ps. 69 and Ps. 1,142, respectively. The fair value is calculated based on the discounted value of contractual cash flows whereby the discount rate is estimated using rates currently offered for receivable of similar amounts and maturities, which is considered to be level 2 in the fair value hierarchy.

Note 14. Balances and Transactions with Related Parties and Affiliated Companies

Balances and transactions between the Company and its subsidiaries have been eliminated on consolidation and are not disclosed in this note.

The consolidated statements of financial positions and consolidated income statements include the following balances and transactions with related parties and affiliated companies:

	December 31, 2014	December 31, 2013
Balances		
Due from The Coca-Cola Company (see Note 7) (1)(9)	Ps. 1,584	Ps. 1,700
Balance with BBVA Bancomer, S.A. de C.V. (2)	4,083	2,357
Balance with Grupo Financiero Banorte, S.A. de C.V. (2)	3,653	817
Instituto Tecnológico y de Estudios Superiores de Monterrey, A.C. (3)	126	171
Due from Heineken Company (1)(7)	811	454
Due from Grupo Estrella Azul (3)	59	_
Due from Compañía Panameña de Bebidas, S.A.P.I de C.V. (3)(8)	_	893
Other receivables (1)(4)	1,209	924
Due to The Coca-Cola Company (6)(9)	Ps. 4,343	Ps. 5,562
Due to BBVA Bancomer, S.A. de C.V. (5)	149	1,080
Due to Caffenio (6)(7)	111	7
Due to Grupo Financiero Banamex, S.A. de C.V. (5)	_	1,962
Due to British American Tobacco Mexico (6)	_	280
Due to Heineken Company (6)(7)	2,408	2,339
Other payables (6)	1,206	605

- (1) Presented within accounts receivable.
- (2) Presented within cash and cash equivalents.
- (3) Presented within other financial assets.
- (4) Presented within other current financial assets.
- (5) Recorded within bank loans.
- (6) Recorded within accounts payable.
- (7) Associates.
- (8) Joint venture.
- (9) Non controlling interest.

Balances due from related parties are considered to be recoverable. Accordingly, for the years ended December 31, 2014 and 2013, there was no expense resulting from the uncollectibility of balances due from related parties.

Transactions	2014	2013	2012
Income:			
Services to Heineken Company (1)	Ps. 3,544	Ps. 2,412	Ps. 2,979
Logistic services to Grupo Industrial Saltillo, S.A. de C.V. (3)	313	287	242
Sales of Grupo Inmobiliario San Agustin, S.A. shares to Instituto Tecnologico y de Estudios Superiores de			
Monterrey, A.C. (3)	_		391
Logistic services to Jugos del Valle (1)	513	471	431
Other revenues from related parties	670	399	341
Expenses:			
Purchase of concentrate from The Coca-Cola Company (2)	Ps. 28,084	Ps. 25,985	Ps. 23,886
Purchases of raw material and beer from Heineken Company (1)	15,133	11,865	11,013
Purchase of coffee from Caffenio (1)	1,404	1,383	342
Purchase of baked goods and snacks from Grupo Bimbo, S.A.B. de C.V. (3)	3,674	2,860	2,394
Purchase of cigarettes from British American Tobacco Mexico (3)	_	2,460	2,342
Advertisement expense paid to The Coca-Cola Company (2)(4)	1,167	1,291	1,052
Purchase of juices from Jugos del Valle, S.A.P.I. de C.V. (1)	2,592	2,628	1,985
Purchase of sugar from Promotora Industrial Azucarera, S.A. de C.V.(1)	1,020	956	423
Interest expense and fees paid to BBVA Bancomer, S.A. de C.V. (3)	99	77	205
Purchase of sugar from Beta San Miguel (3)	1,389	1,557	1,439
Purchase of sugar, cans and aluminum lids from Promotora Mexicana de Embotelladores, S.A. de C.V. (3)	567	670	711
Purchase of canned products from IEQSA (1)	591	615	483
Advertising paid to Grupo Televisa, S.A.B. (3)	158	92	124
Interest expense paid to Grupo Financiero Banamex, S.A. de C.V. (3)	2	19	_
Insurance premiums for policies with Grupo Nacional Provincial, S.A.B. (3)	140	67	57
Donations to Instituto Tecnológico y de Estudios Superiores de Monterrey, A.C. (3)	42	78	109
Donations to Fundación FEMSA, A.C. (3)	_	27	864
Purchase of plastic bottles from Embotelladora del Atlántico, S.A. (formerly Complejo Industrial Pet, S.A.) (3)	174	124	99
Donations to Difusión y Fomento Cultural, A.C. (3)	73	_	29
Interest expense paid to The Coca-Cola Company (2)	4	60	24
Other expenses with related parties	321	299	389

⁽¹⁾ Associates.

⁽²⁾ Non controlling interest.

⁽³⁾ Members of the board of directors in FEMSA participate in board of directors of this entity.

⁽⁴⁾ Net of the contributions from The Coca-Cola Company of Ps. 4,118, Ps. 4,206 and Ps. 3,018, for the years ended in 2014, 2013 and 2012, respectively.

Also as disclosed in Note 10, during January 2013, Coca-Cola FEMSA purchased its 51% interest in CCFPI from The Coca-Cola Company. The remainder of CCFPI is owned by The Coca-Cola Company and Coca-Cola FEMSA has currently outstanding certain call and put options related to CCFPI's equity interests.

Commitments with related parties

Related Party	Commitment	Conditions
Heineken Company	Supply	Supply of all beer products in Mexico's OXXO stores. The
		contract may be renewed for five years or additional
		periods. At the end of the contract OXXO will not hold
		exclusive contract with another supplier of beer for the
		next 3 years. Commitment term, Jan 1st, 2010 to Jun 30,
		2020.

The benefits and aggregate compensation paid to executive officers and senior management of the Company were as follows:

	2014	2013	2012
Short-term employee benefits paid	Ps. 964	Ps. 1,268	Ps. 1,022
Postemployment benefits	45	37	37
Termination benefits	114	25	13
Share based payments	283	306	275

Note 15. Balances and Transactions in Foreign Currencies

Assets, liabilities and transactions denominated in foreign currencies are those realized in a currency different than the functional currency of the Company. As of the end and for the years ended on December 31, 2014, 2013 and 2012, assets, liabilities and transactions denominated in foreign currencies, expressed in Mexican pesos (contractual amounts) are as follows:

	Ass	sets	Lial	oilities
Balances	Short-Term	Long-Term	Short-Term	Long- Term
As of December 31, 2014				
U.S. dollars	Ps. 5,890	Ps. 989	Ps. 7,218	Ps. 66,140
Euros	32	_	27	_
Other currencies	27	1,214	50	31
Total	Ps. 5,949	Ps. 2,203	Ps. 7,295	Ps. 66,171
As of December 31, 2013			·	
U.S. dollars	Ps. 5,340	Ps. 969	Ps. 6,061	Ps. 53,929
Euros	333	_	152	
Other currencies	_	186	251	115
Total	Ps. 5,673	Ps. 1,155	Ps. 6,464	Ps. 54,044

Transactions	Revenues	Disposal Shares	Other Revenues	Purchases of Raw Materials	Interest Expense	Consulting Fees	Assets Acquisitions	Other
For the year ended								
December 31, 2014								
U.S. dollars	Ps. 2,817	Ps. —	Ps. 641	Ps. 15,006	Ps. 1,669	Ps. 14	Ps. 478	Ps. 2,068
Euros	7	_	_	80	15	_	5	13
Other currencies	178	_	_	10	_	_	_	4
Total	Ps. 3,002	Ps. —	Ps. 641	Ps. 15,096	Ps. 1,684	Ps. 14	Ps. 483	Ps. 2,085
For the year ended December 31, 2013								
U.S. dollars	Ps. 2,013	Ps. —	Ps. 605	Ps. 15,017	Ps. 435	Ps. 11	Ps. 80	Ps. 1,348
Euros	1	_	3	55	9		2	15
Other currencies								3
Total	Ps. 2,014	Ps. —	Ps. 608	Ps. 15,072	Ps. 444	Ps. 11	Ps. 82	Ps. 1,366
For the year ended December 31, 2012								
U.S. dollars	Ps. 1,631	Ps. 1,127	Ps. 717	Ps. 12,016	Ps. 380	Ps. 13	Ps. 154	Ps. 1,585
Euros	_	_	_	_	_	_	32	10
Other currencies		_	_		_	_	_	68
Total	Ps. 1,631	Ps. 1,127	Ps. 717	Ps. 12,016	Ps. 380	Ps. 13	Ps. 186	Ps. 1,663

Mexican peso exchange rates effective at the dates of the consolidated statements of financial position and at the issuance date of the Company's consolidated financial statements were as follows:

	December 31,		April 17,
	2014	2013	2015
US dollar	14.7180	13.0765	15.3891
Euro	17.9182	18.0079	16.5669

Note 16. Post-Employment and Other Long-Term Employee Benefits

The Company has various labor liabilities for employee benefits in connection with pension, seniority and post-retirement medical benefits. Benefits vary depending upon the country where the individual employees are located. Presented below is a discussion of the Company's labor liabilities in Mexico and Venezuela, which comprise the substantial majority of those recorded in the consolidated financial statements.

During 2014, Coca-Cola FEMSA settled its pension plan in Brazil and consequently Coca-Cola FEMSA recognized the corresponding effects of the settlement as disclosed below.

16.1 Assumptions

The Company annually evaluates the reasonableness of the assumptions used in its labor liability for post-employment and other non-current employee benefits computations.

Actuarial calculations for pension and retirement plans, seniority premiums and post-retirement medical benefits, as well as the associated cost for the period, were determined using the following long-term assumptions for non-hyperinflationary Mexico and Brazil:

<u>Mexico</u>	December 31, 2014	December 31, 2013	December 31, 2012
Financial:			
Discount rate used to calculate the defined benefit obligation	7.00%	7.50%	7.10%
Salary increase	4.50%	4.79%	4.79%
Future pension increases	3.50%	3.50%	3.50%
Healthcare cost increase rate	5.10%	5.10%	5.10%
Biometric:			
Mortality (1)	EMSSA 2009	EMSSA 82-89	EMSSA 82-89
Disability (2)	IMSS - 97	IMSS - 97	IMSS - 97
Normal retirement age	60 years	60 years	60 years
Employee turnover table (3)	BMAR 2007	BMAR 2007	BMAR 2007

Measurement date December:

- (1) EMSSA. Mexican Experience of social security. Updated due to lower mortality rates.
- (2) IMSS. Mexican Experience of Instituto Mexicano del Seguro Social.
- (3) BMAR. Actuary experience.

Brazil	December 31, 2014	December 31, 2013	December 31, 2012
Financial:			
Discount rate used to calculate the defined benefit obligation	12.00%	10.70%	9.30%
Salary increase	7.20%	6.80%	5.00%
Future pension increases	6.20%	5.80%	4.00%
Biometric:			
Mortality (1)(2)	EMSSA 2009	UP84	UP84
Disability (3)	IMSS - 97	IMSS - 97	IMSS - 97
Normal retirement age	65 years	65 years	65 years
Employee turnoyer table	Brazil ⁽⁴⁾	Brazil(4)	Brazil ⁽⁴⁾

Measurement date December:

- (1) EMSSA. Mexican Experience of social security. Updated due to lower mortality rates.
- (2) UP84. Unisex mortality table.
- (3) IMSS. Mexican Experience of Instituto Mexicano del Seguro Social.
- (4) Rest of employee turnover bases on the experience of the Company's subsidiary in Brazil.

Venezuela is a hyper-inflationary economy. The actuarial calculations for post-employment benefit (termination indemnity), as well as the associated cost for the period, were determined using the following long-term assumptions which are "real" assumptions (excluding inflation):

Venezuela	December 31, 2014	December 31, 2013	December 31, 2012
Financial:			
Discount rate used to calculate the defined benefit obligation	1.00%	1.00%	1.50%
Salary increase	1.00%	1.00%	1.50%
Biometric:			
Mortality (1)	EMSSA 2009	EMSSA 82-89	EMSSA 82-89
Disability (2)	IMSS - 97	IMSS - 97	IMSS - 97
Normal retirement age	65 years	65 years	65 years
Employee turnover table (3)	BMAR 2007	BMAR 2007	BMAR 2007

Measurement date December:

- (1) EMSSA. Mexican Experience of social security. Updated due to lower mortality rates.
- (2) IMSS. Mexican Experience of Instituto Mexicano del Seguro Social.
- (3) BMAR. Actuary experience.

In Mexico the methodology used to determine the discount rate was the Yield or Internal Rate of Return ("IRR") which involves a yield curve. In this case, the expected rates of each period were taken from a yield curve of Mexican Federal Government Treasury Bond (known as CETES in Mexico).

In order to valuate the plan and the effects of the settlement in Brazil the methodology used to determine the discount rate was the Yield or Internal Rate of Return ("IRR") which involves a yield curve. In this case, the expected rates of each period were taken from a yield curve of fixed long term bonds of Federal Republic of Brazil.

In Venezuela the methodology used to determine the discount rate started with reference to the interest rate of bonds of similar denomination issued by the Republic of Venezuela, with subsequent consideration of other economic assumptions appropriate for hyper-inflationary economy. Ultimately, the discount rates disclosed in the table above are calculated in real terms (without inflation).

In Mexico upon retirement, the Company purchases an annuity for the employee, which will be paid according to the option chosen by the employee.

Based on these assumptions, the amounts of benefits expected to be paid out in the following years are as follows:

	Pension and Retirement Plans	Seniority Premiums	Post Retirement Medical Services	Post- employment (Venezuela)	Total
2015	Ps. 549	Ps. 52	Ps. 14	Ps. 7	Ps. 622
2016	192	41	31	8	272
2017	202	43	31	9	285
2018	210	43	32	9	294
2019	183	45	33	10	271
2020 to 2024	1,064	273	245	75	1,657

16.2 Balances of the liabilities for post-employment and other long-term employee benefits

	December 31, 2014	December 31, 2013
Pension and Retirement Plans:		
Defined benefit obligation	Ps. 5,270	Ps. 4,866
Pension plan funds at fair value	(2,015)	(2,230)
Net defined benefit liability	3,255	2,636
Effect due to asset ceiling		94
Net defined benefit liability after asset ceiling	Ps. 3,255	Ps. 2,730
Seniority Premiums:		
Defined benefit obligation	Ps. 563	Ps. 475
Seniority premium plan funds at fair value	(87)	(90)
Net defined benefit liability	Ps. 476	Ps. 385
Postretirement Medical Services:		
Defined benefit obligation	Ps. 338	Ps. 267
Medical services funds at fair value	(56)	(51)
Net defined benefit liability	Ps. 282	Ps. 216
Post-employment:		
Defined benefit obligation	Ps. 194	Ps. 743
Post-employment plan funds at fair value	_	_
Net defined benefit liability	Ps. 194	Ps. 743
Total post-employment and other long-term employee benefits	Ps. 4,207	Ps. 4,074

As of December 2013, the net defined benefit liability of the pension and retirement plan includes an asset generated in Brazil (the following information is included in the consolidated information of the tables above), which is as follows:

	December 31,
	2013
Defined benefit obligation	2013 Ps. 313
Pension plan funds at fair value	(498)
Net defined benefit asset	(185)
Effect due to asset ceiling	94
Net defined benefit asset after asset ceiling	Ps. (91)

16.3 Trust assets

Trust assets consist of fixed and variable return financial instruments recorded at market value, which are invested as follows:

Type of Instrument Fixed return:	December 31, 2014	December 31, 2013
Traded securities	19%	15%
Bank instruments	8%	6%
Federal government instruments of the respective countries	57%	57%
Variable return:		
Publicly traded shares	16%	22%
	100%	100%

In Mexico, the regulatory framework for pension plans is established in the Income Tax Law and its Regulations, the Federal Labor Law and the Mexican Social Security Institute Law. None of these laws establish minimum funding levels or a minimum required level of contributions.

At December 31, 2013, in Brazil, the regulatory framework for pension plans is established by the Brazilian Social Security Institute (INSS), which indicates that the contributions must be made by the Company and the workers. There are not minimum funding requirements of contributions in Brazil neither contractual nor given.

In Venezuela, the regulatory framework for post-employment benefits is established by the Organic Labor Law for Workers (LOTTT). The organic nature of this law means that its purpose is to defend constitutional rights, and therefore has precedence over other laws.

In Mexico, the Income Tax Law requires that, in the case of private plans, certain notifications must be submitted to the authorities and a certain level of instruments must be invested in Federal Government securities among others.

The Company's various pension plans have a technical committee that is responsible for verifying the correct operation of the plan with regard to the payment of benefits, actuarial valuations of the plan, and supervise the trustee. The committee is responsible for determining the investment portfolio and the types of instruments the fund will be invested in. This technical committee is also responsible for reviewing the correct operation of the plans in all of the countries in which the Company has these benefits.

The risks related to the Company's employee benefit plans are primarily attributable to the plan assets. The Company's plan assets are invested in a diversified portfolio, which considers the term of the plan so as to invest in assets whose expected return coincides with the estimated future payments.

Since the Mexican Tax Law limits the plan asset investment to 10% for related parties, this risk is not considered to be significant for purposes of the Company's Mexican subsidiaries.

In Mexico, the Company's policy is to invest at least 30% of the fund assets in Mexican Federal Government instruments. Guidelines for the target portfolio have been established for the remaining percentage and investment decisions are made to comply with these guidelines insofar as the market conditions and available funds allow.

At December 31, 2013, in Brazil, the investment target is to obtain the consumer price index (inflation), plus six percent. Investment decisions are made to comply with this guideline insofar as the market conditions and available funds allow.

On May 7, 2012, the President of Venezuela amended the Organic Law for Workers (LOTTT), which establishes a minimum level of social welfare benefits to which workers have a right when their labor relationship ends for whatever reason. This benefit is computed based on the last salary received by the worker and retroactive to June 19, 1997 for any employee who joined the Company prior to that date. For employees who joined the Company after June 19, 1997, the benefit is computed based on the date on which the employee joined the Company. An actuarial computation must be performed using the projected unit credit method to determine the amount of the labor obligations that arise. As a result of the initial calculation, there was an amount for Ps. 381 included in the other expenses caption in the consolidated income statement reflecting past service costs during the year ended December 31, 2012 (See Note 19).

In Mexico, the amounts and types of securities of the Company in related parties included in portfolio fund are as follows:

	2014	2013
Debt:		
Cementos Mexicanos. S.A.B. de C.V.	Ps. 7	Ps. —
Grupo Televisa, S.A.B. de C.V.	45	3
Grupo Financiero Banorte, S.A.B. de C.V.	12	_
El Puerto de Liverpool, S.A.B. de C.V.	5	5
Grupo Industrial Bimbo, S. A. B. de C. V.	3	3
Grupo Financiero Banamex, S.A.B. de C.V.	_	22
Teléfonos de México, S.A. de C.V.	_	4
Capital:		
Fomento Económico Mexicano, S.A.B. de C.V.	96	85
Coca-Cola FEMSA, S.A,B. de C.V.	12	19
Grupo Televisa, S.A.B. de C.V.	_	3
Alfa, S.A.B. de C.V.	8	4
Grupo Aeroportuario del Sureste, S.A.B. de C.V.	_	1
Grupo Industrial Bimbo, S.A.B. de C.V.	_	1
The Coca-Cola Company	11	_
Gentera	7	_

At December 31, 2013, in Brazil, the amounts and types of securities of the Company in related parties included in plan assets are as follows:

	December 31,
Brazil Portfolio_	
Debt:	
HSBC—Sociedad de inversión Atuarial INPC (Brazil)	Ps. 383
Capital:	
HSBC—Sociedad de inversión Atuarial INPC (Brazil)	114

During the years ended December 31, 2014 and 2013, the Company did not make significant contributions to the plan assets and does not expect to make material contributions to the plan assets during the following fiscal year.

16.4 Amounts recognized in the consolidated income statements and the consolidated statement of comprehensive income

		Income	Statement		OCI (2)
December 31, 2014	Current Service Cost	Past Service Cost	Gain or Loss on Settlement	Net Interest on the Net Defined Benefit Liability ⁽¹⁾	Remeasurements of the Net Defined Benefit Liability
Pension and retirement plans	Ps. 221	Ps. 54	Ps. (193)	Ps. 279	Ps. 998
Seniority premiums	75	9	(27)	28	76
Postretirement medical services	10	_	_	16	74
Post-employment Venezuela	24			18	99
Total	Ps. 330	Ps. 63	Ps. (220)	Ps. 341	Ps. 1,247
<u>December 31, 2013</u>					
Pension and retirement plans	Ps. 220	Ps. 12	Ps. (7)	Ps. 164	Ps. 470
Seniority premiums	55	_	_	22	44
Postretirement medical services	11	_	_	15	14
Post-employment Venezuela	48			67	312
Total	Ps. 334	Ps. 12	Ps. (7)	Ps. 268	Ps. 840
December 31, 2012					
Pension and retirement plans	Ps. 185	Ps. —	Ps. 1	Ps. 136	Ps. 499
Seniority premiums	42	_	_	17	38
Postretirement medical services	8	_	_	14	25
Post-employment Venezuela	48	381	_	63	71
Total	Ps. 283	Ps. 381	Ps. 1	Ps. 230	Ps. 633

⁽¹⁾ Interest due to asset ceiling amounted to Ps. 8 and Ps. 11 in 2013 and 2012, respectively.

For the years ended December 31, 2014, 2013 and 2012, current service cost of Ps. 330, Ps. 334 and Ps. 283 has been included in the consolidated income statement as cost of goods sold, administration and selling expenses.

Remeasurements of the net defined benefit liability recognized in other comprehensive income are as follows:

	December 31, 2014	December 31, 2013	December 31, 2012
Amount accumulated in other comprehensive income as of the beginning of the period, net of tax	Ps. 585	Ps. 469	Ps. 190
Actuarial losses arising from exchange rates	(173)	(26)	(13)
Remeasurements during the year, net of tax	318	251	20
Actuarial gains arising from changes in demographic assumptions	41	_	
Actuarial gains and (losses) arising from changes in financial assumptions	171	(109)	281
Changes in the effect of limiting a net defined benefit asset to the asset ceiling			(9)
Amount accumulated in other comprehensive income as of the end of the period, net of tax	Ps. 942	Ps. 585	Ps. 469

Remeasurements of the net defined benefit liability include the following:

- The return on plan assets, excluding amounts included in interest expense.
- Actuarial gains and losses arising from changes in demographic assumptions.
- Actuarial gains and losses arising from changes in financial assumptions.
- Changes in the effect of limiting a net defined benefit asset to the asset ceiling, excluding amounts included in interest expense.

⁽²⁾ Amounts accumulated in other comprehensive income as of the end of the period.

16.5 Changes in the balance of the defined benefit obligation for post-employment

	December 31, 2014	December 31, 2013	December 31, 2012
Pension and Retirement Plans:			
Initial balance	Ps. 4,866	Ps. 4,495	Ps. 3,972
Current service cost	221	220	185
Past service cost	54		
Interest expense	353	311	288
Settlement	(482)	(7)	1
Remeasurements of the net defined benefit obligation	378	(143)	238
Foreign exchange (gain) loss	42	(60)	(67)
Benefits paid	(162)	(152)	(154)
Plan amendments	_	28	_
Acquisitions		174	32
Ending balance	Ps. 5,270	Ps. 4,866	Ps. 4,495
Seniority Premiums:			
Initial balance	Ps. 475	Ps. 324	Ps. 241
Current service cost	75	55	42
Past service cost	9	_	_
Interest expense	33	24	19
Curtailment	(27)		(2)
Remeasurements of the net defined benefit obligation	29	2	33
Benefits paid	(37)	(36)	(23)
Acquisitions	6	106	14
Ending balance	Ps. 563	Ps. 475	Ps. 324
Postretirement Medical Services:			
Initial balance	Ps. 267	Ps. 267	Ps. 235
Current service cost	10	11	8
Interest expense	20	17	17
Remeasurements of the net defined benefit obligation	60	(11)	25
Benefits paid	(19)	(17)	(18)
Ending balance	Ps. 338	Ps. 267	Ps. 267
Post-employment:			
Initial balance	Ps. 743	Ps. 594	Ps. —
Current service cost	24	48	48
Past service cost	_	_	381
Interest expense	18	67	63
Remeasurements of the net defined benefit obligation	54	238	108
Foreign exchange (gain) loss	(638)	(187)	
Benefits paid	(7)	(17)	(6)
Ending balance	Ps. 194	Ps. 743	Ps. 594

16.6 Changes in the balance of plan assets

	December 31, 2014	December 31, 2013	December 31, 2012
Total Plan Assets:			
Initial balance	Ps. 2,371	Ps. 2,110	Ps. 1,991
Actual return on trust assets	133	29	145
Foreign exchange (gain) loss	(8)	(73)	(91)
Life annuities	197	88	29
Benefits paid	_	_	(12)
Acquisitions	_	201	48
Plan amendments	_	16	_
Effect due to settlement	(535)	_	_
Ending balance	Ps. 2,158	Ps. 2,371	Ps. 2,110

As a result of the Company's investments in life annuities plan, management does not expect it will need to make material contributions to plan assets in order to meet its future obligations.

16.7 Variation in assumptions

The Company decided that the relevant actuarial assumptions that are subject to sensitivity and valuated through the projected unit credit method, are the discount rate, the salary increase rate and healthcare cost increase rate. The reasons for choosing these assumptions are as follows:

- Discount rate: The rate that determines the value of the obligations over time.
- Salary increase rate: The rate that considers the salary increase which implies an increase in the benefit payable.
- Healthcare cost increase rate: The rate that considers the trends of health care costs which implies an impact on the postretirement medical service obligations and the cost for the year.

The following table presents the amount of defined benefit plan expense and OCI impact in absolute terms of a variation of 0.5% in the assumptions on the net defined benefit liability associated with the Company's defined benefit plans. The sensitivity of this 0.5% on the significant actuarial assumptions is based on a projected long-term discount rates to Mexico and a yield curve projections of long-term sovereign bonds:

<u>+0.5%:</u>		Income S	Statement		OCI
Discount rate used to calculate the defined benefit obligation and the net interest on the net defined benefit liability	Current Service Cost	Past <u>Service Cost</u>	Gain or Loss on Settlement	Net Interest on the Net Defined Benefit Liability (Asset)	Remeasurements of the Net Defined Benefit Liability (Asset)
Pension and retirement plans	Ps. 209	Ps. 52	Ps. (95)	Ps. 192	Ps. 545
Seniority premiums	71	8	(25)	29	36
Postretirement medical services	10	_	_	16	35
Post-employment	22			17	85
Total	Ps. 312	Ps. 60	Ps. (120)	Ps. 254	Ps. 701
Expected salary increase					
Pension and retirement plans	Ps. 231	Ps. 56	Ps. (111)	Ps. 206	Ps. 1,083
Seniority premiums	78	9	(28)	30	93
Postretirement medical services	10	_	_	16	74
Post-employment	27			19	124
Total	Ps. 346	Ps. 65	Ps. (139)	Ps. 271	Ps. 1,374
Assumed rate of increase in healthcare costs					
Postretirement medical services	Ps. 11	Ps. —	Ps. —	Ps. 17	Ps. 88
-0.5%:					
Pension and retirement plans	Ps. 234	Ps. 57	Ps. (108)	Ps. 198	Ps. 1,070
Seniority premiums	79	9	(29)	29	113
Postretirement medical services	11	_	_	16	87
Post-employment	26			19	117
Total	Ps. 350	Ps. 66	Ps. (137)	Ps. 262	Ps. 1,387
Expected salary increase					
Pension and retirement plans	Ps. 210	Ps. 53	Ps. (99)	Ps. 183	Ps. 547
Seniority premiums	73	8	(27)	27	69
Postretirement medical services	10	_	_	16	74
Post-employment	22			15	79
Total	Ps. 315	Ps. 61	Ps. (126)	Ps. 241	Ps. 769
Assumed rate of increase in healthcare costs					
Postretirement medical services	Ps. 10	<u>Ps. —</u>	Ps. —	Ps. 15	Ps. 34

16.8 Employee benefits expense

For the years ended December 31, 2014, 2013 and 2012, employee benefits expenses recognized in the consolidated income statements are as follows:

	2014	2013	2012
Wages and salaries	Ps. 35,659	Ps. 36,995	Ps. 31,561
Social security costs	5,872	5,741	3,874
Employee profit sharing	1,138	1,936	1,650
Post employment benefits	514	607	514
Post employment benefits recognized in other expenses (Note 19)	_	_	381
Share-based payments	283	306	275
Termination benefits	431	480	541
	Ps. 43,897	Ps. 46,065	Ps. 38,796

Note 17. Bonus Programs

17.1 Quantitative and qualitative objectives

The bonus program for executives is based on complying with certain goals established annually by management, which include quantitative and qualitative objectives, and special projects.

The quantitative objectives represent approximately 50% of the bonus, and are based on the Economic Value Added ("EVA") methodology. The objective established for the executives at each entity is based on a combination of the EVA generated per entity and the EVA generated by the Company, calculated at approximately 70% and 30%, respectively. The qualitative objectives and special projects represent the remaining 50% of the annual bonus and are based on the critical success factors established at the beginning of the year for each executive.

The bonus amount is determined based on each eligible participant's level of responsibility and based on the EVA generated by the applicable business unit the employee works for. This formula is established by considering the level of responsibility within the organization, the employees' evaluation and competitive compensation in the market. The bonus is granted to the eligible employee on an annual basis and after withholding applicable taxes.

17.2 Share-based payment bonus plan

The Company has implemented a stock incentive plan for the benefit of its senior executives. As discussed above, this plan uses as its main evaluation metric the Economic Value Added, or EVA. Under the EVA stock incentive plan, eligible employees are entitled to receive a special annual bonus (fixed amount), to be paid in shares of FEMSA or Coca-Cola FEMSA, as applicable or stock options (the plan considers providing stock options to employees; however, since inception only shares of FEMSA or Coca-Cola FEMSA have been granted).

The plan is managed by FEMSA's chief executive officer (CEO), with the support of the board of directors, together with the CEO of the respective sub-holding company. FEMSA's Board of Directors is responsible for approving the plan's structure, and the annual amount of the bonus. Each year, FEMSA's CEO in conjunction with the Evaluation and Compensation Committee of the board of directors and the CEO of the respective sub-holding company determine the employees eligible to participate in the plan and the bonus formula to determine the number of shares to be received, which vest ratably over a six year period. On such date, the Company and the eligible employee agree to the share-based payment arrangement, being when it and the counterparty have a shared understanding of the terms and conditions of the arrangement. FEMSA accounts for its share-based payment bonus plan as an equity-settled share based payment transaction as it will ultimately settle its obligations with its employees by issuing its own shares or those of its subsidiary Coca-Cola FEMSA.

The Company contributes the individual employee's special bonus (after taxes) in cash to the Administrative Trust (which is controlled and consolidated by FEMSA), who then uses the funds to purchase FEMSA or Coca-Cola FEMSA shares (as instructed by the Administrative Trust's Technical Committee), which are then allocated to such employee. The Administrative Trust tracks the individual employees' account balance. FEMSA created the Administrative Trust with the objective of administering the purchase of FEMSA and Coca-Cola FEMSA shares by each of its subsidiaries with eligible executives participating in the stock incentive plan. The Administrative Trust's objectives are to acquire FEMSA shares, or shares of Coca-Cola FEMSA and to manage the shares granted to the individual employees based on instructions set forth by the Technical Committee. Once the shares are acquired following the Technical Committee's instructions, the Administrative Trust assigns to each participant their respective rights. As the trust is controlled and therefore consolidated by FEMSA, shares purchased in the market and held within the Administrative Trust are presented as treasury stock (as it relates to FEMSA's shares) or as a reduction of the noncontrolling interest (as it relates to Coca-Cola FEMSA's shares) in the consolidated statement of changes in equity, on the line issuance (repurchase) of shares associated with share-based payment plans. Should an employee leave prior to their shares vesting, they would lose the rights to such shares, which would then remain within the Administrative Trust and be able to be reallocated to other eligible employees as determined by the Company. The incentive plan target is expressed in months of salary, and the final amount payable is computed based on a percentage of compliance with the goals established every year. For the years ended December 31, 2014, 2013 and 2012, the compensation expense recorded in the consolidated income statement amounted to Ps. 283, Ps. 306 and Ps. 275, respectively.

All shares held in the Administrative Trust are considered outstanding for diluted earnings per share purposes and dividends on shares held by the trust are charged to retained earnings.

As of December 31, 2014 and 2013, the number of shares held by the trust associated with the Company's share based payment plans is as follows:

		Number o	f Shares	
	FEMSA	A UBD	KO	FL
	2014	2013	2014	2013
Beginning balance	7,001,428	8,416,027	1,780,064	2,421,876
Shares acquired by the Administrative Trust to employees	517,855	2,285,948	330,730	407,487
Shares released from Administrative trust to employees upon vesting	(2,755,528)	(3,700,547)	(812,261)	(1,049,299)
Forfeitures				
Ending balance	4,763,755	7,001,428	1,298,533	1,780,064

The fair value of the shares held by the trust as of the end of December 31, 2014 and 2013 was Ps. 788 and Ps. 1,166, respectively, based on quoted market prices of those dates.

Note 18. Bank Loans and Notes Payables

		A	t December 31	(1)		2020 and	Carrying Value at December 31,	Fair Value at December 31,	Carrying Value at December 31,
(in millions of Mexican pesos)	2015	2016	2017	2018	2019	Thereafter	2014	2014	2013 ⁽¹⁾
Short-term debt:							,		
Fixed rate debt:									
Argentine pesos									
Bank loans	Ps. 301	Ps. —	Ps. —	Ps. —	Ps. —	Ps. —	Ps. 301	Ps. 304	Ps. 495
Interest rate	30.9%	_	_	_	_	_	30.9%		25.4%
Variable rate debt:									
Brazilian Reais									
Bank loans	148	_	_	_	_	_	148	148	34
Interest rate	12.6%	_	_	_	_	_	12.6%		9.7%
Total short-term debt	Ps. 449	Ps. —	Ps. —	Ps. —	Ps. —	Ps. —	Ps. 449	Ps. 452	Ps. 529
Long-term debt:									
Fixed rate debt:									
U.S. dollars									
Senior notes	Ps. —	Ps. —	Ps. —	Ps. 14,668	Ps. —	Ps. 29,225	Ps. 43,893	Ps. 46,924	Ps. 34,272
Interest rate	_	_	_	2.4%	_	4.5%	3.8%		3.7%
Senior note (FEMSA USD 2023)	_	_	_	_	_	4,308	4,308	4,117	3,736
Interest rate	_	_	_	_	_	2.9%	2.9%		2.9%
Senior note (FEMSA USD 2043)	_	_	_	_	_	9,900	9,900	9,594	8,377
Interest rate	_	_	_	_	_	4.4%	4.4%		4.4%
Bank loans	30	_	_	_	_	_	30	30	123
Interest rate	3.9%	_	_	_	_	_	3.9%		3.8%
Mexican pesos									
Units of investment (UDIs)	_	_	3,599	_	_	_	3,599	3,599	3,630
Interest rate	_	_	4.2%	_	_	_	4.2%		4.2%
Domestic senior notes	_	_	_	_	_	9,988	9,988	9,677	9,987
Interest rate	_	_	_	_	_	6.2%	6.2%		6.2%
Brazilian reais									
Bank loans	116	120	123	91	54	97	601	553	337
Interest rate	4.1%	4.3%	4.5%	5.1%	5.2%	4.9%	4.6%		3.1%
Finance leases	223	192	168	88	41	50	762	642	965
Interest rate	4.7%	4.6%	4.6%	4.6%	4.6%	4.6%	4.6%		4.6%
Argentine pesos									
Bank loans	124	131	54	_	_	_	309	302	358
Interest rate	24.9%	27.5%	30.2%	_	_	_	26.8%		20.3%
Subtotal	Ps. 493	Ps. 443	Ps. 3,944	Ps. 14,847	Ps. 95	Ps. 53,568	Ps. 73,390	Ps. 75,438	Ps. 61,785

(1) All interest rates shown in this table are weighted average contractual annual rates.

			(D.			Carrying Value at	Fair Value at	Carrying Value at
			December 31, (2020 and	December 31,	December 31,	December 31,
(in millions of Mexican pesos)	2015	2016	2017	2018	2019	Thereafter	2014	2014	2013 (1)
Variable rate debt:									
U.S. dollars									
Bank loans	Ps.—	Ps. 2,108	Ps.—	Ps. 4,848	Ps. —	Ps. —	Ps. 6,956	Ps. 7,001	Ps. 5,843
Interest rate	_	0.9%	_	0.9%	_	_	0.9%		0.9%
Mexican pesos									
Domestic senior notes	_	2,473	_	_	_	_	2,473	2,502	2,517
Interest rate	_	3.4%	_	_	_	_	3.4%		3.9%
Bank loans									4,132
Interest rate									4.0%
Argentine pesos									
Bank loans	17	215	_	_	_	_	232	227	180
Interest rate	24.9%	21.3%	_	_	_	_	21.5%		25.7%
Brazilian reais									
Bank loans	64	27	17	17	17	14	156	146	167
Interest rate	12.3%	9.7%	7.6%	7.6%	7.6%	6.0%	6.7%		11.3%
Finance leases	38	25	_	_	_	_	63	63	100
Interest rate	10.0%	10.0%	_	_	_	_	10.0%	10.0%	10.0%
Colombian pesos									
Bank loans	492	277	_	_	_	_	769	766	1,495
Interest rate	5.9%	5.9%	_	_	_	_	5.9%		5.7%
Subtotal	Ps. 611	Ps. 5,125	Ps. 17	Ps. 4,865	Ps. 17	Ps. 14	Ps. 10,649	Ps. 10,705	Ps. 14,434
Total long-term debt	Ps. 1,104	Ps. 5,568	Ps. 3,961	Ps. 19,712	Ps. 112	Ps. 53,582	Ps. 84,039	Ps. 86,143	Ps. 76,219
Current portion of long term debt				ĺ		,	(1,104)		(3,298)
<u>. </u>							Ps. 82,935		Ps. 72,921

⁽¹⁾ All interest rates shown in this table are weighted average contractual annual rates.

Hedging Derivative Financial Instruments (1)	2015	2016	2017	2018	2019	2020 and Thereafter	2014	2013
			(notional a	amounts in m	illions of	Mexican pesos)		
Cross currency swaps:								
Units of investments to Mexican pesos and variable rate:								
Fixed to variable ⁽²⁾	Ps. —	Ps. —	Ps. 2,500	Ps. —	Ps. —	Ps. —	Ps. 2,500	Ps. 2,500
Interest pay rate	_	_	3.1%	_	_	_	3.1%	4.1%
Interest receive rate	_	_	4.2%	_	_	_	4.2%	4.2%
U.S. dollars to Mexican pesos:								
Fixed to variable ⁽³⁾	_	_	_	_	_	11,403	11,403	11,403
Interest pay rate	_	_	_	_	_	4.6%	4.6%	5.1%
Interest receive rate	_	_	_	_	_	4.0%	4.0%	4.0%
Variable to fixed	_	_	_	6,476	_	_	6,476	_
Interest pay rate	_	_	_	3.2%	_	_	3.2%	_
Interest receive rate	_	_	_	2.4%	_	_	2.4%	_
Fixed to fixed	_	_	_	_	_	1,267	1,267	2,575
Interest pay rate	_	_	_	_	_	5.7%	5.7%	7.2%
Interest receive rate	_	_	_	_	_	2.9%	2.9%	3.8%
U.S. dollars to Brazilian reais:								
Fixed to variable	30	_	_	6.623	_	_	6,653	6.017
Interest pay rate	13.7%	_	_	11.2%	_	_	11.3%	9.5%
Interest receive rate	3.9%	_	_	2.7%	_	_	2.7%	2.7%
Variable to variable	_	_	_	20,311	_	_	20,311	18,046
Interest pay rate	_	_	_	11.3%	_	_	11.3%	9.5%
Interest receive rate	_	_	_	1.5%	_	_	1.5%	1.5%
Interest rate swap:								
Mexican pesos								
Variable to fixed rate ⁽²⁾ :								2,538
Interest pay rate	_	_	_	_	_	_	_	8.6%
Interest receive rate	_	_	_	_	_	_	_	4.0%
Variable to fixed rate ⁽³⁾ :								2,538
Interest pay rate								
	_	_	_	_	_	_	_	8.6%

(1) All interest rates shown in this table are weighted average contractual annual rates.

(2) Interest rate swaps with a notional amount of Ps. 1,500 at December 31, 2013 that receive a variable rate of 3.2% and pay a fixed rate of 5.0%; joined with a cross currency swap of the same notional amount at December 31, 2014, which covers units of investments to Mexican pesos, that receives a fixed rate of 4.2% and pays a variable rate of 3.1%.

3) Interest rate swaps with a notional amount of Ps. 11,403 at December 31, 2013 that receive a variable rate of 4.6% and pay a fixed rate of 7.2%; joined with a cross currency swap of the same notional amount at December 31, 2014, which covers U.S. Dollars to Mexican pesos, that receives a fixed rate of 4.0% and pay a variable rate of 4.6%.

For the years ended December 31, 2014, 2013 and 2012, the interest expense is comprised as follows:

	2014	2013	2012
Interest on debts and borrowings	Ps. 3,992	Ps. 3,055	Ps. 2,029
Finance charges payable under capitalized interest	(117)	(59)	(38)
Finance charges for employee benefits	341	268	230
Derivative instruments	2,413	825	142
Finance operating charges	66	225	98
Finance charges payable under finance leases	6	17	45
	Ps. 6,701	Ps. 4,331	Ps. 2,506

On May 7, 2013, the Company issued long-term debt on the NYSE in the amount of \$1,000, which was made up of senior notes of \$300 with a maturity of 10 years and a fixed interest rate of 2.875%; and senior notes of \$700 with a maturity of 30 years and a fixed interest rate of 4.375%. After the issuance, the Company contracted cross-currency swaps to reduce its exposure to risk of exchange rate and interest rate fluctuations associated with this issuance, see Note 20.

In November, 2013, Coca-Cola FEMSA issued U.S.\$1,000 in aggregate principal amount of 2.375% Senior Notes due 2018, U.S.\$750 in aggregate principal amount of 3.875% Senior Notes due 2023 and U.S.\$400 in aggregate principal amount of 5.250% Senior Notes due 2043, in an SEC registered offering. These notes are guaranteed by its subsidiaries: Propimex, S. de R.L. de C.V., Comercializadora La Pureza de Bebidas, S. de R.L. de C.V., Controladora Interamericana de Bebidas, S. de R.L. de C.V., Grupo Embotellador Cimsa, S. de R.L. de C.V., Refrescos Victoria del Centro, S. de R.L. de C.V., Servicios Integrados Inmuebles del Golfo, S. de R.L. de C.V. and Yoli de Acapulco, S.A. de C.V. ("Guarantors").

On December 4, 2007, the Company obtained the approval from the National Banking and Securities Commission (Comisión Nacional Bancaria y de Valores or "CNBV") for the issuance of long-term domestic senior notes ("Certificados Bursátiles") in the amount of Ps. 10,000 (nominal amount) or its equivalent in investment units. As of December 31, 2014 the Company has issued the following domestic senior notes: i) on December 7, 2007, the Company issued domestic senior notes composed of Ps. 3,500 (nominal amount) with a maturity date on November 29, 2013 and a floating interest rate, which was paid at maturity; ii) on December 7, 2007, the Company issued domestic senior notes in the amount of 637,587,000 investment units (Ps. 2,500 nominal amount), with a maturity date on November 24, 2017 and a fixed interest rate.

Coca-Cola FEMSA has the following bonds: a) registered with the Mexican stock exchange: i) Ps. 2,500 (nominal amount) with a maturity date in 2016 and a variable interest rate, ii) Ps. 2,500 (nominal amount) with a maturity date in 2021 and fixed interest rate of 8.3% and iii) Ps. 7,500 (nominal amount) with a maturity date in 2023 and fixed interest rate of 5.5%; b) registered with the SEC: i) Senior notes of \$500 with interest at a fixed rate of 4.6% and maturity date on February 15, 2020, ii) Senior notes of \$1,000 with interest at a fixed rate of 2.4% and maturity date on November 26, 2018, iii) Senior notes of \$750 with interest at a fixed rate of 3.9% and maturity date on November 26, 2023 and iv) Senior notes of \$400 with interest at a fixed rate of 5.3% and maturity date on November 26, 2043 which are guaranteed by the Guarantors.

During 2013, Coca-Cola FEMSA contracted and prepaid in part the following Bank loans denominated in dollars: i) \$500 (nominal amount) with a maturity date in 2016 and variable interest rate and prepaid \$380 (nominal amount) in November 2013, the outstanding amount of this loan is \$120 (nominal amount) and ii) \$1,500 (nominal amount) with a maturity date in 2018 and variable interest rate and prepaid \$1,170 (nominal amount) in November 2013, the outstanding amount of this loan is \$330 (nominal amount). In December 2013, Coca-Cola FEMSA prepaid in full outstanding Bank loans denominated in dollars for a total amount of \$600 (nominal amount).

The Company has financing from different institutions under agreements that stipulate different restrictions and covenants, which mainly consist of maximum levels of leverage and capitalization as well as minimum consolidated net worth and debt and interest coverage ratios. As of the date of these consolidated financial statements, the Company was in compliance with all restrictions and covenants contained in its financing agreements.

In January 13, 2014, Coca-Cola FEMSA issued an additional U.S. \$350 million of Senior Notes comprised of 10 year and 30 year bonds. The interest rates and maturity dates of the new notes are the same as those of the initial 2013 notes offering. These notes are also guaranteed by the same Guarantors.

In February 2014, Coca-Cola FEMSA prepaid in full outstanding Bank loans denominated in pesos for a total amount of Ps. 4,175 (nominal amount).

Note 19. Other Income and Expenses

	2014	2013	2012
Gain on sale of shares (see Note 4)	Ps. —	Ps. —	Ps. 1,215
Gain on sale of long-lived assets	_	41	132
Gain on sale of other assets	276	170	38
Sale of waste material	44	43	43
Write off-contingencies (see Note 25.5)	475	120	76
Recoveries from previous years	89		_
Insurance rebates	18	_	_
Others	196	277	241
Other income	Ps. 1,098	Ps. 651	Ps. 1,745
Contingencies associated with prior acquisitions or disposals	_	385	213
Loss on sale of long-lived assets	7	_	
Impairment of long-lived assets	145	_	384
Disposal of long-lived assets (1)	153	122	133
Foreign Exchange	147	99	40
Securities taxes from Colombia	69	51	40
Severance payments	277	190	349
Donations (2)	172	119	200
Legal fees and other expenses from past acquisitions	31	110	
Effect of new labor law (LOTTT) (see Note 16) (3)	_	_	381
Other	276	363	233
Other expenses	Ps. 1,277	Ps. 1,439	Ps. 1,973

⁽¹⁾ Charges related to fixed assets retirement from ordinary operations and other long-lived assets.

Note 20. Financial Instruments

Fair Value of Financial Instruments

The Company measures the fair value of its financial assets and liabilities classified as level 2 applying the income approach method, which estimates the fair value based on expected cash flows discounted to net present value. The following table summarizes the Company's financial assets and liabilities measured at fair value, as of December 31, 2014 and 2013:

	December 31, 2014		December 31, 2013	
	Level 1	Level 2	Level 1	Level 2
Derivative financial instrument (current asset)		384	2	26
Derivative financial instrument (non-current asset)	_	6,299		1,472
Derivative financial instrument (current liability)	313	34	272	75
Derivative financial instrument (non-current liability)	112	39	_	1,526

⁽²⁾ In 2012 are included the gain on the sale of 45% interest held by FEMSA in the parent companies of the Mareña Renovables Wind Power Farm (see Note 10) offsetting to the donation made to Fundación FEMSA, A. C. (see Note 14).

⁽³⁾ This amount relates to the past service cost related to post-employment by Ps. 381 as a result of the effect of the change in LOTTT and it is included in the consolidated income statement under the "Other expenses" caption.

20.1 Total debt

The fair value of bank and syndicated loans is calculated based on the discounted value of contractual cash flows whereby the discount rate is estimated using rates currently offered for debt of similar amounts and maturities, which is considered to be level 2 in the fair value hierarchy. The fair value of the Company's publicly traded debt is based on quoted market prices as of December 31, 2014 and 2013, which is considered to be level 1 in the fair value hierarchy.

	2014	2013
Carrying value	Ps. 84,488	Ps. 76,748
Fair value	86,595	76,077

20.2 Interest rate swaps

The Company uses interest rate swaps to offset the interest rate risk associated with its borrowings, pursuant to which it pays amounts based on a fixed rate and receives amounts based on a floating rate. These instruments have been designated as cash flow hedges and are recognized in the consolidated statement of financial position at their estimated fair value. The fair value is estimated using formal technical models. The valuation method involves discounting to present value the expected cash flows of interest, calculated from the rate curve of the cash flow currency, and expresses the net result in the reporting currency. Changes in fair value are recorded in cumulative other comprehensive income, net of taxes until such time as the hedged amount is recorded in the consolidated income statements.

At December 31, 2014, the Company has the following outstanding interest rate swap agreements:

Maturity Date	Notional Amount	Fair Value Liability December 31, 2014		Fair Value Asset December 31, 2014	
2017	Ps. 1,250	Ps.	(35)	Ps.	_
2023	11,403		(4)		12

At December 31, 2013 the Company has the following outstanding interest rate swap agreements:

		Fair Value Liability	Fair Value Asset
	Notional	December 31,	December 31,
Maturity Date	Amount	2013	2013
2014	Ps. 575	Ps. (18)	Ps. —
2015	1,963	(122)	_

The net effect of expired contracts treated as hedges are recognized as interest expense within the consolidated income statements.

20.3 Forward agreements to purchase foreign currency

The Company has entered into forward agreements to reduce its exposure to the risk of exchange rate fluctuations between the Mexican peso and other currencies. Foreign exchange forward contracts measured at fair value are designated hedging instruments in cash flow hedges of forecast inflows in Euros and forecast purchases of raw materials in U.S. dollars. These forecast transactions are highly probable.

These instruments have been designated as cash flow hedges and are recognized in the consolidated statement of financial position at their estimated fair value which is determined based on prevailing market exchange rates to terminate the contracts at the end of the period. The price agreed in the instrument is compared to the current price of the market forward currency and is discounted to present value of the rate curve of the relevant currency. Changes in the fair value of these forwards are recorded as part of cumulative other comprehensive income, net of taxes. Net gain/loss on expired contracts is recognized as part of cost of goods sold when the raw material is included in sale transaction, and as a part of foreign exchange when the inflow in Euros are received.

At December 31, 2014, the Company had the following outstanding forward agreements to purchase foreign currency:

		Fair Value Liability	Fair Value Asset
	Notional	December 31,	December 31,
Maturity Date	Amount	2014	2014
2015	Ps. 4,411	Ps. —	Ps. 298
2016	1,192	(26)	_

At December 31, 2013, the Company had the following outstanding forward agreements to purchase foreign currency:

		rail value Liability	raii vaiue Asset
	Notional	December 31,	December 31,
Maturity Date	Amount	2013	2013
2014	Ps. 3,002	Ps. (17)	Ps. —
2015	614		1

20.4 Options to purchase foreign currency

The Company has entered into a collar strategy to reduce its exposure to the risk of exchange rate fluctuations. A collar is a strategy that limits the exposure to the risk of exchange rate fluctuations in a similar way as a forward agreement.

These instruments have been designated as cash flow hedges and are recognized in the consolidated statement of financial position at their estimated fair value which is determined based on prevailing market exchange rates to terminate the contracts at the end of the period. Changes in the fair value of these options, corresponding to the intrinsic value are initially recorded as part of cumulative other comprehensive income, net of taxes. Changes in the fair value, corresponding to the extrinsic value are recorded in the consolidated income statements under the caption "market value gain (loss) on financial instruments," as part of the consolidated net income. Net gain (loss) on expired contracts is recognized as part of cost of goods sold when the related raw material is affecting the cost of good sold.

At December 31, 2014, the Company had the following outstanding collars agreements to purchase foreign currency:

		Fair Value Liability	Fair Value Asset
	Notional	December 31,	December 31,
Maturity Date_	Amount	2014	2014
2015	Ps. 402	Ps. —	Ps. 56

At December 31, 2013, the Company had no outstanding collars to purchase foreign currency (composed of a call and a put option with different strike levels with the same notional amount and maturity).

20.5 Cross-currency swaps

The Company has contracted for a number of cross-currency swaps to reduce its exposure to risks of exchange rate and interest rate fluctuations associated with its borrowings denominated in U.S. dollars and other foreign currencies. Cross- Currency swaps contracts are designated as hedging instruments through which the Company changes the debt profile to its functional currency to reduce exchange exposure.

These instruments are recognized in the consolidated statement of financial position at their estimated fair value which is estimated using formal technical models. The valuation method involves discounting to present value the expected cash flows of interest, calculated from the rate curve of the cash foreign currency, and expresses the net result in the reporting currency. These contracts are designated as financial instuments at fair valuethrough profit or loss. The fair values changes related to those cross currency swaps are recorded under the caption "market value gain (loss) on financial instruments," net of changes related to the long-term liability, within the consolidated income statements.

The Company has cross-currency contracts designated as cash flow hedges and are recognized in the consolidated statement of financial position at their estimated fair value. Changes in fair value are recorded in cumulative other comprehensive income, net of taxes until such time as the hedge amount is recorded in the consolidated income statement.

At December 31, 2014, the Company had the following outstanding cross currency swap agreements:

Maturity Date	Notional Amount	Fair Value Liability 2014	Fair Value Asset December 31, 2014	
2015	Ps. 30	Ps. —	Ps. 6	
2017	2,711	_	1,209	
2018	33,410	_	3,002	
2019	369	_	15	
2023	12,670	_	2,060	

At December 31, 2013, the Company had the following outstanding cross currency swap agreements:

Maturity Date	Notional Amount	Fair Value Liability December 31, 2013	Fair Value Asset December 31, 2013
2014	Ps. 1,358	Ps. —	Ps. 18
2015	83	_	11
2017	2,711	_	1,180
2018	23,930	(825) —
2023	12,670	(350) —

20.6 Commodity price contracts

The Company has entered into various commodity price contracts to reduce its exposure to the risk of fluctuation in the costs of certain raw material. The fair value is estimated based on the market valuations to terminate the contracts at the end of the period. These instruments are designated as Cash Flow Hedges and the changes in the fair value are recorded as part of "cumulative other comprehensive income."

The fair value of expired commodity price contract was recorded in cost of goods sold where the hedged item was recorded.

At December 31, 2014, Coca-Cola FEMSA had the following sugar price contracts:

		Fair V	alue Liability
	Notional	Dec	ember 31,
Maturity Date_	Amount		2014
2015	Ps. 1,341	Ps.	(285)
2016	952		(101)
2017	37		(2)

At December 31, 2014, Coca-Cola FEMSA had the following aluminum price contracts:

		Fair Valu	ıe Liability
	Notional	Decen	nber 31,
Maturity Date	_Amount	20	014
2015	Ps. 361	Ps.	(12)
2016	177		(9)

At December 31, 2013, Coca-Cola FEMSA had the following outstanding sugar price contracts:

Maturity Date	Notional Amount	Decen	ne Liability nber 31, 013	Decem	lue Asset aber 31, 013
2014	Ps. 1,183	Ps.	(246)	Ps.	
2015	730		(48)		_
2016	103		_		2

At December 31, 2013, Coca-Cola FEMSA had the following aluminum price contracts:

		Fair Value I	Liability
	Notional	Decembe	
Maturity Date	Amount	2013	3
2014	Ps. 205	Ps.	(10)

20.7 Financial Instruments for CCFPI acquisition:

The Coca-Cola FEMSA's call option related to the remaining 49% ownership interest in CCFPI is calculated using a Level 3 concept. The call option had an estimated fair value of approximately Ps. 859 million at inception of the option, and approximately Ps. 799 million and Ps. 755 million as of December 31, 2013 and 2014, respectively. Significant observable inputs into that Level 3 estimate include the call option's expected term (7 years at inception), risk free rate as expected return (LIBOR), implied volatility at inception (19.77%) and the underlying enterprise value of the CCFPI. The enterprise value of CCFPI for the purpose of this estimate was based on CCFPI's long-term business plan. The Coca-Cola FEMSA acquired its 51% ownership interest in CCFPI in January 2013 and continues to integrate CCFPI into its global operations using the equity method of accounting, and currently believes that the underlying exercise price of the call option is "out of the money."

The Level 3 fair value of the Company's put option related to its 51% ownership interest approximates zero as its exercise price as defined in the contract adjusts proportionately to the underlying fair value of CCFPI.

20.8 Net effects of expired contracts that met hedging criteria

	Impact in Consolidated			
Type of Derivatives	Income Statement	2014	2013	2012
Interest rate swaps	Interest expense	Ps. (337)	Ps. (214)	Ps. (147)
Forward agreements to purchase foreign currency	Foreign exchange	(38)	1,710	126
Commodity price contracts	Cost of goods sold	(291)	(362)	6
Options to purchase foreign currency	Cost of goods sold		_	13
Forward agreements to purchase foreign currency	Cost of goods sold	(22)	_	

20.9 Net effect of changes in fair value of derivative financial instruments that did not meet the hedging criteria for accounting purposes

Type of Derivatives	Impact in Consolidated Income Statement	2014	2013	2012
Interest rate swaps	Market value	Ps. 10	Ps. (7)	Ps. (4)
Cross currency swaps	gain (loss) on	59	33	(2)
Others	financial instruments	3	(19)	(29)

20.10 Net effect of expired contracts that did not meet the hedging criteria for accounting purposes

Type of Derivatives_	Impact in Consolidated Income Statement	2014	2013	2012
Cross-currency swaps	Market value	Ps. —	Ps. —	Ps. 42

20.11 Market risk

Market risk is the risk that the fair value of future cash flow of a financial instrument will fluctuate because of changes in market prices. Market prices include currency risk and commodity price risk.

The Company's activities expose it primarily to the financial risks of changes in foreign currency exchange rates and commodity prices. The Company enters into a variety of derivative financial instruments to manage its exposure to foreign currency risk, and commodity prices risk including:

- · Forward Agreements to Purchase Foreign Currency in order to reduce its exposure to the risk of exchange rate fluctuations.
- Cross-Currency Swaps in order to reduce its exposure to the risk of exchange rate fluctuations.
- · Commodity price contracts in order to reduce its exposure to the risk of fluctuation in the costs of certain raw materials.

The Company tracks the fair value (mark to market) of its derivative financial instruments and its possible changes using scenario analyses.

The following disclosures provide a sensitivity analysis of the market risks management considered to be reasonably possible at the end of the reporting period, which the Company is exposed to as it relates to foreign exchange rates and commodity prices, which it considers in its existing hedging strategy:

Foreign Currency Risk	Change in Exchange Rate	Effect on Equity	Effect on Profit or Loss
FEMSA (3)	+9% MXN/EUR	Ps. (278)	Ps. —
	-9% MXN/EUR	278	_
Coca-Cola FEMSA	+7% MXN/USD	Ps. 119	Ps. —
	+14% BRL/USD	96	_
	+9% COP/USD	42	
	+11% ARS/USD	22	_
	-7% MXN/USD	(119)	_
	-14% BRL/USD	(96)	_
	-9% COP/USD	(42)	_
	-11% ARS/USD	(22)	_
2013			
FEMSA (3)	+7% MXN/EUR	Ps. (157)	Ps. —
	-7%MXN/EUR	157	_
Coca-Cola FEMSA	+11% MXN/USD	67	_
	+13% BRL/USD	86	
	+6% COP/USD	19	_
	-11% MXN/USD	(67)	_
	-13% BRL/USD	(86)	_
	-6% COP/USD	(19)	
2012			
FEMSA (3)	+9% MXN/EUR/+11% MXN/USD	Ps. (250)	_
	-9% MXN/EUR/-11% MXN/USD	104	_
Coca-Cola FEMSA	-11% MXN/USD	(204)	

Cross Currency Swaps ⁽¹⁾⁽²⁾ 2014	Change in Exchange Rate	Effect on Profit or Loss
FEMSA (3)	-7% MXN/USD	(22)
I LINOIX ·	+7% MXN/USD	22
Coca-Cola FEMSA	-7% MXN/USD	(481)
	-14% USD/BRL	(3,935)
	+7% MXN/USD	415
	+14% USD/BRL	2,990
2013		
FEMSA (3)	-11% MXN/USD	(1,581)
Coca-Cola FEMSA	-11% MXN/USD	(392)
	-13% USD/BRL	(3,719)
2012		
FEMSA (3)	-	_
Coca-Cola FEMSA	-11% MXN/USD	(234)

- (1) The sensitivity analysis effects include all subsidiaries of the Company.
- (2) Includes the sensitivity analysis effects of all derivative financial instruments related to foreign exchange risk.
- (3) Does not include Coca-Cola FEMSA.

Net Cash in Foreign Currency ⁽¹⁾	Change in Exchange Rate		fect on t or Loss
2014			
FEMSA (3)	+9% EUR/+7%USD	Ps.	233
	-9% EUR/-7%USD		(233)
Coca-Cola FEMSA	+7%USD		(747)
	-7%USD		747
2013			
FEMSA (3)	+7% EUR/+11% USD	Ps.	335
	-7% EUR/-11% USD		(335)
Coca-Cola FEMSA	+11% USD		(1,090)
	-11% USD		1,090
2012			
FEMSA (3)	+9% EUR/+11% USD	Ps.	809
	-9% EUR/-11% USD		(809)
Coca-Cola FEMSA	+15% USD		(362)

Commodity Price Contracts (1)	U.S.\$ Rate	Effect on Equity
2014		
Coca-Cola FEMSA Su	gar - 27%	Ps. (528)
Alumin	um - 17%	(87)
2013		
Coca-Cola FEMSA St	ugar - 18%	Ps. (298)
Alumi	num - 19%	(36)
2012		
Coca-Cola FEMSA Si	ugar - 30%	Ps. (732)
Alumin	num - 20%	(66)

- (4) The sensitivity analysis effects include all subsidiaries of the Company.
- (5) Includes the sensitivity analysis effects of all derivative financial instruments related to foreign exchange risk.
- (6) Does not include Coca-Cola FEMSA.

20.12 Interest rate risk

Interest rate risk is the risk that the fair value or future cash flow of a financial instrument will fluctuate because of changes in market interest rates.

The Company is exposed to interest rate risk because it and its subsidiaries borrow funds at both fixed and variable interest rates. The risk is managed by the Company by maintaining an appropriate mix between fixed and variable rate borrowings, and by the use of the different derivative financial instruments. Hedging activities are evaluated regularly to align with interest rate views and defined risk appetite, ensuring the most cost-effective hedging strategies are applied.

The following disclosures provide a sensitivity analysis of the interest rate risks management considered to be reasonably possible at the end of the reporting period, which the Company is exposed to as it relates to its fixed and floating rate borrowings, which it considers in its existing hedging strategy:

Interest Rate Swap (1) 2014	Change in Bps.	Effect on Equity
	(400 P	(E00)
FEMSA (2)	(100 Bps.)	(528)
Coca-Cola FEMSA	_	
2013		
FEMSA (2)	_	_
Coca-Cola FEMSA	(100 Bps.)	(32)
2012		
FEMSA (2)	_	_
Coca-Cola FEMSA	(100 Bps.)	(57)

- (1) The sensitivity analysis effects include all subsidiaries of the Company.
- (2) Does not include Coca-Cola FEMSA.

Interest Effect of Unhedged Portion Bank Loans	2014	2013	2012
Change in interest rate	+100 Bps.	+100 Bps.	+100 Bps.
Effect on profit loss	Ps. (244)	Ps. (332)	Ps. (198)

20.13 Liquidity risk

Each of the Company's sub-holding companies generally finances its operational and capital requirements on an independent basis. As of December 31, 2014 and 2013, 80.66% and 79.48%, respectively of the Company's outstanding consolidated total indebtedness was at the level of its sub-holding companies. This structure is attributable, in part, to the inclusion of third parties in the capital structure of Coca-Cola FEMSA. Currently, the Company's management expects to continue to finance its operations and capital requirements primarily at the level of its sub-holding companies. Nonetheless, they may decide to incur indebtedness at its holding company in the future to finance the operations and capital requirements of the Company's subsidiaries or significant acquisitions, investments or capital expenditures. As a holding company, the Company depends on dividends and other distributions from its subsidiaries to service the Company's indebtedness.

The Company's principal source of liquidity has generally been cash generated from its operations. The Company has traditionally been able to rely on cash generated from operations because a significant majority of the sales of Coca-Cola FEMSA and FEMSA Comercio are on a cash or short-term credit basis, and FEMSA Comercio's OXXO stores are able to finance a significant portion of their initial and ongoing inventories with supplier credit. The Company's principal use of cash has generally been for capital expenditure programs, acquisitions, debt repayment and dividend payments.

Ultimate responsibility for liquidity risk management rests with the Company's board of directors, which has established an appropriate liquidity risk management framework for the management of the Company's short-, medium- and long-term funding and liquidity requirements. The Company manages liquidity risk by maintaining adequate reserves and credit facilities, by continuously monitoring forecast and actual cash flows, and with a low concentration of maturities per year.

The Company has access to credit from national and international bank institutions in order to meet treasury needs; besides, the Company has the highest rating for Mexican companies (AAA) given by independent rating agencies, allowing the Company to evaluate capital markets in case it needs resources.

As part of the Company's financing policy, management expects to continue financing its liquidity needs with cash from operations. Nonetheless, as a result of regulations in certain countries in which the Company operates, it may not be beneficial or, as in the case of exchange controls in Venezuela, practicable to remit cash generated in local operations to fund cash requirements in other countries. Exchange controls like those in Venezuela may also increase the real price of remitting cash from operations to fund debt requirements in other countries. In the event that cash from operations in these countries is not sufficient to fund future working capital requirements and capital expenditures, management may decide, or be required, to fund cash requirements in these countries through local borrowings rather than remitting funds another country. In addition, the Company's liquidity in Venezuela could be affected by changes in the rules applicable to exchange rates as well as other regulations, such as exchange controls. In the future the Company management may finance its working capital and capital expenditure needs with short-term or other borrowings.

The Company's management continuously evaluates opportunities to pursue acquisitions or engage in joint ventures or other transactions. We would expect to finance any significant future transactions with a combination of cash from operations, long-term indebtedness and capital stock.

The Company's sub-holding companies generally incur short-term indebtedness in the event that they are temporarily unable to finance operations or meet any capital requirements with cash from operations. A significant decline in the business of any of the Company's sub-holding companies may affect the sub-holding company's ability to fund its capital requirements. A significant and prolonged deterioration in the economies in which we operate or in the Company's businesses may affect the Company's ability to obtain short-term and long-term credit or to refinance existing indebtedness on terms satisfactory to the Company's management.

The Company presents the maturity dates associated with its long-term financial liabilities as of December 31, 2014, see Note 18. The Company generally makes payments associated with its long-term financial liabilities with cash generated from its operations.

The following table reflects all contractually fixed pay-offs for settlement, repayments and interest resulting from recognized financial liabilities. It includes expected net cash outflows from derivative financial liabilities that are in place as of December 31, 2014. Such expected net cash outflows are determined based on each particular settlement date of an instrument. The amounts disclosed are undiscounted net cash outflows for the respective upcoming fiscal years, based on the earliest date on which the Company could be required to pay. Cash outflows for financial liabilities (including interest) without fixed amount or timing are based on economic conditions (like interest rates and foreign exchange rates) existing at December 31, 2014.

Non-derivative financial liabilities:	2015	2016	2017	2018	2019	2020 and thereafter
Notes and bonds	Ps. 3,381	Ps. 5,845	Ps. 6,653	Ps. 21,342	Ps. 2,835	Ps. 81,029
Loans from banks	1,603	3,023	271	5,015	78	122
Obligations under finance leases	289	237	180	94	45	54
Derivative financial liabilities	2,316	2,393	1,218	(1,906)		(2,060)

The Company generally makes payments associated with its non-current financial liabilities with cash generated from its operations.

20.14 Credit risk

Credit risk refers to the risk that a counterparty will default on its contractual obligations resulting in financial loss to the Company. The Company has adopted a policy of only dealing with creditworthy counterparties, where appropriate, as a means of mitigating the risk of financial loss from defaults. The Company only transacts with entities that are rated the equivalent of investment grade and above. This information is supplied by independent rating agencies where available and, if not available, the Company uses other publicly available financial information and its own trading records to rate its major customers. The Company's exposure and the credit ratings of its counterparties are continuously monitored and the aggregate value of transactions concluded is spread amongst approved counterparties. Credit exposure is controlled by counterparty limits that are reviewed and approved by the risk management committee.

The Company has a high receivable turnover; hence management believes credit risk is minimal due to the nature of its businesses, which have a large portion of their sales settled in cash. The Company's maximum exposure to credit risk for the components of the statement of financial position at 31 December 2014 and 2013 is the carrying amounts (see Note 7).

The credit risk on liquid funds and derivative financial instruments is limited because the counterparties are banks with high credit-ratings assigned by international credit-rating agencies.

The Company manages the credit risk related to its derivative portfolio by only entering into transactions with reputable and credit-worthy counterparties as well as by maintaining in some cases a Credit Support Annex (CSA) that establishes margin requirements, which could change upon changes to the credit ratings given to the Company by independent rating agencies. As of December 31, 2014, the Company concluded that the maximum exposure to credit risk related with derivative financial instruments is not significant given the high credit rating of its counterparties.

Note 21. Non-Controlling Interest in Consolidated Subsidiaries

An analysis of FEMSA's non-controlling interest in its consolidated subsidiaries for the years ended December 31, 2014 and 2013 is as follows:

	December 31, 2014	December 31, 2013
Coca-Cola FEMSA	Ps. 59,202	Ps. 62,719
Other	447	439
	Ps. 59,649	Ps. 63,158

The changes in the FEMSA's non-controlling interest were as follows:

	2014	2013	2012
Balance at beginning of the year	Ps. 63,158	Ps. 54,902	Ps. 47,949
Net income of non controlling interest (1)	5,929	6,233	7,344
Other comprehensive income:			
Exchange diferences on translation of foreign operation	(6,264)	(664)	(1,342)
Remeasurements of the net defined benefits liability	(110)	(80)	(60)
Valuation of the effective portion of derivative financial instruments	109	(166)	(113)
Increase in capital stock	_	515	
Acquisitions effects (see Note 4)	_	5,550	4,172
Disposal effects	_	_	(50)
Dividends	(3,152)	(3,125)	(2,986)
Share based payment	(21)	(7)	(12)
Balance at end of the year	Ps. 59,649	Ps. 63,158	Ps. 54,902

¹⁾ For the years ended at 2014, 2013 and 2012, Coca-Cola FEMSA's net income allocated to non-controlling interest was Ps. 424, 239 and 565, respectively.

Non controlling cumulative other comprehensive income is comprised as follows:

	December 31,	December 31,
	2014	2013
Exchange diferences on translation foreign operation	Ps. (6,326)	Ps. (62)
Remeasurements of the net defined benefits liability	(316)	(206)
Valuation of the effective portion of derivative financial instruments	(129)	(238)
Cumulative other comprehensive income	Ps. (6,771)	Ps. (506)

Coca-Cola FEMSA shareholders, especially the Coca-Cola Company which hold Series D shares, have some protective rights about investing in or disposing of significant businesses. However, these rights do not limit the continued normal operations of Coca-Cola FEMSA.

Summarized financial information in respect of Coca-Cola FEMSA is set out below.

	December 31, 2014	December 31, 2013
Total current assets	Ps. 38,128	Ps. 43,231
Total non-current assets	174,238	173,434
Total current liabilities	28,403	32,398
Total non-current liabilities	73,845	67,114
Total revenue	Ps. 147,298	Ps. 156,011
Total consolidated net income	10,966	11,782
Total consolidated comprehensive income	Ps. (1,005)	Ps. 9,791
Net cash flow from operating activities	24,406	22,097
Net cash flow from used in investing activities	(11,137)	49,481
Net cash flow from financing activities	(11,350)	23,506

Note 22. Equity

22.1 Equity accounts

The capital stock of FEMSA is comprised of 2,161,177,770 BD units and 1,417,048,500 B units.

As of December 31, 2014 and 2013, the capital stock of FEMSA was comprised 17,891,131,350 common shares, without par value and with no foreign ownership restrictions. Fixed capital stock amounts to Ps. 300 (nominal value) and the variable capital may not exceed 10 times the minimum fixed capital stock amount.

The characteristics of the common shares are as follows:

- Series "B" shares, with unlimited voting rights, which at all times must represent a minimum of 51% of total capital stock;
- · Series "L" shares, with limited voting rights, which may represent up to 25% of total capital stock; and
- Series "D" shares, with limited voting rights, which individually or jointly with series "L" shares may represent up to 49% of total capital stock.

The Series "D" shares are comprised as follows:

- Subseries "D-L" shares may represent up to 25% of the series "D" shares;
- Subseries "D-B" shares may comprise the remainder of outstanding series "D" shares; and
- The non-cumulative premium dividend to be paid to series "D" shareholders will be 125% of any dividend paid to series "B" shareholders.

The Series "B" and "D" shares are linked together in related units as follows:

- "B units" each of which represents five series "B" shares and which are traded on the BMV; and
- "BD units" each of which represents one series "B" share, two subseries "D-B" shares and two subseries "D-L" shares, and which are traded both on the BMV and the NYSE.

As of December 31, 2014 and 2013, FEMSA's capital stock is comprised as follows:

	"B" Units	"BD" Units	Total
Units	1,417,048,500	2,161,177,770	3,578,226,270
Shares:			
Series "B"	7,085,242,500	2,161,177,770	9,246,420,270
Series "D"	_	8,644,711,080	8,644,711,080
Subseries "D-B"	_	4,322,355,540	4,322,355,540
Subseries "D-L"	_	4,322,355,540	4,322,355,540
Total shares	7,085,242,500	10,805,888,850	17,891,131,350

The net income of the Company is subject to the legal requirement that 5% thereof be transferred to a legal reserve until such reserve equals 20% of capital stock at nominal value. This reserve may not be distributed to shareholders during the existence of the Company, except as a stock dividend. As of December 31, 2014 and 2013, this reserve amounted to Ps. 596.

Retained earnings and other reserves distributed as dividends, as well as the effects derived from capital reductions, are subject to income tax at the rate in effect at the date of distribution, except when capital reductions come from restated shareholder contributions and when the distributions of dividends come from net taxable income, denominated "Cuenta de Utilidad Fiscal Neta" ("CUFIN").

Dividends paid in excess of CUFIN are subject to income tax at a grossed-up rate based on the current statutory rate. Since 2003, this tax may be credited against the income tax of the year in which the dividends are paid, and in the following two years against the income tax and estimated tax payments. Due to the Mexican Tax Reform, a new Income Tax Law (LISR) went into effect on January 1, 2014. Such law no longer includes the tax consolidation regime which allowed calculating the CUFIN on a consolidated basis; therefore, beginning in 2014, distributed dividends must be taken from the individual CUFIN balance of FEMSA, which can be increased with the subsidiary companies' individual CUFINES through the transfers of dividends. The sum of the individual CUFIN balances of FEMSA and its subsidiaries as of December 31, 2014 amounted to Ps. 83,314.

In addition, the new LISR sets forth that entities that distribute dividends to its stockholders who are individuals and foreign residents must withhold 10% thereof for ISR purposes, which will be paid in Mexico. The foregoing will not be applicable when distributed dividends arise from the accumulated CUFIN balance as of December 31, 2013.

At an ordinary shareholders' meeting of FEMSA held on March 15, 2013, the shareholders approved a dividend of Ps. 6,684 that was paid 50% on May 7, 2013 and other 50% on November 7, 2013; and a reserve for share repurchase of a maximum of Ps. 3,000. As of December 31, 2014, the Company has not repurchased shares. Treasury shares resulted from share-based payment bonus plan are disclosed in Note 17.

At an ordinary shareholders' meeting of FEMSA held on December 6, 2013, the shareholders approved a dividend of Ps. 6,684 that was paid on December 18, 2013.

At an ordinary shareholders' meeting of Coca-Cola FEMSA held on March 5, 2013, the shareholders approved a dividend of Ps. 5,950 that was paid 50% on May 2, 2013 and other 50% on November 5, 2013. The corresponding payment to the non-controlling interest was Ps. 3,073.

At an ordinary shareholders' meeting of Coca-Cola FEMSA held on March 6, 2014, the shareholders approved a dividend of Ps. 6,012 that was paid 50% on May 4, 2014 and other 50% on November 5, 2014. The corresponding payment to the non-controlling interest was Ps. 3,134.

For the years ended December 31, 2014, 2013 and 2012 the dividends declared and paid by the Company and Coca-Cola FEMSA were as follows:

	2014	2013	2012
FEMSA	Ps. —	Ps. 13,368	Ps. 6,200
Coca-Cola FEMSA (100% of dividend)	6,012	5,950	5,625

For the years ended December 31, 2014 and 2013 the dividends declared and paid per share by the Company are as follows:

Series of Shares	2014	2013
"B"	Ps. —	Ps. 0.66667
"D"	_	0.83333

22.2 Capital management

The Company manages its capital to ensure that its subsidiaries will be able to continue as going concerns while maximizing the return to shareholders through the optimization of its debt and equity balance in order to obtain the lowest cost of capital available. The Company manages its capital structure and makes adjustments to it in light of changes in economic conditions. To maintain or adjust the capital structure, the Company may adjust the dividend payment to shareholders, return capital to shareholders or issue new shares. No changes were made in the objectives, policies or processes for managing capital during the years ended December 31, 2014 and 2013.

The Company is not subject to any externally imposed capital requirements, other than the legal reserve (see Note 22.1) and debt covenants (see Note 18).

The Company's finance committee reviews the capital structure of the Company on a quarterly basis. As part of this review, the committee considers the cost of capital and the risks associated with each class of capital. In conjunction with this objective, the Company seeks to maintain the highest credit rating both nationally and internationally and is currently rated AAA in Mexico and BBB+ in the United States, which requires it to have a debt to earnings before interest, taxes, depreciation and amortization ("EBITDA") ratio lower than 2. As a result, prior to entering into new business ventures, acquisitions or divestures, management evaluates the optimal ratio of debt to EBITDA in order to maintain its credit rating.

Note 23. Earnings per Share

Basic earnings per share amounts are calculated by dividing consolidated net income for the year attributable to controlling interest by the weighted average number of shares outstanding during the period adjusted for the weighted average of own shares purchased in the period.

Diluted earnings per share amounts are calculated by dividing consolidated net income for the year attributable to controlling interest by the weighted average number of shares outstanding during the period plus the weighted average number of shares for the effects of dilutive potential shares (originated by the Company's share based payment program).

	20	14	2013		2013	
	Per Series "B" Shares	Per Series "D" Shares	Per Series "B" Shares	Per Series "D" Shares	Per Series "B" Shares	Per Series "D" Shares
Net Controlling Interest Income	7,701.08	8,999.92	7,341.74	8,579.98	9,548.21	11,158.58
Shares expressed in millions:						
Weighted average number of shares for basic earnings per share	9,240.54	8,621.18	9,238.69	8,613.80	9,237.49	8,609.00
Effect of dilution associated with nonvested shares for share based payment						
plans	5.88	23.53	7.73	30.91	8.93	35.71
Weighted average number of shares adjusted for the effect of dilution	9,246.42	8,644.71	9,246.42	8,644.71	9,246.42	8,644.71

Note 24. Income Taxes

In December of 2013, the Mexican government enacted a package of tax reforms (the "2014 Tax Reform") which includes several significant changes to tax laws, discussed in further detail below, entering into effect on January 1, 2014. The following changes are expected to most significantly impact the Company's financial position and results of operations:

- The introduction of a new withholding tax at the rate of 10% for dividends and/or distributions of earnings generated in 2014 and beyond;
- A fee of one Mexican peso per liter on the sale and import of flavored beverages with added sugar, and an excise tax of 8% on food with caloric content equal to, or greater than 275 kilocalories per 100 grams of product;
- The prior 11% value added tax (VAT) rate that applied to transaction in the border region was raised to 16%, matching the general VAT rate applicable in the rest of Mexico;
- The elimination of the tax on cash deposits (IDE) and the business flat tax (IETU);
- Deductions on exempt payroll items for workers are limited to 53%;
- The income tax rate in 2013 was 30%. Scheduled decreases to the income tax rate that would have reduced the rate to 29% in 2014 and 28% in 2015 and thereafter, were canceled in connection with the 2014 Tax Reform;
- The repeal of the existing tax consolidation regime, which was effective as of January 1, 2014, modified the payment term of a tax on assets payable of Ps. 180, which will be paid over the following 5 years instead of an indefinite term. Additionally, deferred tax assets and liabilities associated with the Company's subsidiaries in Mexico are no longer offset as of December 31, 2014 and 2013, as the future income tax balances are expected to reverse in periods where the Company is no longer consolidating these entities for tax purposes and the right of offset does not exist; and
- The introduction of an new optional tax integration regime (a modified form of tax consolidation), which replaces the previous tax consolidation regime. The new optional tax integration regime requires an equity ownership of at least 80% for qualifying subsidiaries and would allow the Company to defer the annual tax payment of its profitable participating subsidiaries for a period equivalent to 3 years to the extent their individual tax expense exceeds the integrated tax expense of the Company.

The impacts of the 2014 Tax Reform on the Company's financial position and results of operations as of and for the year ended December 31, 2013, resulted from the repeal of the tax consolidation regime as described above regarding the payable of Ps. 180 and the effects of the changes in tax rates on deferred tax assets and liabilities as disclosed below, which was recognized in earnings in 2013.

On November 18, 2014, the Venezuelan government published two decrees which are effective as of the date of publication. This reform establishes that segregated loss carryforward (i.e. foreign operating or domestic operating) may be used only against future income of the same type. Additionally the three year carryforward for net operating losses is maintained, but the amount of losses available for carryforwards may not exceed twenty five percent of the tax period's taxable income.

24.1 Income Tax

The major components of income tax expense for the years ended December 31, 2014, 2013 and 2012 are:

	2014	2013	2012
Current tax expense	Ps. 7,810	Ps. 7,855	Ps. 7,412
Deferred tax expense:			
Origination and reversal of temporary differences	1,303	257	103
(Recognition) utilization of tax losses	(2,874)	(212)	434
Total deferred tax (income) expense	(1,571)	45	537
Change in the statutory rate (1)	14	(144)	
	Ps. 6,253	Ps. 7,756	Ps. 7,949

⁽¹⁾ Effect due to 2014 Tax Reform.

Recognized in Consolidated Statement of Other Comprehensive Income (OCI)

Income tax related to items charged or recognized directly in OCI during the year:	2014	2013	2012
Unrealized loss (gain) on cash flow hedges	Ps. 219	Ps. (128)	Ps. (120)
Unrealized gain on available for sale securities	_	(1)	(1)
Exchange differences on translation of foreign operations	(60)	1,384	(1,012)
Remeasurements of the net defined benefit liability	(49)	(56)	(113)
Share of the other comprehensive income of associates and joint ventures	189	(1,203)	(304)
Total income tax cost (benefit) recognized in OCI	Ps. 299	Ps. (4)	Ps. (1,550)

A reconciliation between tax expense and income before income taxes and share of the profit or loss of associates and joint ventures accounted for using the equity method multiplied by the Mexican domestic tax rate for the years ended December 31, 2014, 2013 and 2012 is as follows:

2014	2013	2012
30.0%	30.0%	30.0%
(3.1%)	(0.2%)	(0.8%)
(4.4%)	(1.2%)	(0.3%)
0.9%	1.2%	1.1%
3.7%	1.0%	0.8%
(1.1%)	0.7%	(1.3%)
0.1%	(0.6%)	_
0.2%	_	(0.6%)
26.3%	30.9%	28.9%
	(3.1%) (4.4%) 0.9% 3.7% (1.1%) 0.1% 0.2%	30.0% 30.0% (3.1%) (0.2%) (4.4%) (1.2%) 0.9% 1.2% 3.7% 1.0% (1.1%) 0.7% 0.1% (0.6%) 0.2% —

Deferred Income Tax Related to:

	Consolidated of Financial P December 31,	osition as of December 31,		d Statement of	
Allowance for doubtful accounts	2014 Ps. (242)	Ps. (148)	Ps. (106)	Ps. (24)	Ps. (33)
Inventories	132	9	77	(2)	51
Other current assets	114	147	(18)	109	(104)
Property, plant and equipment, net	(1,654)	(452)	(968)	(630)	(101)
Investments in associates and joint ventures	(176)	(271)	87	115	1,589
Other assets	226	(188)	422	(2)	238
Finite useful lived intangible assets	246	384	(133)	236	(38)
Indefinite lived intangible assets	75	299	(195)	88	32
Post-employment and other long-term employee benefits	(753)	(636)	(92)	30	(40)
Derivative financial instruments	(38)	61	(99)	62	(14)
Provisions	(1,318)	(860)	(477)	(164)	(12)
Temporary non-deductible provision	2,534	(150)	2,450	562	51
Employee profit sharing payable	(268)	(255)	(13)	(27)	(13)
Tax loss carryforwards	(3,249)	(393)	(2,874)	(212)	434
Cumulative other comprehensive income (1)	(303)	(479)	_	_	_
Exchange differences on translation of foreign operations in OCI	2,135	2,195	_	_	
Other liabilities	(96)	(62)	475	(131)	72
Deferred tax (income) expense			Ps. (1,464)	Ps. 10	Ps. 2,112
Deferred tax income net recorded in share of the profit of associates and joint ventures					
accounted for using the equity method			(93)	(109)	(1,575)
Deferred tax (income) expense, net			Ps. (1,557)	Ps. (99)	Ps. 537
Deferred income taxes, net	(2,635)	(799)			
Deferred tax asset	(6,278)	(3,792)			
Deferred tax liability	Ps. 3,643	Ps. 2,993			

⁽¹⁾ Deferred tax related to derivative financial instruments and remeasurements of the ned defined benefit liability.

Deferred tax related to Other Comprehensive Income (OCI)

Income tax related to items charged or recognized directly in OCI as of the year:	2014	2013
Unrealized loss (gain) on derivative financial instruments	Ps. 12	Ps. (209)
Remeasurements of the net defined benefit liability	(315)	(270)
Total deferred tax income related toOCI	Ps. (303)	Ps. (479)

The changes in the balance of the net deferred income tax asset are as follows:

	2014	2013	2012
Initial balance	Ps. (799)	Ps. (1,328)	Ps. (1,586)
Deferred tax provision for the year	(1,571)	45	537
Change in the statutory rate	14	(144)	
Deferred tax income net recorded in share of the profit of associates and joint ventures accounted for using the equity			
method	93	109	1,575
Acquisition of subsidiaries (see Note 4)	(516)	647	(77)
Disposal of subsidiaries	_	_	16
Effects in equity:			
Unrealized loss (gain) on cash flow hedges	109	(149)	(76)
Unrealized gainon available for sale securities	_	(1)	(1)
Exchange differences on translation of foreign operations	617	2	(974)
Remeasurements of the net defined benefit liability	(427)	102	(532)
Retained earnings of associates	(180)	(121)	(189)
Restatement effect of beginning balances associated with hyperinflationary economies	25	39	(21)
Ending balance	Ps. (2,635)	Ps. (799)	Ps. (1,328)

The Company offsets tax assets and liabilities if and only if it has a legally enforceable right to set off current tax assets and current tax liabilities and the deferred tax assets and deferred tax liabilities related to income taxes are levied by the same tax authority.

Tax Loss Carryforwards

The subsidiaries in Mexico and Brazil have tax loss carryforwards. The tax effect net of consolidation benefits and their years of expiration are as follows:

Year	Tax Loss Carryforwards
<u>Year</u> 2015	Ps. —
2016	_
2017	_
2018	3
2019	24
2020	10
2021	13
2022	41
2023 and thereafter	1,860
No expiration (Brazil)	7,842
	9,793
Tax losses used in consolidation	(1,059)
	Ps. 8,734

During 2013 Coca-Cola FEMSA completed certain acquisitions in Brazil as disclosed in Note 4. In connection with those acquisition Coca-Cola FEMSA recorded certain goodwill balances that are deductible for Brazilian income tax reporting purposes. The deduction of such goodwill amortization has resulted in the creation of NOLs in Brazil. NOLs in Brazil have no expiration, but their usage is limited to 30% of Brazilian taxable income in any given year. As of December 31, 2014 Coca-Cola FEMSA believes that it is more likely than not that it will ultimately recover such NOLs through the reversal of temporary differences and future taxable income. Accordingly no valuation allowance has been provided.

The changes in the balance of tax loss carryforwards are as follows:

	2014	2013
Balance at beginning of the year	Ps. 558	Ps. 91
Additions	8,199	593
Usage of tax losses	(45)	(122)
Translation effect of beginning balances	22	(4)
Balance at end of the year	Ps. 8,734	Ps. 558

There were no withholding taxes associated with the payment of dividends in either 2014, 2013 or 2012 by the Company to its shareholders.

The Company has determined that undistributed profits of its subsidiaries, joint ventures or associates will not be distributed in the foreseeable future. The temporary differences associated with investments in subsidiaries, associates and joint ventures, for which a deferred tax liability has not been recognized, aggregate to Ps. 43,394 (December 31, 2013: Ps. 44,920 and December 31, 2012: Ps. 43,569).

24.2 Other taxes

The operations in Guatemala, Nicaragua, Colombia and Argentina are subject to a minimum tax, which is based primary on a percentage of assets. Any payments are recoverable in future years, under certain conditions.

Note 25. Other Liabilities, Provisions, Contingencies and Commitments

25.1 Other current financial liabilities

	December 31, 2014	December 31, 2013
Sundry creditors	Ps. 4,515	Ps. 3,998
Derivative financial instruments	347	347
Total	Ps. 4,862	Ps. 4,345

The carrying value of short-term payables approximates its fair value as of December 31, 2014 and 2013.

25.2 Provisions and other long term liabilities

	December 31, 2014	December 31, 2013
Provisions	Ps. 4,285	Ps. 4,674
Taxes payable	444	558
Others	890	885
Total	Ps. 5,619	Ps. 6,117
25.3 Other financial liabilities		
·	December 31, 2014	December 31, 2013
Derivative financial instruments	Ps. 151	Ps. 1,526
Security deposits	177	142
Total	Ps. 328	Ps. 1,668

25.4 Provisions recorded in the consolidated statement of financial position

The Company has various loss contingencies, and has recorded reserves as other liabilities for those legal proceedings for which it believes an unfavorable resolution is probable. Most of these loss contingencies are the result of the Company's business acquisitions. The following table presents the nature and amount of the loss contingencies recorded as of December 31, 2014 and 2013:

	December 31, 2014	December 31, 2013
Indirect taxes (1)	Ps. 2,271	Ps. 3,300
Labor	1,587	1,063
Legal	427	311
Total	Ps. 4,285	Ps. 4,674

⁽¹⁾ As of December 31, 2013 indirect taxes include Ps. 246 of tax loss contingencies regarding indemnification accorded with Heineken over FEMSA Cerveza prior tax contingencies.

25.5 Changes in the balance of provisions recorded

25.5.1 Indirect taxes

	December 31, 2014	December 31, 2013	December 31, 2012
Balance at beginning of the year	Ps. 3,300	Ps. 1,263	Ps. 1,405
Penalties and other charges	220	1	107
New contingencies	38	263	56
Reclassification in tax contingencies with Heineken	1,349	_	_
Contingencies added in business combination	1,190	2,143	117
Cancellation and expiration	(798)	(5)	(124)
Payments	(2,517)	(303)	(157)
Current portion	_	(163)	(52)
Brazil amnesty adoption	(599)	_	_
Restatement of the beginning balance of subsidiaries in hyperinflationary economies	88	101	(89)
Balance at end of the year	Ps. 2,271	Ps. 3,300	Ps. 1,263

During 2014, Coca-Cola FEMSA took advantage of a Brazilian tax amnesty program. The settlement of certain outstanding matters under that amnesty program generated a benefit Ps. 455 which is reflected in other income during the year ended December 31, 2014 (see Note 19).

25.5.2 Labor

	December 31, 2014	December 31, 2013	December 31, 2012
Balance at beginning of the year	Ps. 1,063	Ps. 934	Ps. 1,128
Penalties and other charges	107	139	189
New contingencies	145	187	134
Contingencies added in business combination	442	157	15
Cancellation and expiration	(53)	(226)	(359)
Payments	(57)	(69)	(91)
Restatement of the beginning balance of subsidiaries in hyperinflationary economies	(60)	(59)	(82)
Balance at end of the year	Ps. 1,587	Ps. 1,063	Ps. 934

A roll forward for legal contingencies is not disclosed because the amounts are not considered to be material.

While provision for all claims has already been made, the actual outcome of the disputes and the timing of the resolution cannot be estimated by the Company at this time.

25.6 Unsettled lawsuits

The Company has entered into several proceedings with its labor unions, tax authorities and other parties that primarily involve Coca-Cola FEMSA and its subsidiaries. These proceedings have resulted in the ordinary course of business and are common to the industry in which the Company operates. The aggregate amount being claimed against the Company resulting from such proceedings as of December 31, 2014 is Ps. 30,071. Such contingencies were classified by legal counsel as less than probable but more than remote of being settled against the Company. However, the Company believes that the ultimate resolution of such several proceedings will not have a material effect on its consolidated financial position or result of operations.

Included in this amount Coca-Cola FEMSA has tax contingencies, amounting to approximately Ps. 21,217, with loss expectations assessed by management and supported by the analysis of legal counsel which it considers possible. Among these possible contingencies, are Ps. 8,625 in various tax disputes related primarily to credits for ICMS (VAT) and Industrialized Products Tax (IPI). Possible claims also include Ps. 10,194 related to the disallowance of IPI credits on the acquisition of inputs from the Manaus Free Trade Zone. Cases related to these matters are pending final decision at the administrative level. Possible claims also include Ps. 1,817 related to compensation of federal taxes not approved by the IRS (Tax authorities).

Cases related to these matters are pending final decision in the administrative and judicial spheres. Finally, possible claims include Ps. 538 related to the requirement by the Tax Authorities of State of São Paulo for ICMS (VAT), interest and penalty due to the alleged underpayment of tax arrears for the period 1994-1996. Coca-Cola FEMSA is defending its position in these matters and final decision is pending in court. In addition, the Company has Ps. 5,162 in unsettled indirect tax contingencies regarding indemnification accorded with Heineken over FEMSA Cerveza. These matters are related to different Brazilian federal taxes which are pending final decision.

At December 31, 2014 there are not important labor and legal contingencies that we have to disclose.

In recent years in its Mexican and Brazilian territories, Coca-Cola FEMSA has been requested to present certain information regarding possible monopolistic practices. These requests are commonly generated in the ordinary course of business in the soft drink industry where this subsidiary operates. The Company does not expect any material liability to arise from these contingencies.

25.7 Collateralized contingencies

As is customary in Brazil, the Company has been required by the tax authorities there to collateralize tax contingencies currently in litigation amounting to Ps. 3,026 and Ps. 2,248 as of December 31, 2014 and 2013, respectively, by pledging fixed assets and entering into available lines of credit covering the contingencies (see Note 13).

25.8 Commitments

As of December 31, 2014, the Company has contractual commitments for finance leases for machinery and transport equipment and operating lease for the rental of production machinery and equipment, distribution and computer equipment, and land for FEMSA Comercio's operations.

The contractual maturities of the operating lease commitments by currency, expressed in Mexican pesos as of December 31, 2014, are as follows:

	Mexican	U.S.	
	Pesos	Dollars	Others
Not later than 1 year	Ps. 3,434	Ps. 196	Ps. 29
Later than 1 year and not later than 5 years	12,340	689	15
Later than 5 years	15,672	361	3
Total	Ps. 31,446	Ps. 1,246	Ps. 47

Rental expense charged to consolidated net income was Ps. 4,988, Ps. 4,345 and Ps. 4,032 for the years ended December 31, 2014, 2013 and 2012, respectively.

Future minimum lease payments under finance leases with the present value of the net minimum lease payments are as follows:

	2014	Present	2013	Present
	Minimum	Value of	Minimum	Value of
	Payments	Payments	Payments	Payments
Not later than 1 year	Ps. 299	Ps. 263	Ps. 322	Ps. 276
Later than 1 year and not later than 5 years	596	568	852	789
Total mínimum lease payments	895	831	1,174	1,065
Less amount representing finance charges	64		109	
Present value of minimum lease payments	831	831	1,065	1,065

The Company through its subsidiary Coca-Cola FEMSA has firm commitments for the purchase of property, plant and equipment of Ps. 2,077 as December 31, 2014.

25.9 Reestructuring provision

Coca-Cola FEMSA recorded a restructuring provision. This provision relates principally to reorganization in the structure of the Company. The restructuring plan was drawn up and announced to the employees of the Company in 2014 when the provision was recognized in its consolidated financial statements. The restructuring of the Company is expected to complete by 2015 and it is presented in current liabilities within accounts payable caption in the consolidated statement of financial position.

	December 31, 2014	December 31, 2013	December 31, 2012
Balance at beginning of the year	Ps. —	Ps. 90	Ps. 153
New	199	179	195
Payments	(142)	(234)	(258)
Cancellation	(25)	(35)	
Balance at end of the year	Ps. 32	Ps. —	Ps. 90

Note 26. Information by Segment

The analytical information by segment is presented considering the Company's business units (Subholding Companies as defined in Note 1), which is consistent with the internal reporting presented to the Chief Operating Decision Maker. A segment is a component of the Company that engages in business activities from which it earns revenues, and incurs the related costs and expenses, including revenues, costs and expenses that relate to transactions with any of Company's other components. All segments' operating results are reviewed regularly by the Chief Operating Decision Maker, which makes decisions about the resources that would be allocated to the segment and to assess its performance, and for which financial information is available.

Inter-segment transfers or transactions are entered into and presented under accounting policies of each segment, which are the same to those applied by the Company. Intercompany operations are eliminated and presented within the consolidation adjustment column included in the tables below.

a) By Business Unit:

2014	Coca-Cola FEMSA	FEMSA Comercio	CB Equity	Other (1)	Consolidation Adjustments	Consolidated
Total revenues	Ps. 147,298	Ps. 109,624	Ps. —	Ps. 20,069	Ps. (13,542)	Ps. 263,449
Intercompany revenue	3,475			10,067	(13,542)	_
Gross profit	68,382	39,386	_	4,871	(2,468)	110,171
Administrative expenses						10,244
Selling expenses						69,016
Other income						1,098
Other expenses						(1,277)
Interest expense	(5,546)	(686)	_	(1,093)	624	(6,701)
Interest income	379	23	16	1,068	(624)	862
Other net finance expenses (3)						(1,149)
Income before income taxes and share of the profit of associates and						
joint ventures accounted for using the equity method	14,952	7,959	8	905	(80)	23,744
Income taxes	3,861	541	2	1,849	_	6,253
Share of the profit of associates and joint ventures accounted for using						
the equity method, net of taxes	(125)	37	5,244	(17)		5,139
Consolidated net income						22,630
Depreciation and amortization (2)	6,949	2,872	_	193	_	10,014
Non-cash items other than depreciation and amortization	693	204		87		984
Investments in associates and joint ventures	17,326	742	83,710	381	_	102,159
Total assets	212,366	43,722	85,742	51,251	(16,908)	376,173
Total liabilities	102,248	31,860	2,005	26,846	(16,908)	146,051
Investments in fixed assets (4)	11,313	5,191		1,955	(296)	18,163

⁽¹⁾ Includes other companies (see Note 1) and corporate.

⁽²⁾ Includes bottle breakage.

⁽³⁾ Includes foreign exchange loss, net; loss on monetary position for subsidiaries in hyperinflationary economies; and market value gain on financial instruments.

⁽⁴⁾ Includes acquisitions and disposals of property, plant and equipment, intangible assets and other long-lived assets.

2013	Coca-Cola FEMSA	FEMSA Comercio	CB Equity	Other ⁽¹⁾	Consolidation Adjustments	Consolidated
Total revenues	Ps. 156,011	Ps. 97,572	Ps. —	Ps. 17,254	Ps. (12,740)	Ps. 258,097
Intercompany revenue	3,116	_	_	9,624	(12,740)	
Gross profit	72,935	34,586	_	4,670	(2,537)	109,654
Administrative expenses	_	_	_	_	_	9,963
Selling expenses	_	_	_	_	_	69,574
Other income	_	_	_	_	_	651
Other expenses	_	_	_	_	_	(1,439)
Interest expense	(3,341)	(601)	_	(865)	476	(4,331)
Interest income	654	5	12	1,030	(476)	1,225
Other net finance expenses (3)				_		(1,143)
Income before income taxes and share of the profit of associates and joint						
ventures accounted for using the equity method	17,224	2,890	4	5,120	(158)	25,080
Income taxes	5,731	339	1	1,685	_	7,756
Share of the profit of associates and joint ventures accounted for using the						
equity method, net of taxes	289	11	4,587	(56)		4,831
Consolidated net income						22,155
Depreciation and amortization (2)	7,132	2,443	_	121	_	9,696
Non-cash items other than depreciation and amortization	12	197		108		317
Investments in associates and joint ventures	16,767	734	80,351	478	_	98,330
Total assets	216,665	39,617	82,576	45,487	(25,153)	359,192
Total liabilities	99,512	37,858	1,933	21,807	(24,468)	136,642
Investments in fixed assets (4)	11,703	5,683		831	(335)	17,882

Includes other companies (see Note 1) and corporate.

⁽¹⁾ (2) Includes bottle breakage.

Includes foreign exchange loss, net; loss on monetary position for subsidiaries in hyperinflationary economies; and market value gain on financial instruments.

Includes acquisitions and disposals of property, plant and equipment, intangible assets and other long-lived assets.

<u>2012</u>	Coca-Cola FEMSA	FEMSA Comercio	CB Equity	Other (1)	Consolidation Adjustments	Consolidated
Total revenues	Ps. 147,739	Ps. 86,433	Ps. —	Ps. 15,899	Ps. (11,762)	Ps. 238,309
Intercompany revenue	2,873	5	_	8,884	(11,762)	_
Gross profit	68,630	30,250	_	4,647	(2,227)	101,300
Administrative expenses		_	_	_	_	9,552
Selling expenses	_	_	_	_	_	62,086
Other income	_	_	_	_	_	1,745
Other expenses	_	_	_	_	_	(1,973)
Interest expense	(1,955)	(445)		(511)	405	(2,506)
Interest income	424	19	18	727	(405)	783
Other net finance expenses (3)	_	_	_		_	(181)
Income before income taxes and share of the profit of associates and joint						
ventures accounted for using the equity method	19,992	6,146	10	1,620	(238)	27,530
Income taxes	6,274	729	_	946	_	7,949
Share of the profit of associates and joint ventures accounted for using the						
equity method, net of taxes	180	(23)	8,311	2	_	8,470
Consolidated net income						28,051
Depreciation and amortization (2)	5,692	2,031	_	293	(126)	7,890
Non-cash items other than depreciation and amortization	580	200		237		1,017
Investments in associates and joint ventures	5,352	459	77,484	545	_	83,840
Total assets	166,103	31,092	79,268	31,078	(11,599)	295,942
Total liabilities	61,275	21,356	1,822	12,409	(11,081)	85,781
Investments in fixed assets (4)	10,259	4,707		959	(365)	15,560

Includes other companies (see Note 1) and corporate.

⁽¹⁾ (2) Includes bottle breakage.

Includes foreign exchange loss, net; loss on monetary position for subsidiaries in hyperinflationary economies; and market value gain on financial instruments.

Includes acquisitions and disposals of property, plant and equipment, intangible assets and other long-lived assets.

b) Information by geographic area:

The Company aggregates geographic areas into the following for the purposes of its consolidated financial statements: (i) Mexico and Central America division (comprising the following countries: Mexico, Guatemala, Nicaragua, Costa Rica and Panama) and (ii) the South America division (comprising the following countries: Brazil, Argentina, Colombia and Venezuela). Venezuela operates in an economy with exchange controls and hyper-inflation; and as a result, it is not aggregated into the South America area, (iii) Europe (comprised of the Company's equity method investment in Heineken) and (iv) the Asian division comprised of the Coca Cola FEMSA's equity method investment in CCFPI (Philippines) which was acquired in January 2013.

Geographic disclosure for the Company is as follow:

		Total
	Total	Non Current
<u>2014</u>	Revenues	Assets
Mexico and Central America (1)(2)	Ps. 186,736	Ps. 139,899
South America (3)	69,172	67,078
Venezuela	8,835	6,374
Europe	_	83,710
Consolidation adjustments	(1,294)	_
Consolidated	Ps. 263,449	Ps. 297,061

<u>2013</u>	Total Revenues	Total Non Current Assets
Mexico and Central America (1)(2)	Ps. 171,726	Ps. 133,571
South America (3)	55,157	61,143
Venezuela	31,601	10,558
Europe		80,351
Consolidation adjustments	(387)	_
Consolidated	Ps. 258,097	Ps. 285,623
<u>2012</u>		Total Revenues
Mexico and Central America (1)		Ps. 155,576
South America (3)		56,444
Venezuela		26,800
Europe		_
Consolidation adjustments		(511)
Consolidated		Ps. 238,309

- (1) Central America includes Guatemala, Nicaragua, Costa Rica and Panama. Domestic (Mexico only) revenues were Ps. 178,125, Ps. 163,351 and Ps. 148,098 during the years ended December 31, 2014, 2013 and 2012, respectively. Domestic (Mexico only) non-current assets were Ps. 138,662 and Ps. 127,693, as of December 31, 2014, and December 31, 2013, respectively.
- Coca-Cola FEMSA's Asian division consists of the 51% equity investment in CCFPI (Philippines) which was acquired in 2013, and is accounted for using the equity method of accounting (see Note 10). The equity in earnings of the Asian division were Ps. (334) and Ps. 108 in 2014 and 2013, respectively as is the equity method investment in CCFPI was Ps. 9,021 and Ps. 9,398 and this is presented as part of the Company's corporate operations in 2014 and 2013, respectively and thus disclosed net in the table above as part of the "Total Non Current assets" in the Mexico & Central America division. However, the Asian division is represented by the following investee level amounts, prior to reflection of the Company's 51% equity interest in the accompanying consolidated financial statements: revenues Ps. 16,548 and Ps. 13,438, gross profit Ps. 4,913 and Ps. 4,285, income before income taxes Ps. 664 and Ps. 310, depreciation and amortization Ps. 643 and Ps. 1,229, total assets Ps. 19,877 and Ps. 17,232, total liabilities Ps. 6,614 and Ps. 4,488, capital expenditures Ps. 2,215 and Ps. 1,889, as of December 31, 2104 and 2013, respectively.
- (3) South America includes Brazil, Argentina, Colombia and Venezuela, although Venezuela is shown separately above. South America revenues include Brazilian revenues of Ps. 45,799, Ps. 31,138 and Ps. 30,930 during the years ended December 31, 2014, 2013 and 2012, respectively. Brazilian non-current assets were Ps. 51,587 and Ps. 45,900, as of December 31, 2014 and December 31, 2013, respectively. South America revenues include Colombia revenues of Ps. 14,207, Ps. 13,354 and Ps. 14,597 during the years ended December 31, 2014, 2013 and 2012, respectively. Colombia non-current assets were Ps. 12,933 and Ps. 12,888, as of December 31, 2014 and December 31, 2013, respectively. South America revenues include Argentina revenues of Ps. 9,714, Ps. 10,729 and Ps. 10,270 during the years ended December 31, 2014, 2013 and 2012, respectively. Argentina non-current assets were Ps. 2,470 and Ps. 2,042, as of December 31, 2014 and December 31, 2013, respectively.

Note 27. Future Impact of Recently Issued Accounting Standards not yet in Effect

The Company has not applied the following standards and interpretations that are issued, but not yet effective, up to the date of issuance of the Company's financial statements are disclosed below. The Company intends to adopt these standards, if applicable, when they become effective.

IFRS 9, Financial Instruments

In July 2014, the IASB issued the final version of IFRS 9 Financial Instruments which reflects all phases of the financial instruments project and replaces IAS 39 Financial Instruments: Recognition and Measurement and all previous versions of IFRS 9. The standard introduces new requirements for classification and measurement, impairment, and hedge accounting. IFRS 9 is effective for annual periods beginning on or after January 1, 2018, with early application permitted. The transition to IFRS 9 differs by requirements and is partly retrospective and partly prospective. Early application of previous versions of IFRS 9 (2009, 2010 and 2013) is permitted if the date of initial application is before February 1, 2015. The Company has not early adopted this IFRS, and the Company has yet to complete its evaluation of whether it will have a material impact on its consolidated financial statements.

IFRS 15, Revenue from Contracts with Customers

IFRS 15, "Revenue from Contracts with Customers", was issued in May 2014 and applies to annual reporting periods beginning on or after January 1, 2017, earlier application is permitted. Revenue is recognized as control is passed, either over time or at a point in time.

The standard outlines a single comprehensive model for entities to use in accounting for revenue arising from contracts with customers and supersedes most current revenue recognition guidance, including industry specific guidance. In applying the revenue model to contracts within its scope, an entity will: 1) Identify the contract(s) with a customer; 2) Identify the performance obligations in the contract; 3) Determine the transaction price; 4) Allocate the transaction price to the performance obligations in the contract; 5) Recognize revenue when (or as) the entity satisfies a performance obligation. Also, an entity needs to disclose sufficient information to enable users of financial statements to understand the nature, amount, timing and uncertainty of revenue and cash flows arising from contracts with customers. The Company has yet to complete its evaluation of whether these changes will have a significant impact on its consolidated financial statements.

Amendments to IAS 16 and IAS 38, Clarification of Acceptable Methods of Depreciation and Amortization

The amendments clarify the principle in IAS 16 and IAS 38 that revenue reflects a pattern of economic benefits that are generated from operating a business (of which the asset is part) rather than the economic benefits that are consumed through use of the asset. As a result, a revenue-based method cannot be used to depreciate property, plant and equipment and may only be used in very limited circumstances to amortise intangible assets. The amendments are effective prospectively for annual periods beginning on or after January 1, 2016, with early adoption permitted. These amendments are not expected to have any impact to the Company given that the Company has not used a revenue-based method to depreciate its non-current assets.

Amendments to IFRS 11, Joint Arrangements: Accounting for acquisitions of interests

The amendments to IFRS 11 require that a joint operator accounting for the acquisition of an interest in a joint operation, in which the activity of the joint operation constitutes a business must apply the relevant IFRS 3 principles for business combinations accounting. The amendments also clarify that a previously held interest in a joint operation is not remeasured on the acquisition of an additional interest in the same joint operation while joint control is retained.

The amendments apply to both the acquisition of the initial interest in a joint operation and the acquisition of any additional interests in the same joint operation and are prospectively effective for annual periods beginning on or after January 1, 2016, with early adoption permitted. The Company anticipates that no impact is expected on the financial statements from the adoption of these amendments because it does not have investment in a joint operation.

Note 28. Subsequent Events

On February 11, 2015, the Venezuelan government announced plans for a new foreign currency exchange system with three markets. The new legislation, maintains the official exchange rate of 6.3 bolivars to the US dollar that will continue to be available for certain foods and medicines; furthermore the new legislation merges SICAD I and SICAD II into a new SICAD that is currently valued at 12 bolivars per USD, and creates a new open market foreign exchange system (SIMADI) that started at 170 Bolivars per USD. Based upon the specific facts and circumstances, the Company currently anticipates using the SIMADI exchange rate to translate its future results of operations in Venezuela into its reporting currency, the Mexican peso, commencing with its results for the first quarter of 2015. This translation effect will further adversely affect its comprehensive income and financial position. The Venezuelan government may announce further changes to the exchange rate system in the future. To the extent a higher exchange rate is applied to the investment in Venezuela in future periods as a result of changes to existing regulations, subsequently adopted regulations or otherwise, the Company could be required to further reduce the amount of its foreign direct investment in Venezuela and its comprehensive income and financial condition would be further adversely affected.

More generally, future currency devaluations or the imposition of exchange controls in any of the countries in which the Company operates may potentially increase its operating costs, which could have an adverse effect on its financial position, results of operations and comprehensive income.

On December 2014, FEMSA Comercio agreed to acquire 100% of Farmacias Farmacon, a regional drugstore operator in the western Mexican states of Sinaloa, Sonora, Baja California and Baja California Sur. Headquartered in the city of Culiacan, Sinaloa, Farmacias Farmacon currently operates 213 stores. The transactionⁱ is pending customary regulatory approvals, including the authorization of the Mexican Federal Economic Competition Commission ("Comisión Federal de Competencia Económica").

Since 1995, FEMSA Comercio has been providing services and assets for the operation of gasoline service stations through agreements with third parties that own Petroleos Mexicanos (PEMEX) franchises, using the commercial brand OXXO Gas. As of December 31, 2014 there were 227 OXXO Gas stations, most of them adjacent to OXXO stores. Mexican legislation precluded FEMSA Comercio from participating in the retail of gasoline and therefore from owning PEMEX franchises given FEMSA's foreign institutional investor base. In light of recent changes to the legal framework as part of Mexico's energy reform, FEMSA Comercio is no longer precluded from owning PEMEX franchises and participating in the retail of gasoline. In order to enable this, FEMSA Comercio has agreed to acquire in the related PEMEX franchises from the aforementioned third parties and plans to lease, acquire or open more gasoline service stations in the future.

On February 25, 2015, the Company's Board of Directors agreed to propose the payment of a cash dividend in the amount of Ps. 7,350 to be paid in two equal installments as of May 7, 2015 and November 5, 2015. This ordinary dividend was approved by the Annual Shareholders meeting on March 19, 2015.

The amount of Farmacias Farmacon acquicition is not significat for the Company.

The amount of PEMEX franchises acquicitions is not significat for the Company.

Report of Independent Registered Public Accounting Firm

To: The Executive and Supervisory Board of Heineken N.V.

We have audited the accompanying consolidated statements of financial position of Heineken N.V. and subsidiaries as of December 31, 2014 and 2013, and the related consolidated income statements, consolidated statements of comprehensive income, consolidated statements of cash flows, and consolidated statements of changes in equity for each of the years in the three-year period ended December 31, 2014. These consolidated financial statements are the responsibility of the Company's management. Our responsibility is to express an opinion on these consolidated financial statements based on our audits.

We conducted our audits in accordance with the standards of the Public Company Accounting Oversight Board (United States). Those standards require that we plan and perform the audit to obtain reasonable assurance about whether the financial statements are free of material misstatement. An audit includes examining, on a test basis, evidence supporting the amounts and disclosures in the financial statements. An audit also includes assessing the accounting principles used and significant estimates made by management, as well as evaluating the overall financial statement presentation. We believe that our audits provide a reasonable basis for our opinion.

In our opinion, the consolidated financial statements referred to above present fairly, in all material respects, the financial position of Heineken N.V. and subsidiaries as of December 31, 2014 and 2013, and the results of their operations and their cash flows for each of the years in the three-year period ended December 31, 2014, in conformity with International Financial Reporting Standards as issued by the International Accounting Standards Board (IFRS).

/s/ KPMG Accountants N.V. Amsterdam, the Netherlands February 10, 2015

Financial statements

Consolidated Income Statement

	Note	2014	2013	2012
For the year ended 31 December In millions of EUR				
Revenue	5	19,257	19,203	18,383
Other income	8	93	226	1,510
Raw materials, consumables and services	9	(12,053)	(12,186)	(11,849)
Personnel expenses	10	(3,080)	(3,108)	(3,031)
Amortisation, depreciation and impairments	11	(1,437)	(1,581)	(1,316)
Total expenses		(16,570)	(16,875)	(16,196)
Results from operating activities		2,780	2,554	3,697
Interest income	12	48	47	62
Interest expenses	12	(457)	(579)	(551)
Other net finance income/(expenses)	12	(79)	(61)	168
Net finance expenses		(488)	(593)	(321)
Share of profit of associates and joint ventures and impairments thereof (net of income tax)	16	148	146	213
Profit before income tax		2,440	2,107	3,589
Income tax expense	13	(732)	(520)	(515)
Profit		1,708	1,587	3,074
Attributable to:				
Equity holders of the Company (net profit)		1,516	1,364	2,914
Non-controlling interests		192	223	160
Profit		1,708	1,587	3,074
Weighted average number of shares – basic	23	574,945,645	575,062,357	575,022,338
Weighted average number of shares – diluted	23	576,002,613	576,002,613	576,002,613
Basic earnings per share (EUR)	23	2.64	2.37	5.07
Diluted earnings per share (EUR)	23	2.63	2.37	5.06

Consolidated Statement of Comprehensive Income

	Note	2014	2013	2012
For the year ended 31 December				
In millions of EUR Profit		1,708	1,587	3,074
Other comprehensive income:		1,700	1,507	3,074
Items that will not be reclassified to profit or loss:				
Actuarial gains and losses	24/28	(344)	197	(404)
Items that may be subsequently reclassified to profit or loss:		(-)		
Currency translation differences	24	697	(1,282)	39
Recycling of currency translation differences to profit or loss	24	_	1	_
Effective portion of net investment hedges	24	(5)	13	6
Effective portion of changes in fair value of cash flow hedges	24	(99)	16	14
Effective portion of cash flow hedges transferred to profit or loss	24	(3)	(4)	41
Net change in fair value available-for-sale investments	24	(1)	(53)	135
Net change in fair value available-for-sale investments transferred to profit or loss	24	_	_	(148)
Share of other comprehensive income of associates/joint ventures	24	(7)	5	(1)
Other comprehensive income, net of tax	24	238	(1,107)	(318)
Total comprehensive income		1,946	480	2,756
Attributable to:				
Equity holders of the Company		1,686	336	2,608
Non-controlling interests		260	144	148
Total comprehensive income		1,946	480	2,756

Consolidated Statement of Financial Position

April 24 December	Note	2014	2013
As at 31 December In millions of EUR			
Assets			
Property, plant and equipment	14	8,718	8,454
Intangible assets	15	16,341	15,934
Investments in associates and joint ventures	16	2,033	1,883
Other investments and receivables	17	737	762
Advances to customers		254	301
Deferred tax assets	18	661	508
Total non-current assets		28,744	27,842
Inventories	19	1,634	1,512
Other investments	17	13	11
Trade and other receivables	20	2,743	2,427
Prepayments and accrued income		317	218
Income tax receivables		23	_
Cash and cash equivalents	21	668	1,290
Assets classified as held for sale	7	688	37
Total current assets		6,086	5,495
Total assets		34,830	33,337
Equity			
Share capital	22	922	922
Share premium	22	2,701	2,701
Reserves		(427)	(858)
Retained earnings		9,213	8,637
Equity attributable to equity holders of the Company		12,409	11,402
Non-controlling interests	22	1,043	954
Total equity		13,452	12,356
Liabilities			
Loans and borrowings	25	9,499	9,853
Tax liabilities		3	112
Employee benefits	28	1,443	1,202
Provisions	30	398	367
Deferred tax liabilities	18	1,503	1,444
Total non-current liabilities		12,846	12,978
Bank overdrafts	21	595	178
Loans and borrowings	25	1,671	2,195
Trade and other payables	31	5,533	5,131
Tax liabilities		390	317
Provisions	30	165	171
Liabilities classified as held for sale	7	178	11
Total current liabilities		8,532	8,003
Total liabilities		21,378	20,981
Total equity and liabilities		34,830	33,337

Consolidated Statement of Cash Flows

	Note	2014	2013	2012
For the year ended 31 December In millions of EUR				
Operating activities				
Profit		1,708	1,587	3,074
Adjustments for:		_,	_,= -,-	2,01
Amortisation, depreciation and impairments	11	1,437	1,581	1,316
Net interest expenses	12	409	532	489
Gain on sale of property, plant and equipment, intangible assets and subsidiaries, joint ventures and associates	8	(93)	(226)	(1,510)
Investment income and share of profit and impairments of associates and joint ventures and dividend income on		` '	` '	
available-for-sale and held-for-trading investments		(158)	(160)	(238)
Income tax expenses	13	732	520	515
Other non-cash items		244	156	(65)
Cash flow from operations before changes in working capital and provisions		4,279	3,990	3,581
Change in inventories		(104)	(42)	(52)
Change in trade and other receivables		(325)	5	(64)
Change in trade and other payables		456	88	217
Total change in working capital		27	51	101
Change in provisions and employee benefits		(166)	(58)	(164)
Cash flow from operations		4,140	3,983	3,518
Interest paid		(522)	(557)	(490)
Interest received		60	56	82
Dividends received		125	148	184
Income taxes paid		(745)	(716)	(599)
Cash flow related to interest, dividend and income tax		(1,082)	(1,069)	(823)
Cash flow from operating activities		3,058	2,914	2,695
Investing activities				
Proceeds from sale of property, plant and equipment and intangible assets		144	152	131
Purchase of property, plant and equipment	14	(1,494)	(1,369)	(1,170)
Purchase of intangible assets	15	(57)	(77)	(78)
Loans issued to customers and other investments		(117)	(143)	(143)
Repayment on loans to customers		40	41	50
Cash flow (used in)/from operational investing activities		(1,484)	(1,396)	(1,210)
Free operating cash flow		1,574	1,518	1,485
Acquisition of subsidiaries, net of cash acquired		(159)	(17)	(3,311)
Acquisition of/additions to associates, joint ventures and other investments		(7)	(53)	(1,246)
Disposal of subsidiaries, net of cash disposed of	6	(27)	460	_
Disposal of associates, joint ventures and other investments	6/7	4	165	142
Cash flow (used in)/from acquisitions and disposals		(189)	555	(4,415)
Cash flow (used in)/from investing activities		(1,673)	(841)	(5,625)
Financing activities				
Proceeds from loans and borrowings		858	1,663	6,837
Repayment of loans and borrowings		(2,443)	(2,474)	(2,928)
Dividends paid		(723)	(710)	(604)
Purchase own shares		(9)	(21)	_
Acquisition of non-controlling interests		(137)	(209)	(252)
Other		1	(1)	3
Cash flow (used in)/from financing activities		(2,453)	(1,752)	3,056
Net cash flow		(1,068)	321	126
Cash and cash equivalents as at 1 January		1,112	846	606
Effect of movements in exchange rates		29	(55)	114
Cash and cash equivalents as at 31 December	21	73	1,112	846
•			<u> </u>	

Consolidated Statement of Changes in Equity

										Equity attributable		
						Fair	Other	Reserve		to equity	Non-	
		Share	Share	Translation	Hedging	value	legal	for own	Retained	holders of the	controlling	Total
In millions of EUR	Note	capital	premium	reserve	reserve	reserve	reserves	shares	earnings	Company	interests	equity
Balance as at 1 January 2012		922	2,701	(575)	(69)	159	1,026	(43)	5,696	9,817	318	10,135
Profit		_	_		_	_	222		2,692	2,914	160	3,074
Other comprehensive income	24	_	_	48	58	(9)	4	_	(407)	(306)	(12)	(318)
Total comprehensive income		_	_	48	58	(9)	226	_	2,285	2,608	148	2,756
Transfer to retained earnings		_	_	_	_		(473)	_	473	_	_	_
Dividends to shareholders		_	_	_	_	_	_		(494)	(494)	(110)	(604)
Purchase/reissuance own/non-controlling shares		_	_	_	_	_	_	_	_	_	_	_
Own shares delivered		_	_	_	_	_	_	17	(17)	_	_	_
Share-based payments		_	_	_	_	_	_	_	15	15	_	15
Acquisition of non-controlling interests without												
a change in control	6	_	_	_	_	_	_	_	(212)	(212)	715	503
Balance as at 31 December 2012		922	2,701	(527)	(11)	150	779	(26)	7,746	11,734	1,071	12,805

Consolidated Statement of Changes in Equity continued

										Equity attributable		
		Share	Share	Translation	Hedging	Fair value	Other legal	Reserve for own	Retained	to equity holders of the	Non- controlling	Total
In millions of EUR	Note	capital	premium	reserve	reserve	reserve	reserves	shares	earnings	Company	interests	equity
Balance as at 1 January 2013		922	2,701	(527)	(11)	150	779	(26)	7,746	11,734	1,071	12,805
Profit		_	_			_	214		1,150	1,364	223	1,587
Other comprehensive income	24	_	_	(1,194)	13	(53)	_	_	206	(1,028)	(79)	(1,107)
Total comprehensive income		_	_	(1,194)	13	(53)	214	_	1,356	336	144	480
Transfer to retained earnings		_	_	· — ·	_		(188)	_	188	_	_	_
Dividends to shareholders		_		_	_	_	_		(530)	(530)	(185)	(715)
Purchase/reissuance own/non-controlling shares		_	_	_	_	_	_	(21)	_	(21)	_	(21)
Own shares delivered		_		_	_	_	_	6	(6)	_	_	_
Share-based payments		_	_	_	_	_	_	_	8	8	_	8
Acquisition of non-controlling interests without a change in control	6	_	_	_	_	_	_	_	(125)	(125)	(76)	(201)
Balance as at 31 December 2013		922	2,701	(1,721)	2	97	805	(41)	8,637	11,402	954	12,356

Consolidated Statement of Changes in Equity continued

										Equity attributable		
		Share	Share	Translation	Hedging	Fair value	Other legal	Reserve for own	Retained	to equity holders of the	Non- controlling	Total
In millions of EUR	Note	capital	premium	reserve	reserve	reserve	reserves	shares	earnings	Company	interests	equity
Balance as at 1 January 2014		922	2,701	(1,721)	2	97	805	(41)	8,637	11,402	954	12,356
Profit		_	_	`-	_	_	174	<u> </u>	1,342	1,516	192	1,708
Other comprehensive income	24	_	_	624	(101)	(1)	_	_	(352)	170	68	238
Total comprehensive income		_	_	624	(101)	(1)	174	_	990	1,686	260	1,946
Transfer to retained earnings		_	_	_	_ `		(236)	_	236	_	_	
Dividends to shareholders		_		_	_		_	_	(512)	(512)	(224)	(736)
Purchase/reissuance own/non-controlling shares		_	_	_	_	_	_	(33)	_	(33)	32	(1)
Own shares delivered		_	_	_	_	_	_	4	(4)		_	_
Share-based payments		_	_	_	_	_	_	_	47	47	1	48
Acquisition of non-controlling interests without a change in control	6	_	_	_	_	_	_	_	(181)	(181)	20	(161)
Balance as at 31 December 2014		922	2,701	(1,097)	(99)	96	743	<u>(70</u>)	9,213	12,409	1,043	13,452

Notes to the Consolidated Financial Statements

1. Reporting entity

Heineken N.V. (the 'Company') is a company domiciled in the Netherlands. The address of the Company's registered office is Tweede Weteringplantsoen 21, Amsterdam. The consolidated financial statements of the Company as at and for the year ended 31 December 2014 comprise the Company, its subsidiaries (together referred to as 'HEINEKEN' and individually as 'HEINEKEN' entities) and HEINEKEN's interest in jointly controlled entities and associates.

Disclosures on subsidiaries, jointly controlled entities and associates are included in notes 36 and 16 respectively.

HEINEKEN is primarily involved in the brewing and selling of beer.

2. Basis of preparation

(a) Statement of compliance

The consolidated financial statements have been prepared in accordance with International Financial Reporting Standards (IFRS) as endorsed by the EU and also comply with the financial reporting requirements included in Part 9 of Book 2 of the Dutch Civil Code. All standards and interpretations issued by the International Accounting Standards Board (IASB) and the International Financial Reporting Interpretations Committee (IFRIC) effective year-end 2014 have been adopted by the EU. Consequently, the accounting policies applied by the Company also comply fully with IFRS as issued by the IASB.

The consolidated financial statements have been prepared by the Executive Board of the Company and authorised for issue on 10 February 2015 and will be submitted for adoption to the Annual General Meeting of Shareholders on 23 April 2015.

(b) Basis of measurement

The consolidated financial statements have been prepared on the historical cost basis unless otherwise indicated.

The methods used to measure fair values are discussed further in notes 3 and 4.

(c) Functional and presentation currency

These consolidated financial statements are presented in Euro, which is the Company's functional currency. All financial information presented in Euro has been rounded to the nearest million unless stated otherwise.

(d) Use of estimates and judgements

The preparation of consolidated financial statements in conformity with IFRSs requires management to make judgements, estimates and assumptions that affect the application of accounting policies and the reported amounts of assets and liabilities, income and expenses. Actual results may differ from these estimates.

Estimates and underlying assumptions are reviewed on an ongoing basis. Revisions to accounting estimates are recognised in the period in which the estimates are revised and in any future periods affected.

In particular, information about assumptions and estimation uncertainties and critical judgements in applying accounting policies that have the most significant effect on the amounts recognised in the consolidated financial statements are described in the following notes:

Note 6 Acquisitions and disposals of subsidiaries and non-controlling interests

Note 15 Intangible assets

Note 16 Investments in associates and joint ventures

Note 17 Other investments and receivables

Note 18 Deferred tax assets and liabilities

Note 28 Employee benefits

Note 30 Provisions

Note 32 Financial risk management and financial instruments

Note 34 Contingencies

2. Basis of preparation continued

(e) Changes in accounting policies

HEINEKEN has adopted the following new standards and amendments to standards, including any consequential amendments to other standards, with a date of initial application of 1 January 2014.

- Offsetting Financial Assets and Financial Liabilities (amendments to IAS 32)
- Recoverable Amount Disclosures for Non-Financial Assets (amendments to IAS 36)
- Novation of Derivatives and Continuation of Hedge Accounting (amendments to IAS 39)
- IFRIC 21 Levies

Offsetting Financial Assets and Financial liabilities (amendments to IAS 32)

The amendments to IAS 32 clarify the offsetting rules for financial assets and financial liabilities on the statement of financial position. The clarifications of the offsetting principle in IAS 32 did not result in any changes to the financial assets and liabilities compared with the practice adopted before these amendments.

Recoverable Amount Disclosures for Non-Financial Assets (amendments to IAS 36)

HEINEKEN will comply with the extended disclosure requirements on the recoverable amount of non-financial assets, when applicable.

Novation of Derivatives and Continuation of Hedge Accounting (amendments to IAS 39)

As the result of this amendment, HEINEKEN has changed its accounting policy for novation of derivatives and continuation of hedge accounting. These amendments, however, did not have an impact on the consolidated financial statements of HEINEKEN.

IFRIC 21 Levies

IFRIC 21, Levies, clarifies that a levy is not recognised until the obligating event specified in the legislation occurs, even if there is no realistic opportunity to avoid the obligation. HEINEKEN has reassessed the timing of when to accrue levies imposed by legislation and concluded that the interpretation does not have a material impact on the consolidated financial statements.

3. Significant accounting policies

General

The accounting policies set out below have been applied consistently to all periods presented in these consolidated financial statements and have been applied consistently by HEINEKEN entities.

(a) Basis of consolidation

(i) Business combinations

Business combinations are accounted for using the acquisition method as at the acquisition date, which is the date on which control is transferred to HEINEKEN. HEINEKEN controls an entity when it is exposed to, or has rights to, variable returns from its involvement with the entity and has the ability to affect those returns through its power over the entity.

HEINEKEN measures goodwill at the acquisition date as the fair value of the consideration transferred plus the fair value of any previously held equity interest in the acquiree and the recognised amount of any non-controlling interests in the acquiree, less the net recognised amount (generally fair value) of the identifiable assets acquired and liabilities assumed. When the excess is negative, a bargain purchase gain is recognised immediately in profit or loss.

The consideration transferred does not include amounts related to the settlement of pre-existing relationships. Such amounts are generally recognised in profit or loss.

Costs related to the acquisition, other than those associated with the issue of debt or equity securities, that HEINEKEN incurs in connection with a business combination are expensed as incurred.

Any contingent consideration payable is recognised at fair value at the acquisition date. If the contingent consideration is classified as equity, it is not remeasured and settlement is accounted for within equity. Otherwise, subsequent changes to the fair value of the contingent considerations are recognised in profit or loss.

(ii) Acquisitions of non-controlling interests

Acquisitions of non-controlling interests are accounted for as transactions with owners in their capacity as owners and therefore no goodwill is recognised as a result. Adjustments to non-controlling interests arising from transactions that do not involve the loss of control are based on a proportionate amount of the net assets of the subsidiary.

3. Significant accounting policies continued

(iii) Subsidiaries

Subsidiaries are entities controlled by HEINEKEN. HEINEKEN controls an entity when it is exposed to, or has rights to, variable returns from its involvement with the entity and has the ability to affect those returns through its power over the entity. The financial statements of subsidiaries are included in the consolidated financial statements from the date that control commences until the date that control ceases. Accounting policies of subsidiaries have been changed where necessary to ensure consistency with the policies adopted by HEINEKEN. Losses applicable to the non-controlling interests in a subsidiary are allocated to the non-controlling interests, even if doing so causes the non-controlling interests to have a deficit balance.

(iv) Loss of control

Upon the loss of control, HEINEKEN derecognises the assets and liabilities of the subsidiary, any non-controlling interests and the other components of equity related to the subsidiary. Any resulting gain or loss is recognised in profit or loss. If HEINEKEN retains any interest in the previous subsidiary, such interest is measured at fair value at the date that control is lost. Subsequently, it is accounted for as an equity-accounted investee or as an available-for-sale financial asset, depending on the level of influence retained.

(v) Interests in equity-accounted investees

HEINEKEN's investments in associates and joint ventures are accounted for using the equity method of accounting. Investments in associates are those entities in which HEINEKEN has significant influence, but no control or joint control, over the financial and operating policies. Joint ventures are the arrangements in which HEINEKEN has joint control, whereby HEINEKEN has rights to the net assets of the arrangement, rather than rights to its assets and obligations for its liabilities.

Investments in associates and joint ventures are recognised initially at cost. The cost of the investment includes transaction costs.

The consolidated financial statements include HEINEKEN's share of the profit or loss and other comprehensive income, after adjustments to align the accounting policies with those of HEINEKEN, from the date that significant influence or joint control commences until the date that significant influence or joint control ceases.

When HEINEKEN's share of losses exceeds the carrying amount of the associate or joint venture, including any long-term investments, the carrying amount is reduced to nil and recognition of further losses is discontinued except to the extent that HEINEKEN has an obligation or has made a payment on behalf of the associate or joint venture.

(vi) Transactions eliminated on consolidation

Intra-HEINEKEN balances and transactions, and any unrealised gains and losses or income and expenses arising from intra-HEINEKEN transactions, are eliminated in preparing the consolidated financial statements. Unrealised gains arising from transactions with equity-accounted associates and JVs are eliminated against the investment to the extent of HEINEKEN's interest in the investee. Unrealised losses are eliminated in the same way as unrealised gains, but only to the extent that there is no evidence of impairment.

(b) Foreign currency

(i) Foreign currency transactions

Transactions in foreign currencies are translated to the respective functional currencies of HEINEKEN entities at the exchange rates at the dates of the transactions. Monetary assets and liabilities denominated in foreign currencies at the reporting date are retranslated to the functional currency at the exchange rate at that date. The foreign currency gain or loss arising on monetary items is the difference between amortised cost in the functional currency at the beginning of the period, adjusted for effective interest and payments during the period, and the amortised cost in foreign currency translated at the exchange rate at the end of the reporting period.

Non-monetary assets and liabilities denominated in foreign currencies that are measured at fair value are retranslated to the functional currency at the exchange rate at the date that the fair value was determined. Non-monetary items in a foreign currency that are measured at cost are translated into the functional currency using the exchange rate at the date of the transaction.

Foreign currency differences arising on retranslation are recognised in profit or loss, except for differences arising on the retranslation of available-for-sale (equity) investments and foreign currency differences arising on the retranslation of a financial liability designated as a hedge of a net investment, which are recognised in other comprehensive income.

(ii) Foreign operations

The assets and liabilities of foreign operations, including goodwill and fair value adjustments arising on acquisition, are translated to Euro at exchange rates at the reporting date. The income and expenses of foreign operations, excluding foreign operations in hyperinflationary economies, are translated to Euro at exchange rates approximating to the exchange rates ruling at the dates of the transactions. Group entities, with a functional currency being the currency of a hyperinflationary economy, first restate their financial statements in accordance with IAS 29, Financial Reporting in Hyperinflationary Economies (see 'Reporting in hyperinflationary economies' below). The related income, costs and balance sheet amounts are translated at the foreign exchange rate ruling at the balance sheet date.

Foreign currency differences are recognised in other comprehensive income and are presented within equity in the translation reserve. However, if the operation is not a wholly owned subsidiary, the relevant proportionate share of the translation difference is allocated to the non-controlling interests. When a foreign operation is disposed of such that control, significant influence or joint control is lost, the cumulative amount in the translation reserve related to that foreign operation is reclassified to profit or loss as part of the gain or loss on disposal. When HEINEKEN disposes of only part of its interest in a subsidiary that includes a foreign operation while retaining control, the relevant proportion of the cumulative amount

3. Significant accounting policies continued

is reattributed to non-controlling interests. When HEINEKEN disposes of only part of its investment in an associate or joint venture that includes a foreign operation while retaining significant influence or joint control, the relevant proportion of the cumulative amount is reclassified to profit or loss.

Foreign exchange gains and losses arising from a monetary item receivable from or payable to a foreign operation, the settlement of which is neither planned nor likely in the foreseeable future, are considered to form part of a net investment in a foreign operation and are recognised in other comprehensive income, and are presented within equity in the translation reserve.

The following exchange rates, for the most important countries in which HEINEKEN has operations, were used while preparing these consolidated financial statements:

In EUR	Year-end 2014	Year-end 2013	Year-end 2012	Average 2014	Average 2013	Average 2012
BRL	0.3105	0.3070	0.3699	0.3202	0.3486	0.3987
GBP	1.2839	1.1995	1.2253	1.2403	1.1775	1.2332
MXN	0.0560	0.0553	0.0582	0.0566	0.0590	0.0592
NGN	0.0049	0.0047	0.0049	0.0048	0.0049	0.0050
PLN	0.2340	0.2407	0.2455	0.2389	0.2382	0.2390
RUB	0.0138	0.0221	0.0248	0.0196	0.0236	0.0250
SGD	0.6227	0.5743	0.6207	0.5943	0.6017	0.6229
USD	0.8237	0.7251	0.7579	0.7527	0.7530	0.7783
VND in 1000	0.0387	0.0345	0.0364	0.0355	0.0358	0.0373

(iii) Reporting in hyperinflationary economies

When the economy of a country in which we operate is deemed hyperinflationary and the functional currency of a Group entity is the currency of that hyperinflationary economy, the financial statements of such Group entities are adjusted so that they are stated in terms of the measuring unit current at the end of the reporting period. This involves restatement of income and expenses to reflect changes in the general price index from the start of the reporting period and restatement of non-monetary items in the balance sheet, such as P, P & E, to reflect current purchasing power as at the period end using a general price index from the date when they were first recognised. Comparative amounts are not adjusted. Any differences arising were recorded in equity on adoption.

In 2013 and 2012, hyperinflation accounting was applicable to our operations in Belarus. No hyperinflation accounting was applied in 2014.

(iv) Hedge of net investments in foreign operations

Foreign currency differences arising on the translation of a financial liability designated as a hedge of a net investment in a foreign operation are recognised in other comprehensive income to the extent that the hedge is effective and regardless of whether the net investment is held directly or through an intermediate parent. These differences are presented within equity in the translation reserve. To the extent that the hedge is ineffective, such differences are recognised in profit or loss. When the hedged part of a net investment is disposed of, the relevant amount in the translation reserve is transferred to profit or loss as part of the profit or loss on disposal.

(c) Non-derivative financial instruments

(i) General

Non-derivative financial instruments comprise investments in equity and debt securities, trade and other receivables, cash and cash equivalents, loans and borrowings, and trade and other payables.

Non-derivative financial instruments are recognised initially at fair value plus, for instruments not at fair value through profit or loss, any directly attributable transaction costs. Subsequent to initial recognition, non-derivative financial instruments are measured as described below.

If HEINEKEN has a legal right to offset financial assets with financial liabilities and if HEINEKEN intends either to settle on a net basis or to realise the asset and settle the liability simultaneously, financial assets and liabilities are presented in the statement of financial position as a net amount. The right of set-off is available today and not contingent on a future event and it is also legally enforceable for all counterparties in a normal course of business, as well as in the event of default, insolvency or bankruptcy.

Cash and cash equivalents comprise cash balances and call deposits. Bank overdrafts form an integral part of HEINEKEN's cash management and are included as a component of cash and cash equivalents for the purpose of the statement of cash flows.

Accounting policies for interest income, interest expenses and other net finance income and expenses are discussed in note 3(r).

3. Significant accounting policies continued

(ii) Held-to-maturity investments

If HEINEKEN has the positive intent and ability to hold debt securities to maturity, they are classified as held-to-maturity. Debt securities are loans and long-term receivables and are measured at amortised cost using the effective interest method, less any impairment losses. Investments held-to-maturity are recognised or derecognised on the day they are transferred to or by HEINEKEN.

(iii) Available-for-sale investments

HEINEKEN's investments in equity securities and certain debt securities are classified as available-for-sale. Subsequent to initial recognition, they are measured at fair value and changes therein – other than impairment losses (see note 3i(i)) and foreign currency differences on available-for-sale monetary items (see note 3b(i)) – are recognised in other comprehensive income and presented within equity in the fair value reserve. When these investments are derecognised, the relevant cumulative gain or loss in the fair value reserve is transferred to profit or loss.

Where these investments are interest-bearing, interest calculated using the effective interest method is recognised in profit or loss. Available-for-sale investments are recognised or derecognised by HEINEKEN on the date it commits to purchase or sell the investments.

(iv) Other

Other non-derivative financial instruments are measured at amortised cost using the effective interest method, less any impairment losses. Included in non-derivative financial instruments are advances to customers. Subsequently, the advances are amortised over the term of the contract as a reduction of revenue.

(d) Derivative financial instruments (including hedge accounting)

(i) Genera

HEINEKEN uses derivatives in the ordinary course of business in order to manage market risks. Generally, HEINEKEN seeks to apply hedge accounting in order to minimise the effects of foreign currency, interest rate or commodity price fluctuations in profit or loss.

Derivatives that can be used are interest rate swaps, forward rate agreements, caps and floors, commodity swaps, spot and forward exchange contracts and options. Transactions are entered into with a limited number of counterparties with strong credit ratings. Foreign currency, interest rate and commodity hedging operations are governed by internal policies and rules approved and monitored by the Executive Board.

Derivative financial instruments are recognised initially at fair value, with attributable transaction costs recognised in profit or loss as incurred. Derivatives for which hedge accounting is not applied are accounted for as instruments at fair value through profit or loss. When derivatives qualify for hedge accounting, subsequent measurement is at fair value, and changes therein accounted for as described in 3b(iv), 3d(ii) or 3d(iii).

(ii) Cash flow hedges

Changes in the fair value of the derivative hedging instrument designated as a cash flow hedge are recognised in other comprehensive income and presented in the hedging reserve within equity to the extent that the hedge is effective. To the extent that the hedge is ineffective, changes in fair value are recognised in profit or loss.

If the hedging instrument no longer meets the criteria for hedge accounting, expires or is sold, terminated or exercised, hedge accounting is discontinued. The cumulative unrealised gain or loss previously recognised in other comprehensive income and presented in the hedging reserve in equity is recognised in profit or loss immediately. When a hedging instrument is terminated, but the hedged transaction still is expected to occur, the cumulative gain or loss at that point remains in other comprehensive income and is recognised in accordance with the above-mentioned policy when the transaction occurs. When the hedged item is a non-financial asset, the amount recognised in other comprehensive income is transferred to the carrying amount of the asset when it is recognised. In other cases, the amount recognised in other comprehensive income is transferred to the same line of profit or loss in the same period that the hedged item affects profit or loss.

(iii) Fair value hedges

Changes in the fair value of a derivative hedging instrument designated as a fair value hedge are recognised in profit or loss. The hedged item also is stated at fair value in respect of the risk being hedged; the gain or loss attributable to the hedged risk is recognised in profit or loss and adjusts the carrying amount of the hedged item.

If the hedge no longer meets the criteria for hedge accounting, the adjustment to the carrying amount of a hedged item for which the effective interest method is used is amortised to profit or loss over the period to maturity.

(iv) Separable embedded derivatives

Embedded derivatives are separated from the host contract and accounted for separately if the economic characteristics and risks of the host contract and the embedded derivative are not closely related, a separate instrument with the same terms as the embedded derivative would meet the definition of a derivative, and the combined instrument is not measured at fair value through profit or loss. Changes in the fair value of separable embedded derivatives are recognised immediately in profit or loss.

(e) Share capital

(i) Ordinary shares

Ordinary shares are classified as equity. Incremental costs directly attributable to the issue of ordinary shares are recognised as a deduction from equity, net of any tax effects.

3. Significant accounting policies continued

(ii) Repurchase of share capital (treasury shares)

When share capital recognised as equity is repurchased, the amount of the consideration paid, which includes directly attributable costs, is net of any tax effects recognised as a deduction from equity. Repurchased shares are classified as treasury shares and are presented in the reserve for own shares.

When treasury shares are sold or reissued subsequently, the amount received is recognised as an increase in equity, and the resulting surplus or deficit on the transaction is transferred to or from retained earnings.

(iii) Dividends

Dividends are recognised as a liability in the period in which they are declared.

(f) Property, plant and equipment

(i) Owned assets

Items of property, plant and equipment (P, P & E) are measured at cost less government grants received (refer to (q)), accumulated depreciation (refer to (iv)) and accumulated impairment losses (3i(ii)).

Cost comprises the initial purchase price increased with expenditures that are directly attributable to the acquisition of the asset (such as transports and non-recoverable taxes). The cost of self-constructed assets includes the cost of materials and direct labour and any other costs directly attributable to bringing the asset to a working condition for its intended use (refer to an appropriate proportion of production overheads), and the costs of dismantling and removing the items and restoring the site on which they are located. Borrowing costs related to the acquisition or construction of qualifying assets are capitalised as part of the cost of that asset. Cost also may include transfers from equity of any gain or loss on qualifying cash flow hedges of foreign currency purchases of P, P & E.

Spare parts that are acquired as part of an equipment purchase and only to be used in connection with this specific equipment or purchased software that is integral to the functionality of the related equipment are capitalised and amortised as part of that equipment. In all other cases, spare parts are carried as inventory and recognised in the income statement as consumed. Where an item of P, P & E comprises major components having different useful lives, they are accounted for as separate items (major components) of P, P & E.

Returnable bottles and kegs in circulation are recorded within P, P & E and a corresponding liability is recorded in respect of the obligation to repay the customers' deposits. Deposits paid by customers for returnable items are reflected in the consolidated statement of financial position within current liabilities.

(ii) Leased assets

Leases in terms of which HEINEKEN assumes substantially all the risks and rewards of ownership are classified as finance leases. Upon initial recognition, P, P & E acquired by way of finance lease is measured at an amount equal to the lower of its fair value and the present value of the minimum lease payments at inception of the lease. Lease payments are apportioned between the outstanding liability and finance charges so as to achieve a constant periodic rate of interest on the remaining balance of the liability.

Other leases are operating leases and are not recognised in HEINEKEN's statement of financial position. Payments made under operating leases are charged to profit or loss on a straight-line basis over the term of the lease. When an operating lease is terminated before the lease period has expired, any payment required to be made to the lessor by way of penalty is recognised as an expense in the period in which termination takes place.

(iii) Subsequent expenditure

The cost of replacing a part of an item of P, P & E is recognised in the carrying amount of the item or recognised as a separate asset, as appropriate, if it is probable that the future economic benefits embodied within the part will flow to HEINEKEN and its cost can be measured reliably. The carrying amount of the replaced part is derecognised. The costs of the day-to-day servicing of P, P & E are recognised in profit or loss when incurred.

(iv) Depreciation

Depreciation is calculated over the depreciable amount, which is the cost of an asset, or other amount substituted for cost, less its residual value.

Land except for financial leases on land over the contractual period is not depreciated as it is deemed to have an infinite life. Depreciation on other P, P & E is charged to profit or loss on a straight-line basis over the estimated useful lives of items of P, P & E, and major components that are accounted for separately, since this most closely reflects the expected pattern of consumption of the future economic benefits embodied in the asset. Assets under construction are not depreciated. Leased assets are depreciated over the shorter of the lease term and their useful lives unless it is reasonably certain that HEINEKEN will obtain ownership by the end of the lease term. The estimated useful lives for the current and comparative years are as follows:

•	Buildings	30 – 40 years
•	Plant and equipment	10 – 30 years
•	Other fixed assets	3 – 10 vears

Where parts of an item of P, P & E have different useful lives, they are accounted for as separate items of P, P & E.

The depreciation methods and residual value as well as the useful lives are reassessed, and adjusted if appropriate, at each financial year-end.

3. Significant accounting policies continued

(v) Gains and losses on sale

Net gains on sale of items of P, P & E are presented in profit or loss as other income. Net losses on sale are included in depreciation. Net gains and losses are recognised in profit or loss when the significant risks and rewards of ownership have been transferred to the buyer, recovery of the consideration is probable, the associated costs can be estimated reliably, and there is no continuing management involvement with the P, P & E.

3. Significant accounting policies continued

(g) Intangible assets

(i) Goodwill

Goodwill arises on the acquisition of subsidiaries, associates and joint ventures and represents the excess of the cost of the acquisition over HEINEKEN's interest in net fair value of the net identifiable assets, liabilities and contingent liabilities of the acquiree.

Goodwill on acquisitions of subsidiaries is included in 'intangible assets'. Goodwill arising on the acquisition of associates and joint ventures is included in the carrying amount of the associates and joint ventures.

Goodwill is measured at cost less accumulated impairment losses (refer to accounting policy 3i(ii)). Goodwill is allocated to individual or groups of cash-generating units (CGUs) for the purpose of impairment testing and is tested annually for impairment. Negative goodwill is recognised directly in profit or loss as other income.

(ii) Brands

Brands acquired, separately or as part of a business combination, are capitalised if they meet the definition of an intangible asset and the recognition criteria are satisfied.

Strategic brands are well-known international/local brands with a strong market position and an established brand name. Strategic brands are amortised on an individual basis over the estimated useful life of the brand. Other brands are amortised on a portfolio basis per country.

(iii) Customer-related, contract-based intangibles and reacquired rights

Customer-related and contract-based intangibles are capitalised if they meet the definition of an intangible asset and the recognition criteria are satisfied. If the amounts are not material, these are included in the brand valuation. The relationship between brands and customer-related intangibles is carefully considered so that brands and customer-related intangibles are not both recognised on the basis of the same cash flows.

Reacquired rights are identifiable intangible assets recognised in an acquisition that represent the right an acquirer previously has granted to the acquiree to use one or more of the acquirer's recognised or unrecognised assets.

Customer-related and contract-based intangibles acquired as part of a business combination are valued at fair value. Customer-related and contract-based intangibles acquired separately are measured at cost.

Customer-related, contract-based intangibles and reacquired rights are amortised over the remaining useful life of the customer relationships or the period of the contractual arrangements.

(iv) Software, research and development and other intangible assets

Purchased software is measured at cost less accumulated amortisation (refer to (vi)) and impairment losses (refer to accounting policy 3i(ii)). Expenditure on internally developed software is capitalised when the expenditure qualifies as development activities, otherwise it is recognised in profit or loss when incurred.

Expenditure on research activities, undertaken with the prospect of gaining new technical knowledge and understanding, is recognised in profit or loss when incurred.

Development activities involve a plan or design for the production of new or substantially improved products, software and processes. Development expenditure is capitalised only if development costs can be measured reliably, the product or process is technically and commercially feasible, future economic benefits are probable, and HEINEKEN intends to and has sufficient resources to complete development and to use or sell the asset. The expenditure capitalised includes the cost of materials, direct labour and overhead costs that are directly attributable to preparing the asset for its intended use, and capitalised borrowing costs. Other development expenditure is recognised in profit or loss when incurred.

Capitalised development expenditure is measured at cost less accumulated amortisation (refer to (vi)) and accumulated impairment losses (refer to accounting policy 3i(ii)).

Other intangible assets that are acquired by HEINEKEN and have finite useful lives are measured at cost less accumulated amortisation (refer to (vi)) and impairment losses (refer to accounting policy 3i(ii)). Expenditure on internally generated goodwill and brands is recognised in profit or loss when incurred.

(v) Subsequent expenditure

Subsequent expenditure is capitalised only when it increases the future economic benefits embodied in the specific asset to which it relates. All other expenditure is expensed when incurred.

3. Significant accounting policies continued

(vi) Amortisation

Amortisation is calculated over the cost of the asset, or other amount substituted for cost, less its residual value. Intangible assets with a finite life are amortised on a straight-line basis over their estimated useful lives, other than goodwill, from the date they are available for use, since this most closely reflects the expected pattern of consumption of the future economic benefits embodied in the asset. The estimated useful lives are as follows:

•	Strategic brands	40 – 50 years
•	Other brands	15 – 25 years
•	Customer-related and contract-based intangibles	5 – 20 years
•	Reacquired rights	3 – 12 years
•	Software	3-7 years
•	Capitalised development costs	3 years

Amortisation methods, useful lives and residual values are reviewed at each reporting date and adjusted if appropriate.

(vii) Gains and losses on sale

Net gains on sale of intangible assets are presented in profit or loss as other income. Net losses on sale are included in amortisation. Net gains and losses are recognised in profit or loss when the significant risks and rewards of ownership have been transferred to the buyer, recovery of the consideration is probable, the associated costs can be estimated reliably, and there is no continuing management involvement with the intangible assets.

(h) Inventories

(i) General

Inventories are measured at the lower of cost and net realisable value. The cost of inventories is based on the weighted average cost formula, and includes expenditure incurred in acquiring the inventories, production or conversion costs and other costs incurred in bringing them to their existing location and condition. Net realisable value is the estimated selling price in the ordinary course of business, less the estimated costs of completion and selling expenses.

(ii) Finished products and work in progress

Finished products and work in progress are measured at manufacturing cost based on weighted averages and takes into account the production stage reached. Costs include an appropriate share of direct production overheads based on normal operating capacity.

(iii) Other inventories and spare parts

The cost of other inventories is based on weighted averages. Spare parts are valued at the lower of cost and net realisable value. Value reductions and usage of parts are charged to profit or loss. Spare parts that are acquired as part of an equipment purchase and only to be used in connection with this specific equipment are initially capitalised and depreciated as part of the equipment.

(i) Impairment

(i) Financial assets

A financial asset is assessed at each reporting date to determine whether there is any objective evidence that it is impaired. A financial asset is considered to be impaired if objective evidence indicates that one or more events have had a negative effect on the estimated future cash flows of that asset that can be estimated reliably.

Evidence of impairment may include indications that the debtors or a group of debtors are experiencing significant financial difficulty, default or delinquency in interest or principal payments, the probability that they will enter bankruptcy or other financial reorganisation, and where observable data indicates that there is a measurable decrease in the estimated future cash flows, such as changes in arrears or economic conditions that correlate with defaults.

An impairment loss in respect of a financial asset measured at amortised cost is calculated as the difference between its carrying amount and the present value of the estimated future cash flows discounted at the original effective interest rate. An impairment loss in respect of an available-for-sale financial asset is calculated by reference to its current fair value.

Individually significant financial assets are tested for impairment on an individual basis. The remaining financial assets are assessed collectively in groups that share similar credit risk characteristics.

All impairment losses are recognised in profit or loss. Any cumulative loss in respect of an available-for-sale financial asset recognised previously in other comprehensive income and presented in the fair value reserve in equity is transferred to profit or loss.

An impairment loss is reversed if the reversal can be related objectively to an event occurring after the impairment loss was recognised. For financial assets measured at amortised cost and available-for-sale financial assets that are debt securities, the reversal is recognised in profit or loss. For available-for-sale financial assets that are equity securities, the reversal is recognised in other comprehensive income.

(ii) Non-financial assets

The carrying amounts of HEINEKEN's non-financial assets, other than inventories (refer to accounting policy (h)) and deferred tax assets (refer to accounting policy(s)), are reviewed at each reporting date to determine whether there is any indication of impairment. If any such indication exists, the asset's recoverable amount is estimated. For goodwill and intangible assets that are not yet available for use, the recoverable amount is estimated each year at the same time.

3. Significant accounting policies continued

For the purpose of impairment testing, assets that cannot be tested individually are grouped together into the smallest group of assets that generates cash inflows from continuing use that are largely independent of the cash inflows of other assets or groups of assets (the cash-generating unit, 'CGU').

The recoverable amount of an asset or CGU is the higher of an asset's fair value less costs to sell and value in use. In assessing value in use, the estimated future cash flows are discounted to their present value using a pre-tax discount rate that reflects current market assessments of the time value of money and the risks specific to the asset or CGU.

For the purpose of impairment testing, goodwill acquired in a business combination is allocated to each of the acquirer's CGUs, or groups of CGUs expected to benefit from the synergies of the combination. Each unit or group of units to which the goodwill is allocated represents the lowest level within the entity at which the goodwill is monitored for internal management purposes. Goodwill is monitored on regional, sub-regional or country level depending on the characteristics of the acquisition, the synergies to be achieved and the level of integration.

An impairment loss is recognised in profit or loss if the carrying amount of an asset or its CGU exceeds its recoverable amount. Impairment losses recognised in respect of CGU are allocated first to reduce the carrying amount of any goodwill allocated to the units and then to reduce the carrying amounts of the other assets in the unit (group of units) on a pro rata basis. An impairment loss in respect of goodwill is not reversed. In respect of other assets, impairment losses recognised in prior periods are assessed at each reporting date for any indications that the loss has decreased or no longer exists. An impairment loss is reversed if there has been a change in the estimates used to determine the recoverable amount. An impairment loss is reversed only to the extent that the asset's carrying amount does not exceed the carrying amount that would have been determined, net of depreciation or amortisation, if no impairment loss had been recognised.

Goodwill that forms part of the carrying amount of an investment in an associate and joint venture is not recognised separately, and therefore is not tested for impairment separately. Instead, the entire amount of the investment in an associate and joint venture is tested for impairment as a single asset when there is objective evidence that the investment in an associate may be impaired.

(j) Non-current assets held for sale

Non-current assets, or disposal groups comprising assets and liabilities, that are expected to be recovered primarily through sale rather than through continuing use are classified as held for sale. Immediately before classification as held for sale, the assets, or components of a disposal group, are measured at the lower of their carrying amount and fair value less cost to sell. Any impairment loss on a disposal group is first allocated to goodwill, and then to remaining assets and liabilities on a pro rata basis, except that no loss is allocated to inventories, financial assets, deferred tax assets and employee defined benefit plan assets, which continue to be measured in accordance with HEINEKEN's accounting policies. Impairment losses on initial classification as held for sale and subsequent gains or losses on remeasurement are recognised in profit or loss. Gains are not recognised in excess of any cumulative impairment loss.

Intangible assets and P, P & E once classified as held for sale are not amortised or depreciated. In addition, equity accounting of equity-accounted investees ceases once classified as held for sale.

(k) Employee benefits

(i) Defined contribution plans

A defined contribution plan is a post-employment benefit plan (pension plan) under which HEINEKEN pays fixed contributions into a separate entity. HEINEKEN has no legal or constructive obligations to pay further contributions if the fund does not hold sufficient assets to pay all employees the benefits relating to employee service in the current and prior periods.

Obligations for contributions to defined contribution pension plans are recognised as an employee benefit expense in profit or loss in the periods during which services are rendered by employees. Prepaid contributions are recognised as an asset to the extent that a cash refund or a reduction in future payments is available. Contributions to a defined contribution plan that are due more than 12 months after the end of the period in which the employee renders the service are discounted to their present value.

(ii) Defined benefit plans

A defined benefit plan is a post-employment benefit plan (pension plan) that is not a defined contribution plan. Typically, defined benefit plans define an amount of pension benefit that an employee will receive on retirement, usually dependent on one or more factors such as age, years of service and compensation.

HEINEKEN's net obligation in respect of defined benefit pension plans is calculated separately for each plan by estimating the amount of future benefit that employees have earned in return for their service in the current and prior periods; that benefit is discounted to determine its present value. The fair value of any defined benefit plan assets is deducted. The discount rate is the yield at balance sheet date on AA-rated bonds that have maturity dates approximating to the terms of HEINEKEN's obligations and that are denominated in the same currency in which the benefits are expected to be paid.

The calculations are performed annually by qualified actuaries using the projected unit credit method. When the calculation results in a benefit to HEINEKEN, the recognised asset is limited to the present value of economic benefits available in the form of any future refunds from the plan or reductions in future contributions to the plan. In order to calculate the present value of economic benefits, consideration is given to any minimum funding requirements that apply to any plan in HEINEKEN. An economic benefit is available to HEINEKEN if it is realisable during the life of the plan, or on settlement of the plan liabilities.

3. Significant accounting policies continued

When the benefits of a plan are changed, the expense or benefit is recognised immediately in profit or loss.

HEINEKEN recognises all actuarial gains and losses arising from defined benefit plans immediately in other comprehensive income and all expenses related to defined benefit plans in personnel expenses and other net finance income and expenses in profit or loss.

(iii) Other long-term employee benefits

HEINEKEN's net obligation in respect of long-term employee benefits, other than pension plans, is the amount of future benefit that employees have earned in return for their service in the current and prior periods; that benefit is discounted to determine its present value, and the fair value of any related assets is deducted. The discount rate is the yield at balance sheet date on high-quality credit-rated bonds that have maturity dates approximating to the terms of HEINEKEN's obligations. The obligation is calculated using the projected unit credit method. Any actuarial gains and losses are recognised in other comprehensive income in the period in which they arise.

(iv) Termination benefits

Termination benefits are payable when employment is terminated by HEINEKEN before the normal retirement date, or whenever an employee accepts voluntary redundancy in exchange for these benefits.

Termination benefits are recognised as an expense when HEINEKEN is demonstrably committed to either terminating the employment of current employees according to a detailed formal plan without possibility of withdrawal, or providing termination benefits as a result of an offer made to encourage voluntary redundancy. Termination benefits for voluntary redundancies are recognised if HEINEKEN has made an offer encouraging voluntary redundancy, it is probable that the offer will be accepted, and the number of acceptances can be estimated reliably.

Benefits falling due more than 12 months after the balance sheet date are discounted to their present value.

(v) Share-based payment plan (LTV)

As from 1 January 2005, HEINEKEN established a share plan for the Executive Board and, as from 1 January 2006, HEINEKEN also established a share plan for senior management (refer to note 29).

The grant date fair value, adjusted for expected dividends, of the share rights granted is recognised as personnel expenses with a corresponding increase in equity (equity-settled) over the period that the employees become unconditionally entitled to the share rights. The costs of the share plan for both the Executive Board and senior management members are spread evenly over the performance period, during which vesting conditions are applicable subject to continued services. The total amount to be expensed is determined taking into consideration the expected forfeitures.

At each balance sheet date, HEINEKEN revises its estimates of the number of share rights that are expected to vest, for the 100 per cent internal performance conditions of the running share plans for the senior management members and the Executive Board. It recognises the impact of the revision of original estimates (only applicable for internal performance conditions, if any) in profit or loss, with a corresponding adjustment to equity.

(vi) Matching share entitlement

As from 21 April 2011, HEINEKEN established a matching share entitlement for the Executive Board. The grant date fair value of the matching shares is recognised as personnel expenses in the income statement as it is deemed an equity-settled share-based payment.

(vii) Short-term employee benefits

Short-term employee benefit obligations are measured on an undiscounted basis and are expensed as the related service is provided. A liability is recognised for the amount expected to be paid under short-term benefits if HEINEKEN has a present legal or constructive obligation to pay this amount as a result of past service provided by the employee and the obligation can be estimated reliably.

(l) Provisions

(i) General

A provision is recognised if, as a result of a past event, HEINEKEN has a present legal or constructive obligation that can be estimated reliably, and it is probable that an outflow of economic benefits will be required to settle the obligation. Provisions are measured at the present value of the expenditures expected to be required to settle the obligation using a pre-tax rate that reflects current market assessments of the time value of money and the risks specific to the obligation. The increase in the provision due to passage of time is recognised as part of net finance expenses.

(ii) Restructuring

A provision for restructuring is recognised when HEINEKEN has approved a detailed and formal restructuring plan, and the restructuring has either commenced or has been announced publicly. Future operating losses are not provided for. The provision includes the benefit commitments in connection with early retirement and redundancy schemes.

(iii) Onerous contracts

A provision for onerous contracts is recognised when the expected benefits to be derived by HEINEKEN from a contract are lower than the unavoidable cost of meeting its obligations under the contract. The provision is measured at the present value of the lower of the expected cost of terminating the contract and the expected net cost of continuing with the contract and taking into consideration any reasonably obtainable sub-leases. Before a provision is established, HEINEKEN recognises any impairment loss on the assets associated with that contract.

3. Significant accounting policies continued

(iv) Other

The other provisions, not being provisions for restructuring or onerous contracts, consist mainly of surety and guarantees, litigation and claims and environmental provisions.

(m) Loans and borrowings

Loans and borrowings are recognised initially at fair value, net of transaction costs incurred. Loans and borrowings are subsequently stated at amortised cost; any difference between the proceeds (net of transaction costs) and the redemption value is recognised in profit or loss over the period of the borrowings using the effective interest method. Loans and borrowings included in a fair value hedge are stated at fair value in respect of the risk being hedged.

Loans and borrowings for which HEINEKEN has an unconditional right to defer settlement of the liability for at least 12 months after the balance sheet date are classified as non-current liabilities.

(n) Revenue

(i) Products sold

Revenue from the sale of products in the ordinary course of business is measured at the fair value of the consideration received or receivable, net of sales tax, excise duties, returns, customer discounts and other sales-related discounts. Revenue from the sale of products is recognised in profit or loss when the amount of revenue can be measured reliably, the significant risks and rewards of ownership have been transferred to the buyer, recovery of the consideration is probable, the associated costs and possible return of products can be estimated reliably, and there is no continuing management involvement with the products.

If it is probable that discounts will be granted and the amount can be measured reliably, the discount is recognised as a reduction of revenue as the sales are recognised.

(ii) Other revenue

Other revenues are proceeds from royalties, rental income, pub management services and technical services to third parties, net of sales tax. Royalties are recognised in profit or loss on an accrual basis in accordance with the substance of the relevant agreement. Rental income, pub management services and technical services are recognised in profit or loss when the services have been delivered.

(o) Other income

Other income includes gains from sale of P, P & E, intangible assets and (interests in) subsidiaries, joint ventures and associates, net of sales tax. They are recognised in profit or loss when risks and rewards have been transferred to the buyer.

(p) Expenses

(i) Operating lease payments

Payments made under operating leases are recognised in profit or loss on a straight-line basis over the term of the lease. Lease incentives received are recognised in profit or loss as an integral part of the total lease expense, over the term of the lease.

(ii) Finance lease payments

Minimum lease payments under finance leases are apportioned between the finance expense and the reduction of the outstanding liability. The finance expense is allocated to each period during the lease term so as to produce a constant periodic rate of interest on the remaining balance of the liability. Contingent lease payments are accounted for by revising the minimum lease payments over the remaining term of the lease when the lease adjustment is confirmed.

(q) Government grants

Government grants are recognised at their fair value when it is reasonably assured that HEINEKEN will comply with the conditions attaching to them and the grants will be received.

Government grants relating to P, P & E are deducted from the carrying amount of the asset.

Government grants relating to costs are deferred and recognised in profit or loss over the period necessary to match them with the costs that they are intended to compensate.

(r) Interest income, interest expenses and other net finance income and expenses

Interest income and expenses are recognised as they accrue in profit or loss, using the effective interest method unless collectability is in doubt.

3. Significant accounting policies continued

Borrowing costs that are not directly attributable to the acquisition, construction or production of a qualifying asset are recognised in profit or loss using the effective interest method.

Other net finance income and expenses comprises dividend income, gains and losses on the disposal of available-for-sale investments, changes in the fair value of investments designated at fair value through profit or loss and held for trading investments, changes in fair value of hedging instruments that are recognised in profit or loss, unwinding of the discount on provisions, impairment losses recognised on investments and interest on the net defined benefit obligation. Dividend income is recognised in the income statement on the date that HEINEKEN's right to receive payment is established, which in the case of quoted securities is the ex-dividend date.

Foreign currency gains and losses are reported on a net basis in the other net finance income and expenses.

(s) Income tax

Income tax comprises current and deferred tax. Current tax and deferred tax are recognised in the income statement except to the extent that it relates to a business combination, or items recognised directly in equity, or in other comprehensive income.

(i) Current tax

Current tax is the expected income tax payable or receivable in respect of taxable income or loss for the year, using tax rates enacted or substantively enacted at the balance sheet date, and any adjustment to income tax payable in respect of previous years. Current tax payable also includes any tax liability arising from the declaration of dividends.

(ii) Deferred tax

Deferred tax is recognised in respect of temporary differences between the carrying amounts of assets and liabilities for financial reporting purposes and their tax bases.

Deferred tax is not recognised for:

- temporary differences on the initial recognition of assets or liabilities in a transaction that is not a business combination and that affects neither accounting nor taxable profit or loss
- temporary differences related to investments in subsidiaries, associates and jointly controlled entities to the extent that the Company is able to control the timing of the reversal of the temporary differences and it is probable that they will not reverse in the foreseeable future
- taxable temporary differences arising on the initial recognition of goodwill.

The measurement of deferred tax assets and liabilities reflects the tax consequences that would follow the manner in which the Company expects, at the end of the reporting period, to recover or settle the carrying amount of its assets and liabilities.

Deferred tax is determined using tax rates (and laws) that have been enacted or substantively enacted at the balance sheet date and are expected to apply when the related deferred tax asset is realised or the deferred tax liability is settled.

Deferred tax assets and liabilities are offset if there is a legally enforceable right to offset current tax liabilities and assets, and they relate to income taxes levied by the same tax authority on the same taxable entity, or on different taxable entities which intend either to settle current tax liabilities and assets on a net basis or to realise the assets and settle the liabilities simultaneously.

A deferred tax asset is recognised for unused tax losses, tax credits and deductible temporary differences, to the extent that it is probable that future taxable profits will be available against which they can be utilised. Deferred tax assets are reviewed at each balance sheet date and are reduced to the extent that it is no longer probable that the related tax benefit will be realised.

(iii) Uncertain tax positions

In determining the amount of current and deferred income tax, the Company takes into account the impact of uncertain income tax positions and whether additional taxes and interest may be due. This assessment relies on estimates and assumptions and may involve a series of judgements about future events. New information may become available that causes the Company to change its judgement regarding the adequacy of existing tax liabilities; such changes to tax liabilities will impact the income tax expense in the period that such a determination is made.

(t) Discontinued operations

A discontinued operation is a component of HEINEKEN's business that represents a separate major line of business or geographical area of operations that has been disposed of or is held for sale or distribution, or is a subsidiary acquired exclusively with a view to resale. Classification as a discontinued operation occurs upon disposal or when the operation meets the criteria to be classified as held for sale, if earlier. When an operation is classified as a discontinued operation, the comparative statement of comprehensive income is re-presented as if the operation had been discontinued from the start of the comparative year.

(u) Earnings per share

HEINEKEN presents basic and diluted earnings per share (EPS) data for its ordinary shares. Basic EPS is calculated by dividing the profit or loss attributable to ordinary shareholders of the Company by the weighted average number of ordinary shares outstanding during the year, adjusted for the weighted average number of own shares purchased in the year. Diluted EPS is determined by dividing the profit or loss attributable to ordinary shareholders by the weighted average number of ordinary shares outstanding, adjusted for the weighted average number of own shares purchased in the year and for the effects of all dilutive potential ordinary shares which comprise share rights granted to employees.

3. Significant accounting policies continued

(v) Cash flow statement

The cash flow statement is prepared using the indirect method. Changes in balance sheet items that have not resulted in cash flows such as translation differences, fair value changes, equity-settled share-based payments and other non-cash items have been eliminated for the purpose of preparing this statement. Assets and liabilities acquired as part of a business combination are included in investing activities (net of cash acquired). Dividends paid to ordinary shareholders are included in financing activities. Dividends received are classified as operating activities. Interest paid is also included in operating activities.

3. Significant accounting policies continued

(w) Operating segments

Operating segments are reported in a manner consistent with the internal reporting provided to the Executive Board, which is considered to be HEINEKEN's chief operating decision-maker. An operating segment is a component of HEINEKEN that engages in business activities from which it may earn revenues and incur expenses, including revenues and expenses that relate to transactions with any of HEINEKEN's other components. All operating segments' operating results are reviewed regularly by the Executive Board to make decisions about resources to be allocated to the segment and to assess its performance, and for which discrete financial information is available.

Inter-segment transfers or transactions are entered into under the normal commercial terms and conditions that would also be available to unrelated third parties.

Segment results, assets and liabilities that are reported to the Executive Board include items directly attributable to a segment as well as those that can be allocated on a reasonable basis. Unallocated result items comprise net finance expenses and income tax expenses. Unallocated assets comprise current other investments and cash call deposits.

Segment capital expenditure is the total cost incurred during the period to acquire P, P & E, and intangible assets other than goodwill.

(x) Emission rights

Emission rights are related to the emission of CO2, which relates to the production of energy. These rights are freely tradable. Bought emission rights and liabilities due to production of CO2 are measured at cost, including any directly attributable expenditure. Emission rights received for free are also recorded at cost, i.e. with a zero value.

(y) Recently issued IFRS

New relevant standards and interpretations not yet adopted. A number of new standards and amendments to standards are effective for annual periods beginning after 1 January 2014, which HEINEKEN has not applied in preparing these consolidated financial statements.

IFRS 9, published in July 2014, replaces existing guidance in IAS 39 Financial Instruments: Recognition and Measurement. IFRS 9 includes revised guidance on classification and measurement of financial instruments, including a new expected credit loss model for calculating impairment on financial assets, and new general hedge accounting requirements. It also carries forward the guidance on recognition and derecognition of financial instruments from IAS 39. IFRS 9 is effective for annual reporting periods beginning on or after 1 January 2018 with early adoption permitted. HEINEKEN is assessing the potential impact on its consolidated financial statements resulting from the application of IFRS 9.

IFRS 15 establishes a comprehensive framework for determining whether, how much and when revenue is recognised. It replaces existing revenue recognition guidance, including IAS 18 Revenue, IAS 11 Construction Contracts and IFRIC 13 Customer Loyalty Programmes. IFRS 15 is effective on or after 1 January 2017, with early adoption permitted. HEINEKEN is assessing the potential impact on its consolidated financial statements resulting from the application of IFRS 15.

The following new or amended standards are not expected to have a significant impact of HEINEKEN consolidated financial statements:

- Bearer Plants (amendments to IAS 16 and IAS 41)
- IFRS 14 Regulatory Deferral Accounts
- Accounting for Acquisitions of Interests in Joint Operations (amendments to IFRS 11)
- · Classification of Acceptable Methods of Depreciation and Amortisation (amendments to IAS 16 and IAS 38)
- Defined Benefit Plans: Employee Contributions (amendments to IAS 19)
- Annual Improvements to IFRSs 2010-2012 Cycle
- Annual Improvements to IFRSs 2011-2013 Cycle

4. Determination of fair values

General

A number of HEINEKEN's accounting policies and disclosures require the determination of fair value, for both financial and non-financial assets and liabilities. Fair values have been determined for measurement and/or disclosure purposes based on the following methods. When applicable, further information about the assumptions made in determining fair values or for the purpose of impairment testing is disclosed in the notes specific to that asset or liability.

Fair value as a result of business combinations

(i) Property, plant and equipment

The fair value of P, P & E recognised as a result of a business combination is based on quoted market prices for similar items when available and replacement cost when appropriate.

(ii) Intangible assets

The fair value of brands acquired in a business combination is based on the 'relief of royalty' method or determined using the multi-period excess earnings method. The fair value of customer relationships acquired in a business combination is determined using the multi-period excess earnings method, whereby the subject asset is valued after deducting a fair return on all other assets that are part of creating the related cash flows. The fair value of reacquired rights and other intangible assets is based on the discounted cash flows expected to be derived from the use and eventual sale of the assets.

(iii) Inventories

The fair value of inventories acquired in a business combination is determined based on its estimated selling price in the ordinary course of business less the estimated costs of completion and sale, and a reasonable profit margin based on the effort required to complete and sell the inventories.

(iv) Trade and other receivables

The fair value of trade and other receivables is estimated at the present value of future cash flows, discounted at the market rate of interest at the reporting date. This fair value is determined for disclosure purposes or when acquired in a business combination.

Fair value from normal business

(i) Investments in equity and debt securities

The fair value of financial assets at fair value through profit or loss, held-to-maturity investments and available-for-sale financial assets is determined by reference to their quoted closing bid price at the reporting date or, if unquoted, determined using an appropriate valuation technique. The fair value of held-to-maturity investments is determined for disclosure purposes only. In case the quoted price does not exist at the date of exchange or in case the quoted price exists at the date of exchange but was not used as the cost, the investments are valued indirectly based on discounted cash flow models.

(ii) Derivative financial instruments

The fair value of derivative financial instruments is based on their listed market price, if available. If a listed market price is not available, fair value is in general estimated by discounting the difference between the cash flows based on contractual price and the cash flows based on current price for the residual maturity of the contact using observable interest yield curves, basis spread and foreign exchange rates.

Fair values include the instrument's credit risk and adjustments to take account of the credit risk of the HEINEKEN entity and counterparty when appropriate.

(iii) Non-derivative financial instruments

Fair value, which is determined for disclosure purposes or when fair value hedge accounting is applied, is calculated based on the present value of future principal and interest cash flows, discounted at the market rate of interest at the reporting date. For finance leases, the market rate of interest is determined by reference to similar lease agreements.

Fair values include the instrument's credit risk and adjustments to take account of the credit risk of the HEINEKEN entity and counterparty when appropriate.

5. Operating segments

HEINEKEN distinguishes the following six reportable segments:

- Western Europe
- Central and Eastern Europe
- · The Americas
- Africa Middle East
- Asia Pacific
- · Head Office and Other/eliminations.

The first five reportable segments as stated above are HEINEKEN's business regions. These business regions are each managed separately by a Regional President. The Regional President is directly accountable for the functioning of the segment's assets, liabilities and results of the region and reports regularly to the Executive Board (the chief operating decision-maker) to discuss operating activities, regional forecasts and regional results. The Head Office operating segment falls directly under the responsibility of the Executive Board. For each of the six reportable segments, the Executive Board reviews internal management reports on a monthly basis.

Information regarding the results of each reportable segment is included in the table on the next page. Performance is measured based on EBIT (beia), as included in the internal management reports that are reviewed by the Executive Board. EBIT (beia) is defined as earnings before interest and taxes and net finance expenses, before exceptional items and amortisation of acquisition-related intangibles. Exceptional items are defined as items of income and expense of such size, nature or incidence, that in the view of management their disclosure is relevant to explain the performance of HEINEKEN for the period. EBIT and EBIT (beia) are not financial measures calculated in accordance with IFRS. EBIT (beia) is used to measure performance as management believes that this measurement is the most relevant in evaluating the results of these segments.

HEINEKEN has multiple distribution models to deliver goods to end customers. There is no reliance on major clients. Deliveries to end consumers are done in some countries via own wholesalers or own pubs, in other markets directly and in some others via third parties. As such, distribution models are country-specific and diverse across HEINEKEN. In addition, these various distribution models are not centrally managed or monitored. Consequently, the Executive Board is not allocating resources and assessing the performance based on business type information and therefore no segment information is provided on business type.

Inter-segment pricing is determined on an arm's length basis. As net finance expenses and income tax expenses are monitored on a consolidated level (and not on an individual regional basis) and regional presidents are not accountable for that, net finance expenses and income tax expenses are not provided for the operating segments.

5. Operating segments continued

Information about reportable segments

		Western Europe			Central and Eastern Europe			The Americas		
In millions of EUR	Note	2014	2013	2012	2014	2013	2012	2014	2013	2012
Revenue										
Third party revenue ¹		6,765	6,800	7,140	2,853	3,082	3,255	4,626	4,486	4,507
Interregional revenue		713	656	645	15	15	25	5	9	16
Total revenue		7,478	7,456	7,785	2,868	3,097	3,280	4,631	4,495	4,523
Other income	8	16	50	13	60	119	9	7	56	2
Results from operating activities		781	737	723	287	231	320	660	681	593
Net finance expenses	12									
Share of profit of associates and joint ventures and impairments thereof	16	_	2	1	33	15	24	60	70	81
Income tax expense	13									
Profit										
Attributable to:										
Equity holders of the Company (net profit) Non-controlling interests										
3										
EBIT reconciliation		704	700	50.4	220	2.46	244	500	554	67.4
EBIT ² Fia ²		781 71	739 115	724 224	320	246 60	344 12	720 121	751 39	674 86
EBIT (beia) ²	27	852	854	948	(27)	306	356	841	790	760
	21	032	054	940	293	300	330	041	/90	/00
Beer volumes (in million hectolitres)			10.00.1	44.000	40.040	44.004	42.000	=0.040	E4 000	ED 404
Consolidated beer volume ²		42,454	42,224	44,288	42,319	44,261	47,269	53,210	51,209	53,124
Attributable share of joint ventures and associates volume ² Group beer volume ²		<u> </u>	42,224	44,288	3,712 46,031	3,743 48,004	3,735 51,004	3,775 56,985	3,717 54,926	3,785 56,909
Current segment assets		2,467	2,036	2,007	892	982	1,082	1,668	1,236	1,193
Non-current segment assets		7,370	7,262	8,015	3,045	3,128	3,423	5,382	5,193	5,649
Investment in associates and joint ventures		25	43	22	276	194	196	792	823	835
Total segment assets Unallocated assets		9,862	9,341	10,044	4,213	4,304	4,701	7,842	7,252	7,677
Total assets										
		4.004				4.040	4.045		4.00=	4.050
Segment liabilities Unallocated liabilities		4,291	3,571	4,121	1,275	1,242	1,347	1,195	1,027	1,072
Total equity										
Total equity Total equity and liabilities										
• •										
Purchase of P, P & E	14	345	264	260	201	191	197	291	261	250
Acquisition of goodwill Purchases of intangible assets	15 15	_ 8	9 24	7 26	100 5	— 6	— 12	 13	— 12	36 14
Depreciation of P, P & E	14	(325)	(329)	(344)	(213)	(235)	(247)	(219)	(211)	(201)
(Impairment) and reversal of impairment of P, P & E	14	(323)	(329)	(36)	(213)	(233)	15	(219)	(1)	(17)
Amortisation intangible assets	15	(42)	(65)	(86)	(18)	(17)	(16)	(92)	(97)	(103)
(Impairment) and reversal of impairment of intangible assets	15	(4 2)	(17)	(7)	(10) —	(99)	(10) —			
r	-3		(-/)	(1)		(55)				

5. Operating segments continued

								He	ead Office	&			
			Africa						Other/				
		1	Middle East	<u>:</u>		Asia Pacific	<u>:</u>	E	Elimination	IS	(Consolidated	
In millions of EUR	Note	2014	2013	2012	2014	2013	2012	2014	2013	2012	2014	2013	2012
Revenue													
Third party revenue ¹		2,643	2,554	2,639	2,087	2,036	527	283	245	315	19,257	19,203	18,383
Interregional revenue		_	_	_	1	1	_	(734)	(681)	(686)	_	_	_
Total revenue		2,643	2,554	2,639	2,088	2,037	527	(451)	(436)	(371)	19,257	19,203	18,383
Other income	8	10	1				1,486	_			93	226	1,510
Results from operating activities		606	606	616	407	376	1,546	39	(77)	(101)	2,780	2,554	3,697
Net finance expenses	12						,		()	(')	(488)	(593)	(321)
Share of profit of associates and joint ventures and impairments											` /		
thereof	16	28	37	1	29	26	109	(2)	(4)	(3)	148	146	213
Income tax expense	13							` ′		. ,	(732)	(520)	(515)
Profit											1,708	1,587	3,074
Attributable to:													
Equity holders of the Company (net profit)											1,516	1,364	2,914
Non-controlling interests											192	223	160
											1,708	1,587	3,074
EBIT reconciliation													
EBIT ²		634	643	617	436	402	1,655	37	(81)	(104)	2,928	2,700	3,910
Eia ²		49	2	38	146	163	(1,388)	(20)	12	36	340	391	(992)
EBIT (beia) ²	27	683	645	655	582	565	267	17	(69)	(68)	3,268	3,091	2,918
Beer volumes (in million hectolitres)													
Consolidated beer volume ²		25,003	23,281	23,289	18,296	17,347	3,742			_	181,282	178,322	171,712
Attributable share of joint ventures and associates volume ²		4,282	4,119	4,200	5,748	5,345	13,202		_		17,517	16,924	24,922
Group beer volume ²								_	_	_	198,799	195,246	196,634
•		29,285	27,400	27,489	24,044	22,692	16,944	_		_			
Current segment assets		1,162	939	959	752	757	913	(868)	(475)	(629)	6,073	5,475	5,525
Non-current segment assets		2,527	2,216	2,073	6,881	6,254	7,166	845	1,400	1,619	26,050	25,453	27,945
Investment in associates and joint ventures		253	238	281	621	476	534	66	109	82	2,033	1,883	1,950
Total segment assets		3,942	3,393	3,313	8,254	7,487	8,613	43	1,034	1,072	34,156	32,811	35,420
Unallocated assets											674	526	560
Total assets								_			34,830	33,337	35,980
Segment liabilities		972	853	760	600	449	513	421	319	238	8,754	7,461	8,051
Unallocated liabilities											12,624	13,520	15,124
Total equity											13,452	12,356	12,805
Total equity and liabilities											34,830	33,337	35,980
Purchase of P. P & E	14	425	461	395	243	142	20	14	50	48	1,519	1,369	1,170
Acquisition of goodwill	15	_	_	_	_	_	2,720	_	_	480	100	9	3,243
Purchases of intangible assets	15	2	2	2	1	5	_	28	28	24	57	77	78
Depreciation of P, P & E	14	(213)	(183)	(176)	(83)	(80)	(11)	(27)	(35)	(38)	(1,080)	(1,073)	(1,017)
(Impairment) and reversal of impairment of P, P & E	14	(3)	_	(8)	(2)	2	′		(1)	2	(8)	(16)	(44)
Amortisation intangible assets	15	(6)	(6)	(6)	(148)	(179)	(24)	(25)	(12)	(12)	(331)	(376)	(247)
(Impairment) and reversal of impairment of intangible assets	15	(18)			`— ´		<u> </u>		<u> </u>		(18)	(116)	(7)

Includes other revenue of EUR377 million in 2014, EUR375 million in 2013 and EUR433 million in 2012.

For definition see 'Glossary'. Note that these are non-GAAP measures and therefore unaudited.

6. Acquisitions and disposals of subsidiaries and non-controlling interests

Accounting for the acquisition of Zagorka

On 27 October 2014, HEINEKEN acquired a 98.86 per cent direct stake in Zagorka AD from Brewmasters Holdings. Prior to the transaction, HEINEKEN did not have control over the entity as it owned an indirect stake of 49.43 per cent through Brewmasters Holdings, of which HEINEKEN owns 50 per cent.

The Previously Held Equity Interest (PHEI) in the acquired business is accounted for at fair value as per the acquisition date. The fair value of the PHEI compared to HEINEKEN's carrying amount results in a non-cash gain of EUR51 million, recognised in other income.

Non-controlling interests are measured based on the proportional interest in the recognised assets and liabilities of the acquired business. HEINEKEN recognised EUR0.4 million in respect of a 1.14 per cent non-controlling interest.

The following table summarises the major classes of assets acquired and liabilities assumed as of the acquisition date. Provisional goodwill is recognised in Bulgarian lev and has been allocated to the CEE region since that is the level at which the goodwill will be monitored. Goodwill includes synergies, namely related to cost synergies within sales and distribution, workforce and relationships with suppliers.

In millions of EUR ¹	
Property, plant and equipment	39
Intangible assets	15
Inventories	4
Trade and other receivables	3
Assets acquired	61
Loans and borrowings, current	5
Bank overdraft	5
Deferred tax liabilities	2
Trade and other current liabilities	14
Liabilities assumed	26
Total net identifiable assets	26 35
	-
In millions of EUR ¹	
Consideration transferred ²	77
Fair value of previously held equity interest in the acquiree	58
Non-controlling interests	_
Net identifiable assets acquired	(35)
Goodwill acquisition (provisional)	100

¹ Amounts were converted to Euros at the rate of EUR/BGN1.96 for the statement of financial position.

Acquisition-related costs of EUR0.1 million have been recognised in the income statement for the period ended 31 December 2014.

In accordance with IFRS 3R, the amounts recorded for the transaction are provisional and are subject to adjustments during the measurement period if new information is obtained about facts and circumstances that existed as of the acquisition date and, if known, would have affected the measurement of the amounts recognised as of that date.

Acquisitions of non-controlling interests

In 2014, HEINEKEN acquired various stakes from minority interest holders. As a result, equity attributable to equity holders of HEINEKEN decreased by EUR181 million. This mainly relates to our Asia Pacific region.

Disposals

Disposal of 80 per cent of Brasserie Lorraine in Martinique

On 10 September 2014, HEINEKEN sold a majority stake of 80 per cent of Brasserie Lorraine to Antilles Glaces. HEINEKEN retains a 20 per cent shareholding in Brasserie Lorraine. A EUR1 million pre-tax book gain on the disposal was recorded in other income.

This amount only reflects the consideration transferred for the stake not yet owned by HEINEKEN.

7. Assets and liabilities (or disposal groups) classified as held for sale

The assets and liabilities below are classified as held for sale following the commitment of HEINEKEN to a plan to sell these assets and liabilities and mainly relate to HEINEKEN's packaging business EMPAQUE in Mexico. On 1 September 2014, HEINEKEN announced that a binding agreement was signed for the sale of EMPAQUE to Crown Holdings Inc. The transaction is expected to close in the first quarter of 2015. Empaque is included in reportable segment Head Office and Other/Eliminations in note 5. Efforts to sell the other assets and liabilities classified as held for sale have also commenced and are expected to be completed during 2015.

A forward exchange contract was entered into to hedge the expected US dollar proceeds to Euro. Upon rollover of the forward contract in December 2014, a EUR33 million settlement payment was made. This is presented on the line 'Disposal of subsidiaries, net of cash disposed of' in the consolidated statement of cash flows and included in the hedge reserve until the consideration is received.

Assets and liabilities classified as held for sale

In millions of EUR	2014	2013
Current assets	96	2013 19
Property, plant and equipment	236	18
Intangible assets	332	_
Other non-current assets	24	_
Current liabilities	(103)	(10)
Non-current liabilities	(75)	(1)
	510	26

8. Other income

In millions of EUR_	2014	2013	2012
Gain on sale of property, plant and equipment	41	87	22
Gain on sale of intangible assets	_		2
Gain on sale of subsidiaries, joint ventures and associates	52	139	1,486
	93	226	1,510

Included in other income is the gain of HEINEKEN's PHEI in Zagorka, amounting to EUR51 million (refer to note 6). In 2013 HEINEKEN disposed various subsidiaries and associates (i.e. Oy Hartwall Ab, Efes Kazakhstan JSC FE, Jiangsu Dafuhao Breweries Co. Ltd, Pago International GmbH and Shanghai Asia Pacific Brewery Company) and realised a gain of EUR47 million as a result of share issuance in Compania Cervecerias Unidas S.A. Other income in 2012 comprises the fair value gain of HEINEKEN's previously held equity interest in APB amounting to EUR1,486 million.

9. Raw materials, consumables and services

In millions of EUR_	2014	2013	2012
Raw materials	1,782	1,868	1,892
Non-returnable packaging	2,551	2,502	2,376
Goods for resale	1,495	1,551	1,616
Inventory movements	(15)	2	(85)
Marketing and selling expenses	2,447	2,418	2,250
Transport expenses	1,050	1,031	1,029
Energy and water	548	564	562
Repair and maintenance	458	482	458
Other expenses	1,737	1,768	1,751
	12,053	12,186	11,849

Other expenses mainly include rentals of EUR291 million (2013: EUR282 million, 2012: EUR264 million), consultant expenses of EUR179 million (2013: EUR166 million, 2012: EUR191 million), telecom and office automation of EUR199 million (2013: EUR183 million, 2012: EUR179 million), distribution expenses of EUR122 million (2013: EUR128 million, 2012: EUR 128 million), travel expenses of EUR143 million (2013: EUR155 million, 2012: EUR155 million) and other taxes of EUR124 million (2013: EUR129 million, 2012: EUR124 million).

10. Personnel expenses

Note	2014	2013	2012
	2,107	2,125	2,078
	337	346	352
	42	41	39
28	(31)	41	22
	8	11	11
29	48	10	12
	569	534	517
	3,080	3,108	3,031
	28	2,107 337 42 28 (31) 8 29 48 569	2,107 2,125 337 346 42 41 28 (31) 41 8 11 29 48 10 569 534 3,080 3,108

In other personnel expenses, restructuring costs are included for an amount of EUR101 million (2013: EUR80 million, 2012: EUR35 million). In 2014, these costs are primarily related to the restructuring of operations in Spain, the United Kingdom, Poland and Nigeria.

The average number of full-time equivalent (FTE) employees during the year was:

	2014	2013	2012
The Netherlands	3,897	4,054	4,053
Other Western Europe	13,137	13,924	14,410
Central and Eastern Europe	14,839	15,946	16,835
The Americas	22,610	23,951	25,035
Africa Middle East	12,975	14,062	14,604
Asia Pacific	8,678	8,996	1,254
	76,136	80,933	76,191

11. Amortisation, depreciation and impairments

In millions of EUR_	Note	2014	2013	2012
Property, plant and equipment	14	1,088	1,089	1,061
Intangible assets	15	349	492	254
Impairment on available-for-sale assets		_	_	1
		1,437	1,581	1,316

12. Net finance income and expense

Recognised in profit or loss

In millions of EUR	2014	2013	2012
Interest income	48	47	62
Interest expenses	(457)	(579)	(551)
Dividend income from available-for-sale investments	10	15	25
Net gain/(loss) on disposal of available-for-sale investments	_	_	192
Net change in fair value of derivatives	173	16	(7)
Net foreign exchange gain/(loss)	(205)	(31)	15
Unwinding discount on provisions	(5)	(5)	(7)
Interest on the net defined benefit obligation	(49)	(56)	(51)
Other	(3)	_	1
Other net finance income/(expenses)	(79)	(61)	168
Net finance income/(expenses)	(488)	(593)	(321)

The net gain on disposal of available-for-sale-investments for the year ended 31 December 2012 mainly related to the sale of our minority shareholding in Cervecería Nacional Dominicana S.A. in the Dominican Republic and to the revaluation of HEINEKEN's existing interest in the acquisition of Brasserie d'Haiti.

13. Income tax expense

Recognised in profit or loss

In millions of EUR	2014	2013	2012
Current tax expense			
Current year	666	740	639
Under/(over) provided in prior years	(9)	13	(6)
	657	753	633
Deferred tax expense			
Origination and reversal of temporary differences	21	(173)	(100)
Previously unrecognised deductible temporary differences	(5)	_	(28)
Changes in tax rate	10	(32)	4
Utilisation/(benefit) of tax losses recognised	32	(13)	(6)
Under/(over) provided in prior years	17	(15)	12
	75	(233)	(118)
Total income tax expense in profit or loss	732	520	515
Reconciliation of the effective tax rate			
reconciliation of the effective tax rule			
In millions of EUR	2014	2013	2012
Profit before income tax	2,440	2,107	3,589
Share of net profit of associates and joint ventures and impairments thereof	(148)	(146)	(213)
Profit before income tax excluding share of profit of associates and joint ventures (including impairments thereof)	2,292	1.961	3,376

13. Income tax expense continued

	%	2014	%	2013	%	2012
Income tax using the Company's domestic tax rate	25.0	573	25.0	490	25.0	845
Effect of tax rates in foreign jurisdictions	3.8	87	4.1	79	1.9	63
Effect of non-deductible expenses	2.7	61	4.6	90	1.9	64
Effect of tax incentives and exempt income	(4.0)	(93)	(8.3)	(162)	(14.0)	(472)
Recognition of previously unrecognised temporary differences	(0.2)	(5)	_	_	(8.0)	(28)
Utilisation or recognition of previously unrecognised tax losses	(0.1)	(3)	(0.6)	(11)	(0.5)	(17)
Unrecognised current year tax losses	0.7	17	1.3	26	0.8	25
Effect of changes in tax rate	0.4	10	(1.6)	(32)	0.1	4
Withholding taxes	2.6	60	2.1	42	0.8	27
Under/(over) provided in prior years	0.3	8	(0.1)	(2)	0.2	6
Other reconciling items	0.7	17	_	_	(0.1)	(2)
	31.9	732	26.5	520	15.3	515

The reported tax rate 2014 includes two substantial one-off items. The write-off of a deferred tax asset (EUR105 million) following an agreement with tax authorities limiting its recoverability. In addition, non-recognised losses were offset against a non-current income tax liability, acquired as part of a prior acquisition, leading to a tax benefit (EUR85 million). The reported rate 2013 included a one-off tax item with a positive impact (EUR46 million) regarding the remeasurement of a deferred tax position following a tax rate change. In 2012, the tax exempt revaluation of HEINEKEN's PHEI in APIPL/APB resulted in a lower reported effective tax rate.

Income tax recognised in other comprehensive income

In millions of EUR_	Note	2014	2013	2012
Changes in fair value		3	10	2012 (24)
Changes in hedging reserve		11	(2)	(18)
Changes in translation reserve		108	(43)	(22)
Changes as a result of actuarial gains and losses		96	(66)	113
Other		_	(1)	
	24	218	(102)	49

14. Property, plant and equipment

In millions of EUR	Note	Land and buildings	Plant and equipment	Other fixed assets	Under construction	Total
Cost		<u>,</u>	<u> </u>			
Balance as at 1 January 2013		5,267	6,927	4,494	526	17,214
Changes in consolidation		(204)	(138)	(28)	12	(358)
Purchases		60	162	375	772	1,369
Transfer of completed projects under construction		77	288	202	(567)	_
Transfer (to)/from assets classified as held for sale		(24)	(25)	(5)	_	(54)
Disposals		(90)	(86)	(290)	_	(466)
Effect of hyperinflation		_	2	1	_	3
Effect of movements in exchange rates		(152)	(225)	(133)	(38)	(548)
Balance as at 31 December 2013		4,934	6,905	4,616	705	17,160
Balance as at 1 January 2014		4,934	6,905	4,616	705	17,160
Changes in consolidation		9	2	1		12
Purchases		83	279	471	686	1,519
Transfer of completed projects under construction		91	383	149	(623)	
Transfer (to)/from assets classified as held for sale		(72)	(175)	7	(4)	(244)
Disposals		(93)	(90)	(234)	(1)	(418)
Effect of movements in exchange rates		37	1	41	30	109
Balance as at 31 December 2014		4,989	7,305	5,051	793	18,138
Depreciation and impairment losses						
Balance as at 1 January 2013		(1,753)	(3,678)	(2,939)	_	(8,370)
Changes in consolidation		17	59	40	_	116
Depreciation charge for the year	11	(163)	(416)	(494)	_	(1,073)
Impairment losses	11	(3)	(15)	(5)	_	(23)
Reversal impairment losses	11	1	2	4		7
Transfer to/(from) assets classified as held for sale		7	16	3	_	26
Disposals		70	119	229		418
Effect of movements in exchange rates		35	86	72	_	193
Balance as at 31 December 2013		(1,789)	(3,827)	(3,090)		(8,706)
Balance as at 1 January 2014		(1,789)	(3,827)	(3,090)		(8,706)
Changes in consolidation		4	11	3	_	18
Depreciation charge for the year	11	(154)	(415)	(511)	_	(1,080)
Impairment losses	11	(5)	(3)		_	(8)
Transfer to/(from) assets classified as held for sale		2	42	(8)	_	36
Disposals		30	79	210	_	319
Effect of movements in exchange rates		6	14	(19)	_	1
Balance as at 31 December 2014		(1,906)	(4,099)	(3,415)		(9,420)
Carrying amount						

As at 1 January 2013	3,514	3,249	1,555	526	8,844
As at 31 December 2013	3,145	3,078	1,526	705	8,454
As at 1 January 2014	3,145	3,078	1,526	705	8,454
As at 31 December 2014	3,083	3,206	1,636	793	8,718

14. Property, plant and equipment continued

Impairment losses

In 2014, a total impairment loss of EUR8 million (2013: EUR23 million, 2012: EUR65 million) was charged to profit or loss.

Financial lease assets

HEINEKEN leases P, P & E under a number of finance lease agreements. At 31 December 2014, the net carrying amount of leased P, P & E was EUR15 million (2013: EUR9 million). During the year, HEINEKEN acquired leased assets of EUR1 million (2013: EUR13 million).

Security to authorities

Certain P, P & E amounting to EUR91 million (2013: EUR122 million) has been pledged to the authorities in a number of countries as security for the payment of taxes, particularly import and excise duties on beers, non-alcoholic beverages and spirits. This mainly relates to the Netherlands and Brazil.

Property, plant and equipment under construction

P, P & E under construction mainly relates to expansion of the brewing capacity in various countries.

Capitalised borrowing costs

During 2014, borrowing costs amounting to EUR5 million have been capitalised (2013: EUR8 million).

15. Intangible assets

In millions of EUR No	ote (<u>Goodwill</u>	Brands	Customer- related intangibles	Contract- based intangibles	Software, research and development and other	Total
Cost							
Balance as at 1 January 2013		11,040	4,332	2,304	780	502	18,958
Changes in consolidation		(167)	(153)	(46)	(1)	(9)	(376)
Purchased/internally developed		_	_		(7)	84	77
Disposals		_	—	_	(4)	(38)	(42)
Transfers to assets held for sale		_	_	_		(1)	(1)
Effect of movements in exchange rates		(466)	(328)	(148)	(88)	(32)	(1,062)
Balance as at 31 December 2013	=	10,407	3,851	2,110	680	506	17,554
Balance as at 1 January 2014		10,407	3,851	2,110	680	506	17,554
Changes in consolidation and other transfers		98	15	17	30	(47)	113
Purchased/internally developed		_	_	1	_	56	57
Disposals		_	(2)	_	_	(2)	(4)
Transfers to assets held for sale		(259)	_	(85)	_	_	(344)
Effect of movements in exchange rates		557	208	131	63	1	960
Balance as at 31 December 2014	=	10,803	4,072	2,174	773	514	18,336
Amortisation and impairment losses							
Balance as at 1 January 2013		(297)	(289)	(382)	(23)	(279)	(1,270)
Changes in consolidation			22	27		7	56
Amortisation charge for the year 1	l1	_	(101)	(176)	(62)	(37)	(376)
Impairment losses 1	1	(94)	(5)			(17)	(116)
Disposals		_	_	_	4	30	34
Transfers to assets held for sale						1	1
Effect of movements in exchange rates		_	14	20	10	7	51
Balance as at 31 December 2013	_	(391)	(359)	(511)	(71)	(288)	(1,620)
Balance as at 1 January 2014	_	(391)	(359)	(511)	(71)	(288)	(1,620)
Changes in consolidation						1	1
Amortisation charge for the year 1	l1	_	(98)	(147)	(43)	(43)	(331)
Impairment losses 1	1	(16)	(2)				(18)
Disposals		_	2		_	(1)	1
Transfers to assets held for sale				21		(1)	20
Effect of movements in exchange rates		_	(5)	(13)	(29)	(1)	(48)
Balance as at 31 December 2014	_	(407)	(462)	(650)	(143)	(333)	(1,995)
Carrying amount							
As at 1 January 2013		10,743	4,043	1,922	757	223	17,688
As at 31 December 2013		10,016	3,492	1,599	609	218	15,934
As at 1 January 2014	-	10,016	3,492	1,599	609	218	15,934
As at 31 December 2014	-	10,396	3,610	1,524	630	181	16,341

15. Intangible assets continued

The carrying amount of our CGU in Tunisia has been reduced to its recoverable amount through recognition of a EUR16 million impairment loss against goodwill and EUR2 million against brands.

Brands, customer-related and contract-based intangibles

The main brands capitalised are the brands acquired in 2008: Scottish & Newcastle (Fosters and Strongbow), 2010: Cervecería Cuauhtémoc Moctezuma (Dos Equis, Tecate and Sol) and 2012: Asia Pacific Breweries (Tiger, Anchor and Bintang). The main customer-related and contract-based intangibles were acquired in 2010 and 2012 and relate to customer relationships with retailers in Mexico and Asia Pacific (constituted either by way of a contractual agreement or by way of non-contractual relations) and reacquired rights.

Impairment tests for cash-generating units containing goodwill

For the purpose of impairment testing, goodwill in respect of Western Europe, Central and Eastern Europe (excluding Russia), the Americas (excluding Brazil) and Asia Pacific is allocated and monitored on a regional basis. For other subsidiaries such as Brazil and subsidiaries within Africa Middle East and Head Office and other, goodwill is allocated and monitored on an individual country basis.

The carrying amounts of goodwill allocated to each (group of) CGU(s) are as follows:

In millions of EUR_	2014	2013
Western Europe	3,377	3,246
Central and Eastern Europe (excluding Russia)	1,499	1,419
The Americas (excluding Brazil)	1,862	1,707
Brazil	83	82
Africa Middle East (aggregated)	491	482
Asia Pacific	2,604	2,364
Head Office and other (aggregated)	480	716
	10,396	10,016

Throughout the year, goodwill increased mainly due to the acquisition of Zagorka and net foreign currency differences, partly offset by the transfer of Empaque to assets held for sale and an impairment in Tunisia.

The recoverable amounts of the (group of) CGU(s) are based on value in use calculations. Value in use was determined by discounting the future cash flows generated from the continuing use of the unit using a pre-tax discount rate.

The key assumptions used for the value-in-use calculations are as follows:

- Cash flows were projected based on actual operating results and the three-year business plan. Cash flows for a further seven-year period were extrapolated using expected annual per country volume growth rates, which are based on external sources. Management believes that this forecast period is justified due to the long-term nature of the beer business and past experiences.
- The beer price growth per year after the first three-year period is assumed to be at specific per country expected annual long-term inflation, based on external sources.
- Cash flows after the first 10-year period were extrapolated using a perpetual growth rate equal to the expected annual long-term inflation, in order to calculate the terminal recoverable amount.
- A per CGU-specific pre-tax Weighted Average Cost of Capital (WACC) was applied in determining the recoverable amount of the units.

The values assigned to the key assumptions used for the value in use calculations are as follows:

15. Intangible assets continued

Pre-tax WACC	Expected annual long-term inflation 2018-2024	Expected volume growth rates 2018-2024
9.3	1.8	0.1
9.8	2.2	(0.1)
15.7	3.5	1.0
13.5	4.4	2.1
13.8-23.1	3.6-9.1	3.6-7.4
16.1	4.7	3.6
10.5	3.9	2.9
	9.3 9.8 15.7 13.5 13.8-23.1 16.1	Pre-tax WACC long-term inflation 2018-2024 9.3 1.8 9.8 2.2 15.7 3.5 13.5 4.4 13.8-23.1 3.6-9.1 16.1 4.7

The high inflation on costs combined with pressure in pricing as a result of affordability issues resulted in a deterioration of the outlook of the beer and soft drinks businesses in Tunisia. Consequently, a goodwill impairment of EUR16 million before tax has been recognised in 2014. The recoverable amount is based on the value in use.

Sensitivity to changes in assumptions

The outcome of a sensitivity analysis of a 100 basis points adverse change in key assumptions (lower growth rates or higher discount rates respectively) did not result in a materially different outcome of the impairment test.

16. Investments in associates and joint ventures

HEINEKEN has interests in a number of individually insignificant joint ventures and associates.

HEINEKEN holds a 75 per cent equity interest in Sedibeng Brewery Pty Ltd, but based on the contractual arrangements HEINEKEN has joint control. As a result, this investment is accounted for using the equity method.

Summarised financial information for equity accounted joint ventures and associates

The following table includes, in aggregate, the carrying amount and HEINEKEN's share of profit and OCI of joint ventures and associates:

	Joint Ve	Joint Ventures		ciates
In millions of EUR	2014	2013	2014	2013
Carrying amount of interests	1,964	1,814	69	69
Share of:				
Profit or loss from continuing operations	135	130	13	16
Other comprehensive income	(7)	5	_	_
	128	135	13	16

17. Other investments and receivables

In millions of EUR	Note	2014	2013
Non-current other investments and receivables			
Available-for-sale investments	32	253	247
Non-current derivatives	32	97	67
Loans to customers	32	68	65
Other loans receivable	32	82	50
Long-term prepayments		84	88
Indemnification receivable	32	9	113
Held-to-maturity investments	32	3	4
Other receivables	32	141	128
		737	762
Current other investments			
Investments held for trading	32	13	11
		13	11

17. Other investments and receivables continued

Effective interest rates on loans to customers range from 6-12 per cent.

The decrease in indemnification receivable primarily relates to the settlement of certain indemnified tax liabilities, originating from the acquisition of the beer operations of FEMSA.

The other receivables mainly originate from the acquisition of the beer operations of FEMSA and represent a receivable on the Brazilian authorities on which interest is calculated in accordance with Brazilian legislation. Collection of this receivable is expected to be beyond a period of five years.

The main available-for-sale investments are S.A. Des Brasseries du Cameroun, Desnoes & Geddes Ltd and Sabeco Ltd. As far as these investments are listed, they are measured at their quoted market price. For others, multiples are used. Debt securities (which are interest-bearing) with a carrying amount of EUR14 million (2013: EUR14 million) are included in available-for-sale investments.

Sensitivity analysis – equity price risk

As at 31 December 2014, an amount of EUR99 million (2013: EUR120 million) of available-for-sale investments and investments held for trading is listed on stock exchanges. An increase or decrease of 1 per cent in the share price at the reporting date would not result in a material impact on HEINEKEN's financial position.

18. Deferred tax assets and liabilities

Recognised deferred tax assets and liabilities

Deferred tax assets and liabilities are attributable to the following items:

	Ass	ets	Liabilities		Ne	t
In millions of EUR	2014	2013	2014	2013	2014	2013
Property, plant and equipment	80	119	(607)	(655)	(527)	(536)
Intangible assets	83	84	(1,340)	(1,318)	(1,257)	(1,234)
Investments	131	128	(8)	(9)	123	119
Inventories	20	19	(1)	_	19	19
Loans and borrowings	1	1	(10)	_	(9)	1
Employee benefits	366	317	(1)	(2)	365	315
Provisions	112	113	(20)	(12)	92	101
Other items	288	261	(113)	(202)	175	59
Tax losses carry forward	177	220	_	_	177	220
Tax assets/(liabilities)	1,258	1,262	(2,100)	(2,198)	(842)	(936)
Set-off of tax	(597)	(754)	597	754	_	_
Net tax assets/(liabilities)	661	508	(1,503)	(1,444)	(842)	(936)

Of the total net deferred tax assets of EUR661 million as at 31 December 2014 (2013: EUR508 million), EUR196 million (2013: EUR280 million) is recognised in respect of subsidiaries in various countries where there have been tax losses in the current or preceding period. Management's projections support the assumption that it is probable that the results of future operations will generate sufficient taxable income to utilise these deferred tax assets.

Tax losses carry forward

HEINEKEN has tax losses carry forward for an amount of EUR1,493 million as at 31 December 2014 (2013: EUR1,906 million), which expire in the following years:

18. Deferred tax assets and liabilities continued

In millions of EUR_	2014	2013
2014		16
2015	30	33
2016	40	28
2017	14	29
2018	33	23
2019	51	
After 2019 respectively 2018 but not unlimited	277	330
Unlimited	1,048	1,447
	1,493	1,906
Recognised as deferred tax assets gross	(786)	(978)
Unrecognised	707	928

The unrecognised losses relate to entities for which it is not probable that taxable profit will be available to offset these losses. The decrease in available tax losses, compared to 2013, includes an offset of non-recognised tax losses (EUR340 million) against a non-current income tax liability, acquired as part of a prior acquisition.

Movement in deferred tax balances during the year

In millions of EUR	Balance 1 January 2014	Changes in consolidation	Effect of movements in foreign exchange	Recognised in income	Recognised in equity	Transfers	Balance 31 December 2014
Property, plant and equipment	(536)		9	(22)	- equity	22	(527)
Intangible assets	(1,234)	(2)	(79)	40	_	18	(1,257)
Investments	119		1	1	_	2	123
Inventories	19	_	_	_	_	_	19
Loans and borrowings	1	_	(11)	(1)	_	2	(9)
Employee benefits	315	_	7	(36)	96	(17)	365
Provisions	101	_	2	(4)	_	(7)	92
Other items	59	_	98	(21)	14	25	175
Tax losses carry forward	220	(2)	(5)	(32)	_	(4)	177
Net tax assets/(liabilities)	(936)	(4)	22	(75)	110	41	(842)
In millions of EUR	Balance 1 January 2013	Changes in consolidation	Effect of movements in foreign exchange	Recognised in income	Recognised in equity	Transfers	Balance 31 December 2013
In millions of EUR Property, plant and equipment	1 January		movements in foreign			Transfers 3	31 December
	1 January 2013	consolidation	movements in foreign exchange	in income	in equity		31 December 2013
Property, plant and equipment	1 January 2013 (620)	consolidation 19	movements in foreign exchange	in income 30	in equity	3	31 December 2013 (536)
Property, plant and equipment Intangible assets	1 January 2013 (620) (1,535)	consolidation 19	movements in foreign exchange 29 127	in income 30 129	in equity 3	3	31 December 2013 (536) (1,234)
Property, plant and equipment Intangible assets Investments	1 January 2013 (620) (1,535) 122	consolidation 19 43 —	movements in foreign exchange 29 127	in income 30 129 1	in equity 3	3	31 December 2013 (536) (1,234) 119
Property, plant and equipment Intangible assets Investments Inventories	1 January 2013 (620) (1,535) 122 13	consolidation 19 43 —	movements in foreign exchange 29 127	in income 30 129 1	in equity 3	3 2 — —	31 December 2013 (536) (1,234) 119 19
Property, plant and equipment Intangible assets Investments Inventories Loans and borrowings	1 January 2013 (620) (1,535) 122 13 2	consolidation 19 43 —	movements in foreign exchange 29 127 (6) —	in income 30 129 1 4 —	in equity 3 — 2 — — — —	3 2 — — — — (1)	31 December 2013 (536) (1,234) 119 19 1
Property, plant and equipment Intangible assets Investments Inventories Loans and borrowings Employee benefits	1 January 2013 (620) (1,535) 122 13 2 383	consolidation 19 43 — 2 — —	movements in foreign exchange 29 127 (6) — (6)	30 129 1 4 — (6)	in equity 3 — 2 — — (70)	3 2 — — — (1) 14	31 December 2013 (536) (1,234) 119 19 1 315
Property, plant and equipment Intangible assets Investments Inventories Loans and borrowings Employee benefits Provisions	1 January 2013 (620) (1,535) 122 13 2 383 108	Consolidation	movements in foreign exchange 29 127 (6) — (6) (1)	in income 30 129 1 4 — (6) (1)	in equity 3 2 (70)	3 2 — — (1) 14 —	31 December 2013 (536) (1,234) 119 19 1 315 101

19. Inventories

In millions of EUR	2014	2013
Raw materials	297	271
Work in progress	181	176
Finished products	398	388
Goods for resale	240	218
Non-returnable packaging	166	171
Other inventories and spare parts	352	288
	1,634	1,512

During 2014 and 2013, no write-down of inventories to net realisable value was made.

20. Trade and other receivables

In millions of EUR	Note	2014	2013
Trade receivables		2,017	1,804
Other receivables		580	556
Trade receivables due from associates and joint ventures		24	22
Derivatives		122	45
	32	2,743	2,427

A net impairment loss of EUR19 million (2013: EUR34 million) in respect of trade and other receivables was included in expenses for raw materials, consumables and services.

21. Cash and cash equivalents

In millions of EUR_	Note	2014	2013
Cash and cash equivalents	32	668	1,290
Bank overdrafts	25	(595)	(178)
Cash and cash equivalents in the statement of cash flows		73	1,112

22. Capital and reserves

Share capital

As at 31 December 2014, the issued share capital comprised 576,002,613 ordinary shares (2013: 576,002,613). The ordinary shares have a par value of EUR1.60. All issued shares are fully paid. The share capital as at 31 December 2014 amounted to EUR922 million (2013: EUR922 million).

 $The \ Company's \ authorised \ capital \ amounts \ to \ EUR2, 500 \ million, \ consisting \ of \ 1,562, 500, 000 \ shares.$

The holders of ordinary shares are entitled to receive dividends as declared from time to time and are entitled to one vote per share at meetings of the Company. In respect of the Company's shares that are held by HEINEKEN (see next page), rights are suspended.

Share premium

As at 31 December 2014, the share premium amounted to EUR2,701 million (2013: EUR2,701 million).

Translation reserve

The translation reserve comprises foreign currency differences arising from the translation of the financial statements of foreign operations of HEINEKEN (excluding amounts attributable to non-controlling interests) as well as value changes of the hedging instruments in the net investment hedges. HEINEKEN considers this a legal reserve.

22. Capital and reserves continued

Hedging reserve

This reserve comprises the effective portion of the cumulative net change in the fair value of cash flow hedging instruments where the hedged transaction has not yet occurred. HEINEKEN considers this a legal reserve.

Fair value reserve

This reserve comprises the cumulative net change in the fair value of available-for-sale investments until the investment is derecognised or impaired. HEINEKEN considers this a legal reserve.

Other legal reserves

These reserves relate to the share of profit of joint ventures and associates over the distribution of which HEINEKEN does not have control. The movement in these reserves reflects retained earnings of joint ventures and associates minus dividends received. In case of a legal or other restriction which means that retained earnings of subsidiaries cannot be freely distributed, a legal reserve is recognised for the restricted part.

Reserve for own shares

The reserve for the Company's own shares comprises the cost of the Company's shares held by HEINEKEN. As at 31 December 2014, HEINEKEN held 1,395,435 of the Company's shares (2013: 1,010,213).

1,555,455 01

During the period from 1 January to 31 December 2014, HEINEKEN acquired 550,000 shares for delivery against LTV and other share-based payment plans.

Dividends

LTV

The following dividends were declared and paid by HEINEKEN:

In millions of EUR_	2014	2013
Final dividend previous year EUR0.53, respectively EUR0.56 per qualifying ordinary share	305	323
Interim dividend current year EUR0.36, respectively EUR0.36 per qualifying ordinary share	207	207
Total dividend declared and paid	512	530

HEINEKEN has widened the pay-out ratio for its annual dividend from 30-35 per cent to 30-40 per cent of net profit (beia). For 2014, a payment of a total cash dividend of EUR1.10 per share (2013: EUR0.89) will be proposed at the AGM. If approved, a final dividend of EUR0.74 per share will be paid on 6 May 2015, as an interim dividend of EUR0.36 per share was paid on 2 September 2014. The payment will be subject to 15 per cent Dutch withholding tax.

After the balance sheet date, the Executive Board proposed the following dividends. The dividends, taking into account the interim dividends declared and paid, have not been provided for.

In millions of EUR_	2014	2013
Per qualifying ordinary share EUR1.10 (2013: EUR0.89)	632	512

Non-controlling interests

The non-controlling interests (NCI) relate to minority stakes held by third parties in HEINEKEN consolidated subsidiaries. The total non-controlling interest as at 31 December 2014 amounted to EUR1,043 million (2013: EUR954 million). Refer to note 36 for the disclosure of material NCIs.

23. Earnings per share

Basic earnings per share

The calculation of basic earnings per share for the period ended 31 December 2014 is based on the profit attributable to ordinary shareholders of the Company (net profit) of EUR1,516 million (2013: EUR1,364 million, 2012: EUR2,914 million) and a weighted average number of ordinary shares – basic outstanding during the year ended 31 December 2014 of 574,945,645 (2013: 575,062,357, 2012: 575,022,338). Basic earnings per share for the year amounted to EUR2.64 (2013: EUR2.37, 2012: EUR5.07).

23. Earnings per share continued

Diluted earnings per share

The calculation of diluted earnings per share for the period ended 31 December 2014 is based on the profit attributable to ordinary shareholders of the Company (net profit) of EUR1,516 million (2013: EUR1,364 million, 2012: EUR2,914 million) and a weighted average number of ordinary shares – basic outstanding after adjustment for the effects of all dilutive potential ordinary shares of 576,002,613 (2013: 576,002,613, 2012: 576,002,613). Diluted earnings per share for the year amounted to EUR2.63 (2013: EUR2.37, 2012: EUR5.06).

Weighted average number of shares - basic and diluted

	2014	2013	2012
Number of shares 1 January	576,002,613	576,002,613	576,002,613
Effect of own shares held	(1,056,968)	(940,256)	(980,275)
Weighted average number of basic shares for the year	574,945,645	575,062,357	575,022,338
Effect of own shares held	1,056,968	940,256	980,275
Weighted average number of diluted shares for the year	576,002,613	576,002,613	576,002,613

24. Income tax on other comprehensive income

		2014			2013			2012	
	Amount before		Amount net of	Amount before		Amount net of	Amount before		Amount net of
In millions of EUR	tax	Tax	tax	tax	Tax	tax	tax	Tax	tax
Other comprehensive income									
Actuarial gains and losses	(440)	96	(344)	263	(66)	197	(517)	113	(404)
Currency translation differences	590	107	697	(1,244)	(38)	(1,282)	59	(20)	39
Recycling of currency translation differences to profit or loss	_	_	_	1	_	1	_	_	_
Effective portion of net investment hedges	(6)	1	(5)	18	(5)	13	8	(2)	6
Effective portion of changes in fair value of cash flow hedges	(108)	9	(99)	17	(1)	16	16	(2)	14
Effective portion of cash flow hedges transferred to profit or loss	(5)	2	(3)	(3)	(1)	(4)	57	(16)	41
Net change in fair value available-for-sale investments	(4)	3	(1)	(63)	10	(53)	203	(68)	135
Net change in fair value available-for-sale investments transferred to profit or									
loss	_	_	_	_	_	_	(192)	44	(148)
Share of other comprehensive income of associates/joint ventures	(7)	_	(7)	6	(1)	5	(1)	_	(1)
Total other comprehensive income	20	218	238	(1,005)	(102)	(1,107)	(367)	49	(318)

25. Loans and borrowings

This note provides information about the contractual terms of HEINEKEN's interest-bearing loans and borrowings. For more information about HEINEKEN's exposure to interest rate risk and foreign currency risk, see note 32.

Non-current liabilities

In millions of EUR_	Note	2014	2013
Unsecured bond issues	_	7,802	8,083
Unsecured bank loans		481	422
Secured bank loans		45	16
Finance lease liabilities	26	10	5
Other non-current interest-bearing liabilities		1,153	1,271
Non-current interest-bearing liabilities		9,491	9,797
Non-current derivatives		8	47
Non-current non-interest-bearing liabilities		_	9
Non-current liabilities		9,499	9,853

25. Loans and borrowings continued

Current interest-bearing liabilities

In millions of EUR	Note	2014	2013
Current portion of unsecured bonds issued	_	967	904
Current portion of unsecured bank loans		3	261
Current portion of secured bank loans		11	12
Current portion of finance lease liabilities	26	5	4
Current portion of other non-current interest-bearing liabilities		121	471
Total current portion of non-current interest-bearing liabilities		1,107	1,652
Deposits from third parties (mainly employee loans)		564	543
		1,671	2,195
Bank overdrafts	21	595	178
Current interest-bearing liabilities		2,266	2,373

Net interest-bearing debt position

In millions of EUR_	Note	2014	2013
Non-current interest-bearing liabilities		9,491	9,797
Current portion of non-current interest-bearing liabilities		1,107	1,652
Deposits from third parties (mainly employee loans)		564	543
		11,162	11,992
Bank overdrafts	21	595	178
		11,757	12,170
Cash, cash equivalents and current other investments	17/21	(681)	(1,302)
Net interest-bearing debt position		11,076	10,868

Non-current liabilities

In millions of EUR Balance as at 1 January 2014	Unsecured bond issues 8,083	Unsecured bank loans	Secured bank loans	Finance lease liabilities 5	Other non-current interest-bearing liabilities 1,271	Non-current derivatives	Non-current non-interest- bearing <u>liabilities</u>	Total 9,853
Consolidation changes	_	_	_	_	(6)	_	_	(6)
Effect of movements in exchange rates	12	9	2	_	5	2	1	31
Transfers to current liabilities	(916)	(4)	(8)	(3)	(353)	(2)	(3)	(1,289)
Charge to/(from) equity in relation to								
derivatives	31	_	_	_	117	(1)	_	147
Proceeds	355	521	33	1	110	_		1,020
Repayments	(137)	(476)	_	_	3	_	(3)	(613)
Other	374	9	2	7	6	(38)	(4)	356
Balance as at 31 December 2014	7,802	481	45	10	1,153	8		9,499

25. Loans and borrowings continued

Terms and debt repayment schedule

Terms and conditions of outstanding non-current and current loans and borrowings were as follows:

Unsecured bond issue under EMTN EUR 7.1 2014 — — 90 programme Unsecured bond issue under EMTN GBP 7.3 2015 508 508 47 programme Unsecured bond issue under EMTN SGD 2.7 2015 47 47 47 4 programme Unsecured bond issue under EMTN EUR 4.6 2016 399 400 39 programme Unsecured bond issue under EMTN SGD 2.3 2017 61 62 5 programme Unsecured bond issue under EMTN EUR 1.3 2018 99 100 9 programme Unsecured bond issue under EMTN EUR 1.3 2018 59 59 59 50 50 programme Unsecured bond issue under EMTN SGD 2.2 2018 59 59 59 50 50 programme Unsecured bond issue under EMTN SGD 2.2 2018 59 59 59 50 50 programme Unsecured bond issue under EMTN SGD 2.2 2018 59 59 59 50 50 50 50 50 50 50 50 50 50 50 50 50	9 480 1 43 9 400 7 57 9 100 4 55 0 60 —
Unsecured bond issue under EMTN GBP 7.3 2015 508 508 47 Programme Unsecured bond issue under EMTN SGD 2.7 2015 47 47 47 48 Programme Unsecured bond issue under EMTN EUR 4.6 2016 399 400 39 Programme Unsecured bond issue under EMTN SGD 2.3 2017 61 62 5 Programme Unsecured bond issue under EMTN EUR 1.3 2018 99 100 9 Unsecured bond issue under EMTN SGD 2.2 2018 59 59 59 Unsecured bond issue under EMTN SGD 2.2 2018 59 59 59 Unsecured bond issue under EMTN SGD 2.2 2018 59 59 59 Unsecured bond issue under EMTN SGD 2.2 2018 59 59 59 Unsecured bond issue under EMTN EUR 0.7 2018 — — 6	1 43 9 400 7 57 9 100 4 55 0 60 —
Unsecured bond issue under EMTN SGD 2.7 2015 47 47 47 48 programme Unsecured bond issue under EMTN EUR 4.6 2016 399 400 39 programme Unsecured bond issue under EMTN SGD 2.3 2017 61 62 5 programme Unsecured bond issue under EMTN EUR 1.3 2018 99 100 9 programme Unsecured bond issue under EMTN SGD 2.2 2018 59 59 59 5	9 400 7 57 9 100 4 55 0 60 — 3 850
Unsecured bond issue under EMTN EUR 4.6 2016 399 400 39 programme Unsecured bond issue under EMTN SGD 2.3 2017 61 62 5 programme Unsecured bond issue under EMTN EUR 1.3 2018 99 100 9 programme Unsecured bond issue under EMTN SGD 2.2 2018 59 59 59 5 programme Unsecured bond issue under EMTN SGD 2.2 2018 59 59 59 5 programme Unsecured bond issue under EMTN EUR 0.7 2018 — — 6	7 57 9 100 4 55 0 60 — 3 850
Unsecured bond issue under EMTN SGD 2.3 2017 61 62 5 programme Unsecured bond issue under EMTN EUR 1.3 2018 99 100 9 programme Unsecured bond issue under EMTN SGD 2.2 2018 59 59 59 Unsecured bond issue under EMTN EUR 0.7 2018 — — 6	9 100 4 55 0 60 — 3 850
Unsecured bond issue under EMTN EUR 1.3 2018 99 100 9 programme Unsecured bond issue under EMTN SGD 2.2 2018 59 59 5 programme Unsecured bond issue under EMTN EUR 0.7 2018 — — 6	4 55 0 60 — 3 850
Unsecured bond issue under EMTN SGD 2.2 2018 59 59 5 programme Unsecured bond issue under EMTN EUR 0.7 2018 — — 6	0 60 — 3 850
Unsecured bond issue under EMTN EUR 0.7 2018 — — 6	— 3 850
programme	
Unsecured bond issue under EMTN USD 1.1 2019 164 165 — programme	
Unsecured bond issue under EMTN EUR 2.5 2019 844 850 84 programme	5 1,000
Unsecured bond issue under EMTN EUR 2.1 2020 996 1,000 99 programme	
Unsecured bond issue under EMTN EUR 2.0 2021 497 500 49 programme	6 500
Unsecured bond issue under EMTN EUR 3.5 2024 497 500 49 programme	6 500
Unsecured bond issue under EMTN EUR 2.9 2025 741 750 74 programme	1 750
Unsecured bond issue under EMTN EUR 3.5 2029 199 200 — programme	_
Unsecured bond issue under EMTN EUR 3.3 2033 179 180 17 programme	9 180
Unsecured bond issue under EMTN EUR 2.6 2033 91 100 9 programme	0 100
Unsecured bond issue under EMTN EUR 3.5 2043 75 75 7 programme	5 75
Unsecured bond issue under APB MTN SGD 3.0-4.0 2014-2020 24 24 7 programme	5 75
Unsecured bond issue under 144A/RegS USD 0.8 2015 411 412 36	1 363
Unsecured bond issue under 144A/RegS USD 1.4 2017 1,026 1,030 90	1 906
Unsecured bond issue under 144A/RegS USD 3.4 2022 614 618 53	
Unsecured bond issue under 144A/RegS USD 2.8 2023 819 824 72	
Unsecured bond issue under 144A/RegS USD 4.0 2042 402 412 35	
Unsecured bond issues n.a. various various various 17 17 2	
Unsecured bank loans bank facilities PLN 3.2 2014 — — 4	
Unsecured bank loans bank facilities EUR 5.1 2016 207 20 Unsecured bank loans bank facilities EUR 5.1 2016 207 20 Unsecured bank loans	
Unsecured bank loans bank facilities NGN 13.0 2013-2016 121 121 11 Unsecured bank loans German Schuldschein notes EUR 1.0-6.0 2014 — — 20	
Unsecured bank loans German Schuldschein notes EUR 1.0-6.0 2014 — — 20 Unsecured bank loans German Schuldschein notes EUR 1.0-6.2 2016 110 111 11	
Unsecured bank loans bank facilities PGK 4.7 2019 35 35 —	
Unsecured bank loans bank facilities BIF 10.0-15.0 2017 10 10 —	_
	7 7
	9 9
Secured bank loans bank facilities HTG 8.5 2019 16 16 —	
Secured bank loans bank facilities ETB 10 2021 20 20 —	_
Secured bank loans various various various various 12 12 1	9 19
Other interest-bearing liabilities 2002 S&N US private USD 5.6 2014 — 45 placement	
Other interest-bearing liabilities 2005 S&N US private USD 5.4 2015 — — 22 placement	
Other interest-bearing liabilities 2008 US private placement USD 5.9 2015 43 43 3	
Other interest-bearing liabilities 2011 US private placement USD 2.8 2017 74 74 6	5 65
Other interest-bearing liabilities 2008 US private placement GBP 7.3 2016 32 32 3	
Other interest-bearing liabilities 2008 US private placement GBP 7.2 2018 41 41 3 Other interest-bearing liabilities 2010 US private placement USD 4.6 2018 597 597 52	
Other interest-bearing liabilities 2010 US private placement USD 4.6 2018 597 597 52	8 38

Other interest-bearing liabilities	2008 US private placement	USD	6.3	2018	321	321	282	282
Other interest-bearing liabilities	facilities from JV's	EUR	various	various	150	150	61	61
Other interest-bearing liabilities	various	various	various	various	16	16	21	21
Deposits from third parties	n.a.	various	various	various	564	564	543	543
Finance lease liabilities	n.a.	various	various	various	15	15	9	9
					11,162	11,227	11,992	12,040

25. Loans and borrowings continued

Financing headroom¹

As at 31 December 2014, no amounts were drawn on the existing revolving credit facility of EUR2,500 million. This revolving credit facility was extended and amended in May 2014 and now matures in 2019. The committed financing headroom at Group level was EUR2,169 million as at 31 December 2014 and consisted of undrawn revolving credit facility and centrally available cash, minus centrally managed overdraft balances.

Incurrence covenant¹

HEINEKEN has an incurrence covenant in some of its financing facilities. This incurrence covenant is calculated by dividing net debt by EBITDA (beia) (both based on proportional consolidation of joint ventures and including acquisitions made in 2014 on a pro-forma basis). As at 31 December 2014 this ratio was 2.4 (2013: 2.5, 2012: 2.8). If the ratio would be beyond a level of 3.5, the incurrence covenant would prevent us from conducting further significant debt financed acquisitions.

Non-GAAP measures: unaudited

26. Finance lease liabilities

Finance lease liabilities are payable as follows:

	Future		Present value	Future		Present value
	minimum		of minimum	minimum		of minimum
	lease		lease	lease		lease
	payments	Interest	payments	payments	Interest	payments
In millions of EUR	2014	2014	2014	2013	2013	2013
Less than one year	5		5	4		4
Between one and five years	8		8	5	_	5
More than five years	2	_	2	_	_	_
	<u>15</u>		<u>15</u>	9		9

27. Non-GAAP measures

In the internal management reports, HEINEKEN measures its performance primarily based on EBIT and EBIT beia (before exceptional items and amortisation of acquisition-related intangible assets). Both are non-GAAP measures not calculated in accordance with IFRS. Exceptional items are defined as items of income and expense of such size, nature or incidence, that in the view of management their disclosure is relevant to explain the performance of HEINEKEN for the period. Beia adjustments are also applied on operating profit and net profit metrics.

The table below presents the relationship between IFRS measures, being results from operating activities and net profit, and HEINEKEN non-GAAP measures, being EBIT, EBIT (beia), consolidated operating profit (beia), Group operating profit (beia) and net profit (beia).

In millions of EUR	2014 ¹	2013 ¹	2012^{1}
Results from operating activities	2,780	2,554	3,697
Share of profit of associates and joint ventures and impairments thereof (net of income tax)	148	146	213
EBIT	2,928	2,700	3,910
Exceptional items and amortisation of acquisition-related intangible assets included in EBIT	340	391	(992)
EBIT (beia)	3,268	3,091	2,918
Share of profit of associates and joint ventures and impairments thereof (beia) (net of income tax)	(139)	(150)	(252)
Consolidated operating profit (beia)	3,129	2,941	2,666
Attributable share of operating profit from joint ventures and associates and impairments thereof	230	251	440
Group operating profit (beia)	3,359	3,192	3,106
Profit attributable to equity holders of the Company (net profit)	1,516	1,364	2,914
Exceptional items and amortisation of acquisition-related intangible assets included in EBIT	340	391	(992)
Exceptional items included in finance costs	(1)	(11)	(206)
Exceptional items included in income tax expense	(52)	(151)	(55)
Exceptional items included in non-controlling interest	(45)	(8)	_
Net profit (beia)	1,758	1,585	1,661

¹ Unaudited

27. Non-GAAP measures continued

The 2014 exceptional items included in EBIT contain the amortisation of acquisition-related intangibles for EUR291 million (2013: EUR329 million, 2012: EUR198 million), restructuring expenses of EUR111 million (2013: EUR99 million, 2012: EUR97 million), the settlement of indemnified tax liabilities of EUR39 million and the impairment of intangible assets and P, P & E in Tunisia for EUR21 million. These items are partly offset by past service benefit in the Netherlands due to a change in pension legislation of EUR88 million and the gain on revaluation of our PHEI in Zagorka of EUR51 million.

The exceptional items in income tax expense include the tax impact on amortisation of acquisition-related intangible assets of EUR72 million (2013: EUR84 million, 2012: EUR53 million) and the tax impact on other exceptional items included in EBIT and finance costs of EUR6 million (2013: EUR21 million, 2012: EUR2 million). These items are partly offset by exceptional income tax items with a negative impact amounting to EUR26 million (2013: EUR46 million positive impact, 2012: nil), including the write-off of deferred tax assets of EUR111 million and the release of a non-current income tax liability of EUR85 million.

EBIT and EBIT (beia) are not financial measures calculated in accordance with IFRS. The presentation of these financial measures may not be comparable to similarly titled measures reported by other companies due to differences in the ways the measures are calculated.

28. Employee benefits

In millions of EUR	2014	2013
Present value of unfunded defined benefit obligations	358	2013 306
Present value of funded defined benefit obligations	8,551	7,368
Total present value of defined benefit obligations	8,909	7,674
Fair value of defined benefit plan assets	(7,547)	(6,553)
Present value of net obligations	1,362	1,121
Asset ceiling items	2	2
Recognised liability for defined benefit obligations	1,364	1,123
Other long-term employee benefits	79	79
	1,443	1,202

HEINEKEN makes contributions to defined benefit plans that provide pension benefits for employees upon retirement in a number of countries. The defined benefit plans in the Netherlands and the UK combined cover 88.6 per cent of the total defined benefit plan assets (2013: 87.5 per cent), 83.0 per cent of the present value of the defined benefit obligations (2013: 82.5 per cent) and 52.1 per cent of the present value of net obligations (2013: 53.0 per cent) as at 31 December 2014.

HEINEKEN provides employees in the Netherlands with an average pay pension plan, whereby indexation of accrued benefits is conditional on the funded status of the pension fund. HEINEKEN pays contributions to the fund up to a maximum level agreed with the Board of the pension fund and has no obligation to make additional contributions in case of a funding deficit. In 2014, HEINEKEN's cash contribution to the Dutch pension plan was at the maximum level. The same level is expected to be paid in 2015.

HEINEKEN's UK plan (Scottish & Newcastle pension plan) was closed to future accrual in 2010 and the liabilities thus relate to past service before plan closure. Based on the triennial review finalised in early 2013, HEINEKEN has agreed a 10-year funding plan including base Company contributions of GBP21 million per year, with a further Company contribution of between GBP15 million and GBP40 million per year, contingent on the funding level of the pension fund. As at 31 December 2014, the IAS 19 present value of the net obligations of the Scottish & Newcastle pension plan represents a GBP377 million (EUR484 million) deficit. No additional liability has to be recognised as the net present value of the minimum funding requirement does not exceed the net obligation.

Other countries where HEINEKEN offers a defined benefit plan to (former) employees are: Austria (closed in 2007 to new entrants), Belgium, Greece (closed in 2014 to new entrants), Ireland (closed in 2012 to all future accrual), Mexico (plan changed to hybrid defined contribution for majority of employees in 2014), Nigeria (closed to new entrants in 2007), Portugal, Spain (closed to management in 2010) and Switzerland.

28. Employee benefits continued

The vast majority of benefit payments are from pension funds that are held in trusts (or equivalent); however, there is a small portion where HEINEKEN meets the benefit payment obligation as it falls due. Plan assets held in trusts are governed by Trustee Boards composed of HEINEKEN representatives and independent and/or member representation, in accordance with local regulations and practice in each country. The relationship and division of responsibility between HEINEKEN and the Trustee Board (or equivalent) including investment decisions and contribution schedules are carried out in accordance with the plan's regulations.

In other countries, the pension plans are defined contribution plans and/or similar arrangements for employees.

Other long-term employee benefits mainly relate to long-term bonus plans, termination benefits, medical plans and jubilee benefits.

28. Employee benefits continued

Movement in net defined benefit obligation

The movement in the defined benefit obligation over the year is as follows:

			Present value of defined benefit obligations		of defined an assets	Present va obliga	
In millions of EUR	Note	2014	2013	2014	2013	2014	2013
Balance as at 1 January		7,674	7,844	(6,553)	(6,401)	1,121	1,443
Included in profit or loss							
Current service cost		75	80	_	_	75	80
Past service cost/(credit)		(103)	(42)	_	_	(103)	(42)
Administration expense		_	_	4	3	4	3
Effect of any settlement		(7)		_	_	(7)	_
Expense recognised in personnel expenses	10	(35)	38	4	3	(31)	41
Interest expense/(income)	12	326	288	(277)	(232)	49	56
		291	326	(273)	(229)	18	97
Included in OCI							
Remeasurement loss/(gain):							
Actuarial loss/(gain) arising from							
Demographic assumptions		12	16	_	_	12	16
Financial assumptions		1,185	(167)	_	_	1,185	(167)
Experience adjustments		(112)	(6)	_	_	(112)	(6)
Return on plan assets excluding interest income		_	_	(645)	(106)	(645)	(106)
Effect of movements in exchange rates		257	(100)	(225)	76	32	(24)
		1,342	(257)	(870)	(30)	472	(287)
Other							
Changes in consolidation and reclassification		(86)	48	32	5	(54)	53
Contributions paid:							
By the employer		_	_	(195)	(185)	(195)	(185)
By the plan participants		26	26	(26)	(26)	_	_
Benefits paid		(338)	(313)	338	313	_	_
		(398)	(239)	149	107	(249)	(132)
Balance as at 31 December		8,909	7,674	(7,547)	(6,553)	1,362	1,121

The defined benefit plan in the Netherlands was amended to reflect changes in legal requirements. From 1 January 2015, the annual accrual rate was reduced to the legal maximum rate of 1.875 per cent and a salary cap was introduced. As a result, the defined benefit obligation in the Dutch plan decreased by EUR88 million. A corresponding past service credit was recognised in profit or loss during 2014.

Defined benefit plan assets

		2014			2013	
In millions of EUR_	Quoted	Unquoted	Total	Quoted	Unquoted	Total
Equity instruments:	' <u></u>					
Europe	764	_	764	711		711
Northern America	712	_	712	582	_	582
Japan	204	_	204	197		197
Asia other	234	_	234	177	_	177
Other	242	1	243	252	_	252
	2,156	1	2,157	1,919	_	1,919
Debt instruments:						
Corporate bonds – investment grade	2,857			2,150		
Corporate bonds – non-investment grade	186			39		
	3,043	35	3,078	2,189	20	2,209
Derivatives	132	(4)	128	423	2	425
Properties and real estate	278	212	490	233	214	447
Cash and cash equivalents	178	16	194	107	12	119
Investment funds	916	309	1,225	979	228	1,207
Other plan assets	210	65	275	184	43	227
	1,714	598	2,312	1,926	499	2,425
Balance as at 31 December	6,913	634	7,547	6,034	519	6,553

28. Employee benefits continued

The HEINEKEN pension funds monitor the mix of debt and equity securities in their investment portfolios based on market expectations. Material investments within the portfolio are managed on an individual basis. Through its defined benefit pension plans, HEINEKEN is exposed to a number of risks, the most significant which are detailed below:

Asset volatility

The plan liabilities are calculated using a discount rate set with reference to corporate bond yields. If plan assets underperform this yield, this will create a deficit. Both the Netherlands and the UK plans hold a significant proportion of equities, which are expected to outperform corporate bonds in the long term, while providing volatility and risk in the short term.

In the Netherlands, an Asset-Liability Matching (ALM) study is performed at least on a triennial basis. The ALM study is the basis for the strategic investment policies and the (long-term) strategic investment mix. This resulted in a strategic asset mix comprising 35 per cent equity securities, 40 per cent bonds, 10 per cent property and real estate and 15 per cent other investments. The objective is to hedge currency risk on the US dollar, Japanese yen and British pound for 50 per cent in the strategic investment mix.

In the UK, an Asset-Liability Matching study is performed at least on a triennial basis. The ALM study is the basis for the strategic investment policies and the (long-term) strategic investment mix. This resulted in a strategic asset mix comprising 29 per cent equity securities (including synthetic exposure from derivatives), 35 per cent bonds (including synthetic exposure from derivatives), 5 per cent property and real estate and 31 per cent other investments. The objective is to hedge currency risk on developed non-GBP equity market exposures for 70 per cent, with US dollar currency risk on other investments hedged 100 per cent in the strategic investment mix.

Interest rate risk

A decrease in corporate bond yields will increase plan liabilities, although this will be partially offset by an increase in the value of the plans' bond holdings.

In the Netherlands, interest rate risk is partly managed through fixed income investments. These investments match the liabilities for 20.1 per cent (2013: 23.4 per cent). In the UK, interest rate risk is partly managed through the use of a mixture of fixed income investments and interest rate swap instruments. These investments and instruments match the liabilities for 24.7 per cent (2013: 29.2 per cent).

Inflation risk

Some of the pension obligations are linked to inflation. Higher inflation will lead to higher liabilities, although in most cases caps on the level of inflationary increases are in place to protect the plan against extreme inflation. The majority of the plan assets are either unaffected by or loosely correlated with inflation, meaning that an increase in inflation will increase the deficit.

HEINEKEN provides employees in the Netherlands with an average pay pension plan, whereby indexation of accrued benefits is conditional on the funded status of the pension fund. In the UK, inflation sensitivity is based on capped Consumer Price Inflation for deferred members and capped Retail Price Inflation for pensions in payment.

Life expectancy

The majority of the plans' obligations are to provide benefits for the life of the member, so increases in life expectancy will result in an increase in the plans' liabilities. This is particularly significant in the UK plan, where inflation-linked increases result in higher sensitivity to changes in life expectancy.

Principal actuarial assumptions as at the balance sheet date

Based on the significance of the Dutch and UK pension plans compared with the other plans, the table below only includes the major actuarial assumptions for those two plans as at 31 December:

	The Net	UK*		
In per cent	2014	2013	2014	2013
Discount rate as at 31 December	1.8	3.6	3.6	4.6
Future salary increases	2.0	2.0		
Future pension increases	0.3	1.4	2.9	3.2

^{*} The UK plan closed for future accrual leading to certain assumptions being equal to zero.

28. Employee benefits continued

For the other defined benefit plans the following actuarial assumptions apply at 31 December:

	Other West	ern, Central			Africa	Middle
	and Easter	rn Europe	The Ar	nericas	E	ast
In per cent	2014	2013	2014	2013	2014	2013
Discount rate as at 31 December	1.0-1.9	2.4-3.6	7.3	7.6	15	14.0
Future salary increases	1.0-3.5	1.0-3.5	4.5	3.9	8.4	9.2
Future pension increases	0.2-1.8	1.0-1.8	3.5	2.9	3.2	2.0
Medical cost trend rate	3.5-4.5	3.4-4.5	5.1	5.1	6.8	7.5

Assumptions regarding future mortality rates are based on published statistics and mortality tables. For the Netherlands, the rates are obtained from the 'AG-Prognosetafel 2014', fully generational. Correction factors from Towers Watson are applied on these. For the UK, the rates are obtained from the Continuous Mortality Investigation 2011 projection model.

The weighted average duration of the defined benefit obligation at the end of the reporting period is 18 years.

HEINEKEN expects the 2015 contributions to be paid for the defined benefit plans to be in line with 2014.

Sensitivity analysis

Reasonably possible changes at the reporting date to one of the relevant actuarial assumptions, holding other assumptions constant, would have affected the defined benefit obligation by the amounts shown below:

	31 Decem	ber 2014	31 Decem	ber 2013
In per cent	Increase in assumption	Decrease in assumption	Increase in assumption	Decrease in assumption
Discount rate (0.5% movement)	(721)	825	(560)	636
Future salary growth (0.25% movement)	45	(44)	14	(22)
Future pension growth (0.25% movement)	301	(265)	236	(225)
Medical cost trend rate (0.5% movement)	5	(5)	4	(3)
Life expectancy (1 year)	285	(287)	231	(236)

Although the analysis does not take account of the full distribution of cash flows expected under the plan, it does provide an approximation of the sensitivity of the assumptions shown.

29. Share-based payments - Long-Term Variable Award

HEINEKEN has a performance-based share plan (Long-Term Variable award (LTV)) for the Executive Board and senior management. Under this LTV plan, share rights are conditionally awarded to incumbents on an annual basis. The vesting of these rights is subject to the performance of Heineken N.V. on specific internal performance conditions and continued service over a three-year period.

The performance conditions for LTV 2012-2014, LTV 2013-2015 and LTV 2014-2016 are the same for the Executive Board and senior management and comprise solely of internal financial measures, being Organic Revenue Growth (Organic Gross Profit beia growth up to LTV 2013-2015), Organic EBIT beia growth, Earnings Per Share (EPS) beia growth and Free Operating Cash Flow. The performance targets are also the same for the Executive Board and senior management, although for LTV 2012-2014 and LTV 2013-2015 the performance targets for the Executive Board have been set at a higher target level as a result of the recalibration that took place in 2013.

At target performance, 100 per cent of the awarded share rights vests. At threshold performance, 50 per cent of the awarded share rights vests. At maximum performance, 200 per cent of the awarded share rights vests for the Executive Board as well as senior managers in the US, Mexico, Brazil and Singapore, and 175 per cent vests for all other senior managers.

The performance period for the aforementioned plans are:

LTV	Performance period start	Performance period end
2012-2014	1 January 2012	31 December 2014
2013-2015	1 January 2013	31 December 2015
2014-2016	1 January 2014	31 December 2016

29. Share-based payments - Long-Term Variable Award continued

The vesting date for the Executive Board is shortly after the publication of the annual results of 2014, 2015 and 2016 respectively and for senior management on 1 April 2015, 2016 and 2017 respectively.

As HEINEKEN will withhold the tax related to vesting on behalf of the individual employees, the number of Heineken N.V. shares to be received will be a net number. The LTV performance shares are not dividend-bearing during the performance period. The fair value has been adjusted for expected dividends by applying a discount based on our dividend policy and historical dividend payouts, during the vesting period.

The terms and conditions of the share rights granted are as follows:

Grant date/employees entitled	Number*	Based on share price
Share rights granted to Executive Board in 2012	66,746	35.77
Share rights granted to senior management in 2012	703,382	35.77
Share rights granted to Executive Board in 2013	50,278	50.47
Share rights granted to senior management in 2013	560,863	50.47
Share rights granted to Executive Board in 2014	51,702	49.08
Share rights granted to senior management in 2014	597,744	49.08

^{*} The number of shares is based on at target payout performance (100 per cent).

Under the LTV 2011-2013, a total of 24,403 (gross) shares vested for the Executive Board and 191,827 (gross) shares vested for senior management.

Based on the performance conditions, it is expected that approximately 916,724 shares of the LTV 2012-2014 will vest in 2015 for senior management and the Executive Board.

The number, as corrected for the expected performance for the various awards, and weighted average share price per share under the LTV of senior management and Executive Board are as follows:

	Weighted average share price 2014	Number of share rights 2014	Weighted average share price 2013	Number of share rights 2013
Outstanding as at 1 January	42.41	1,257,106	35.42	1,357,826
Granted during the year	49.08	649,446	50.47	611,141
Forfeited during the year	44.80	(112,593)	40.52	(120,014)
Vested during the year	36.69	(216,229)	33.27	(331,768)
Performance adjustment	_	823,688	_	(260,079)
Outstanding as at 31 December	44.42	2,401,418	42.41	1,257,106

Under the extraordinary share plans for senior management, 17,800 shares were granted and 46,996 (gross) shares vested. These extraordinary grants only have a service condition and vest between one and five years. The expenses relating to these additional grants are recognised in profit or loss during the vesting period. Expenses recognised in 2014 are EUR1.2 million (2013: EUR1.1 million, 2012: EUR1.1 million).

Matching shares, extraordinary shares and retention share awards are granted to the Executive Board and are disclosed in note 35.

29. Share-based payments – Long-Term Variable Award continued

Personnel expenses

In millions of EUR_	Note	2014	2013	2012
Share rights granted in 2010		_	_	5
Share rights granted in 2011		_	(3)	2
Share rights granted in 2012		20	5	5
Share rights granted in 2013		17	8	_
Share rights granted in 2014		11	_	_
Total expense recognised in personnel expenses	10	48	10	12

30. Provisions

			Onerous		
In millions of EUR	Note	Restructuring	contracts	Other	Total
Balance as at 1 January 2014		164	32	342	538
Changes in consolidation	6	_	_	(2)	(2)
Provisions made during the year		92	34	87	213
Provisions used during the year		(91)	(13)	(16)	(120)
Provisions reversed during the year		(7)	(1)	(79)	(87)
Effect of movements in exchange rates		2	2	9	13
Unwinding of discounts		2	_	6	8
Balance as at 31 December 2014		162	54	347	563
Non-current		79	41	278	398
Current		83	13	69	165

Restructuring

The provision for restructuring of EUR162 million mainly relates to restructuring programmes in the UK, Spain and the Netherlands.

Other provisions

Included are, among others, surety and guarantees provided of EUR26 million (2013: EUR25 million) and claims and litigation of EUR182 million (2013: EUR168 million).

Greece

The Company's subsidiary Athenian Brewery S.A. has been subject to an investigation and subsequent legal procedure initiated by the Hellenic Competition Commission in relation to a possible abuse of dominance situation in the Greek beer market. Athenian Brewery S.A. denies it is involved in such violation. The outcome of this case cannot be reliably predicted at this moment.

31. Trade and other payables

In millions of EUR	Note	2014	2013
Trade payables	_	2,339	2,140
Accruals and deferred income		1,211	1,047
Taxation and social security contributions		802	804
Returnable packaging deposits		580	507
Interest		132	188
Derivatives		104	149
Dividends		45	36
Other payables		320	260
	32	5,533	5,131

32. Financial risk management and financial instruments

Overview

HEINEKEN has exposure to the following risks from its use of financial instruments, as they arise in the normal course of HEINEKEN's business:

- Credit risk
- Liquidity risk
- Market risk

This note presents information about HEINEKEN's exposure to each of the above risks, and it summarises HEINEKEN's policies and processes that are in place for measuring and managing risk, including those related to capital management. Further quantitative disclosures are included throughout these consolidated financial statements.

Risk management framework

The Executive Board, under the supervision of the Supervisory Board, has overall responsibility and sets rules for HEINEKEN's risk management and control systems. They are reviewed regularly to reflect changes in market conditions and HEINEKEN's activities. The Executive Board oversees the adequacy and functioning of the entire system of risk management and internal control, assisted by Group departments.

The Global Treasury function focuses primarily on the management of financial risk and financial resources. Some of the risk management strategies include the use of derivatives, primarily in the form of spot and forward exchange contracts and interest rate swaps, but options can be used as well. It is HEINEKEN policy that no speculative transactions are entered into.

Credit risk

Credit risk is the risk of financial loss to HEINEKEN if a customer or counterparty to a financial instrument fails to meet its contractual obligations, and it arises principally from HEINEKEN's receivables from customers and investment securities.

Following the economic crisis, HEINEKEN placed particular focus on strengthening credit management and a Global Credit Policy was implemented. All local operations are required to comply with the principles contained within the Global Credit Policy and develop local credit management procedures accordingly. We annually review compliance with these procedures and continuous focus is placed on ensuring that adequate controls are in place to mitigate any identified risks in respect of both customer and supplier risk.

As at the balance sheet date, there were no significant concentrations of credit risk. The maximum exposure to credit risk is represented by the carrying amount of each financial instrument, including derivative financial instruments, in the consolidated statement of financial position.

Loans to customers

HEINEKEN's exposure to credit risk is mainly influenced by the individual characteristics of each customer. HEINEKEN's held-to-maturity investments include loans to customers, issued based on a loan contract. Loans to customers are ideally secured by, among others, rights on property or intangible assets, such as the right to take possession of the premises of the customer. Interest rates calculated by HEINEKEN are at least based on the risk-free rate plus a margin, which takes into account the risk profile of the customer and value of security given.

32. Financial risk management and financial instruments continued

HEINEKEN establishes an allowance for impairment of loans that represents its estimate of incurred losses. The main components of this allowance are a specific loss component that relates to individually significant exposures, and a collective loss component established for groups of similar customers in respect of losses that have been incurred but not yet identified. The collective loss allowance is determined based on historical data of payment statistics.

In a few countries, the issuance of new loans is outsourced to third parties. In most cases, HEINEKEN issues guarantees to the third party for the risk of default by the customer.

Trade and other receivables

HEINEKEN's local management has credit policies in place and the exposure to credit risk is monitored on an ongoing basis. Under the credit policies, all customers requiring credit over a certain amount are reviewed and new customers are analysed individually for creditworthiness before HEINEKEN's standard payment and delivery terms and conditions are offered. HEINEKEN's review includes external ratings, where available, and in some cases bank references. Purchase limits are established for each customer and these limits are reviewed regularly. As a result of the deteriorating economic circumstances since 2008, certain purchase limits have been redefined. Customers that fail to meet HEINEKEN's benchmark creditworthiness may transact with HEINEKEN only on a prepayment basis.

In monitoring customer credit risk, customers are, on a country basis, grouped according to their credit characteristics, including whether they are an individual or legal entity, which type of distribution channel they represent, geographic location, industry, ageing profile, maturity and existence of previous financial difficulties. Customers that are graded as high risk are placed on a restricted customer list, and future sales are made on a prepayment basis only with approval of management.

HEINEKEN has multiple distribution models to deliver goods to end customers. Deliveries are done in some countries via own wholesalers, in other markets directly and in some others via third parties. As such distribution models are country-specific and diverse across HEINEKEN, the results and the balance sheet items cannot be split between types of customers on a consolidated basis. The various distribution models are also not centrally managed or monitored.

HEINEKEN establishes an allowance for impairment that represents its estimate of incurred losses in respect of trade and other receivables and investments. The components of this allowance are a specific loss component and a collective loss component.

Advances to customers

Advances to customers relate to an upfront cash discount to customers. The advances are amortised over the term of the contract as a reduction of revenue.

In monitoring customer credit risk, refer to the paragraph above relating to trade and other receivables.

Investments

HEINEKEN limits its exposure to credit risk by only investing available cash balances in liquid securities and only with counterparties that have strong credit ratings. HEINEKEN actively monitors these credit ratings.

Guarantees

HEINEKEN's policy is to avoid issuing guarantees where possible unless this leads to substantial benefits for HEINEKEN. In cases where HEINEKEN does provide guarantees, such as to banks for loans (to third parties), HEINEKEN aims to receive security from the third party.

Heineken N.V. has issued a joint and several liability statement to the provisions of Section 403, Part 9, Book 2 of the Dutch Civil Code with respect to legal entities established in the Netherlands.

32. Financial risk management and financial instruments continued

Exposure to credit risk

The carrying amount of financial assets represents the maximum credit exposure. The maximum exposure to credit risk at the reporting date was:

In millions of EUR	Note	2014	2013
Trade and other receivables, excluding current derivatives	20	2,621	2,382
Cash and cash equivalents	21	668	1,290
Current derivatives	20	122	45
Investments held for trading	17	13	11
Available-for-sale investments	17	253	247
Non-current derivatives	17	97	67
Loans to customers	17	68	65
Other loans receivable	17	82	50
Indemnification receivable	17	9	113
Held-to-maturity investments	17	3	4
Other non-current receivables	17	141	128
		4,077	4,402

The maximum exposure to credit risk for trade and other receivables (excluding current derivatives) at the reporting date by geographic region was:

In millions of EUR	2014	2013
Western Europe	1,000	956
Central and Eastern Europe	497	466
The Americas	470	428
Africa Middle East	293	237
Asia Pacific	223	178
Head Office/eliminations	138	117
	2,621	2,382

Impairment losses

The ageing of trade and other receivables (excluding current derivatives) at the reporting date was:

In millions of EUR	Gross 2014	Impairment 2014	Gross 2013	Impairment 2013
Not past due	2,296	(76)	2,016	(83)
Past due 0 – 30 days	185	(9)	281	(15)
Past due 31 – 120 days	197	(36)	191	(33)
More than 120 days	347	(283)	312	(287)
	3,025	(404)	2,800	(418)

32. Financial risk management and financial instruments continued

The movement in the allowance for impairment in respect of trade and other receivables (excluding current derivatives) during the year was as follows:

In millions of EUR	2014	2013
Balance as at 1 January	418	461
Changes in consolidation	2	(3)
Impairment loss recognised	85	66
Allowance used	(38)	(66)
Allowance released	(66)	(32)
Effect of movements in exchange rates	3	(8)
Balance as at 31 December	404	418

The movement in the allowance for impairment in respect of loans during the year was as follows:

2014	2013
150	158
_	3
10	_
(21)	5
(6)	(14)
2	(2)
135	150
	10 (21) (6) 2

Impairment losses recognised for trade and other receivables (excluding current derivatives) and loans to customers are part of the other non-cash items in the consolidated statement of cash flows.

The income statement impact of EUR4 million (2013: EUR14 million) in respect of loans to customers and EUR19 million (2013: EUR34 million) in respect of trade and other receivables (excluding current derivatives) were included in expenses for raw materials, consumables and services.

The allowance accounts in respect of trade and other receivables and held-to-maturity investments are used to record impairment losses, unless HEINEKEN is satisfied that no recovery of the amount owing is possible; at that point, the amount considered irrecoverable is written off against the financial asset.

Liquidity risk

Liquidity risk is the risk that HEINEKEN will encounter difficulty in meeting the obligations associated with its financial liabilities that are settled by delivering cash or another financial asset. HEINEKEN's approach to managing liquidity is to ensure, as far as possible, that it will always have sufficient liquidity to meet its liabilities when due, under both normal and stressed conditions, without incurring unacceptable losses or risking damage to HEINEKEN's reputation.

HEINEKEN has a clear focus on ensuring sufficient access to capital markets to finance long-term growth and to refinance maturing debt obligations. Financing strategies are under continuous evaluation. In addition, HEINEKEN seeks to align the maturity profile of its long-term debts with its forecasted cash flow generation. Strong cost and cash management and controls over investment proposals are in place to ensure effective and efficient allocation of financial resources.

32. Financial risk management and financial instruments continued

Contractual maturities

The following are the contractual maturities of non-derivative financial liabilities and derivative financial assets and liabilities, including interest payments:

In millions of EUR	Carrying amount	Contractual cash flows	Less than 1 year	1-2 years	2-5 years	2014 More than 5 years
Financial liabilities						
Interest-bearing liabilities	(11,757)	(14,202)	(2,831)	(876)	(4,269)	(6,226)
Trade and other payables, excluding interest, dividends and derivatives	(5,252)	(5,252)	(5,252)	_	_	_
Derivative financial assets and (liabilities)						
Interest rate swaps used for hedge accounting (net)	163	238	96	12	130	_
Forward exchange contracts used for hedge accounting, (net)	(64)	(66)	(60)	(6)	_	_
Commodity derivatives used for hedge accounting (net)	(11)	(10)	(7)	(3)	_	_
Derivatives not used for hedge accounting (net)	19	19	19	(3)	3	_
	(16,902)	(19,273)	(8,035)	(876)	(4,136)	(6,226)
In millions of EUR Financial liabilities	Carrying amount	Contractual cash flows	Less than 1 year	<u>1-2 years</u>	2-5 years	2013 More than 5 years
Interest-bearing liabilities	(12,170)	(16,212)	(4,340)	(1,477)	(3,691)	(6,704)
Non-interest-bearing liabilities	(9)	(9)	(2)	(2)	(2)	(3)
Trade and other payables, excluding interest, dividends and derivatives	(4,752)	(4,752)	(4,752)	_	_	
Derivative financial assets and (liabilities)						
Interest rate swaps used for hedge accounting (net)	(86)	(32)	(84)	40	12	_
Forward exchange contracts used for hedge accounting (net)	35	36	34	2	_	_
Commodity derivatives used for hedge accounting (net)	(26)	(26)	(24)	(2)	_	_
Derivatives not used for hedge accounting (net)	(7)	(7)	(7)	_	_	_
	(17,015)	(21,002)	(9,175)	(1,439)	(3,681)	(6,707)

The total carrying amount and contractual cash flows of derivatives are included in trade and other receivables (refer to note 20), other investments (refer to note 17), trade and other payables (refer to note 31) and non-current non-interest-bearing liabilities (refer to note 25).

Market risk

Market risk is the risk that changes in market prices, such as foreign exchange rates, interest rates, commodity prices and equity prices, will adversely affect HEINEKEN's income or the value of its holdings of financial instruments. The objective of market risk management is to manage and control market risk exposures within acceptable parameters, while optimising the return on risk.

HEINEKEN uses derivatives in the ordinary course of business, and also incurs financial liabilities, in order to manage market risks. Generally, HEINEKEN seeks to apply hedge accounting or make use of natural hedges in order to minimise the effects of foreign currency fluctuations in profit or loss.

32. Financial risk management and financial instruments continued

Derivatives that can be used are interest rate swaps, forward rate agreements, caps and floors, commodity swaps, spot and forward exchange contracts and options. Transactions are entered into with a limited number of counterparties with strong credit ratings. Foreign currency, interest rate and commodity hedging operations are governed by internal policies and rules approved and monitored by the Executive Board.

Foreign currency risk

HEINEKEN is exposed to foreign currency risk on (future) sales, (future) purchases, borrowings and dividends that are denominated in a currency other than the respective functional currencies of HEINEKEN entities. The main currencies that give rise to this risk are the US dollar, Euro and British pound.

In managing foreign currency risk, HEINEKEN aims to reduce the impact of short-term fluctuations on earnings. Over the longer term, however, permanent changes in foreign exchange rates would have an impact on profit.

HEINEKEN hedges up to 90 per cent of its mainly intra-HEINEKEN US dollar cash flows on the basis of rolling cash flow forecasts in respect to forecast sales and purchases. Cash flows in other foreign currencies are also hedged on the basis of rolling cash flow forecasts. HEINEKEN mainly uses forward exchange contracts to hedge its foreign currency risk. The majority of the forward exchange contracts have maturities of less than one year after the balance sheet date.

HEINEKEN has a clear policy on hedging transactional exchange risks, which postpones the impact on financial results. Translation exchange risks are hedged to a limited extent, as the underlying currency positions are generally considered to be long term in nature. The result of the net investment hedging is recognised in the translation reserve, as can be seen in the consolidated statement of comprehensive income.

It is HEINEKEN's policy to provide intra-HEINEKEN financing in the functional currency of subsidiaries where possible to prevent foreign currency exposure on a subsidiary level. The resulting exposure at Group level is hedged by means of forward exchange contracts. Intra-HEINEKEN financing in foreign currencies is mainly in British pounds, US dollars, Swiss francs and Polish zloty. In some cases, HEINEKEN elects to treat intra-HEINEKEN financing with a permanent character as equity and does not hedge the foreign currency exposure.

The principal amounts of HEINEKEN's US dollar, British pound, Nigerian naira, Singapore dollar bank loans and bond issues are used to hedge local operations, which generate cash flows that have the same respective functional currencies or have functional currencies that are closely correlated. Corresponding interest on these borrowings is also denominated in currencies that match the cash flows generated by the underlying operations of HEINEKEN. This provides an economic hedge without derivatives being entered into.

In respect of other monetary assets and liabilities denominated in currencies other than the functional currencies of the Company and the various foreign operations, HEINEKEN ensures that its net exposure is kept to an acceptable level by buying or selling foreign currencies at spot rates when necessary to address short-term imbalances.

Exposure to foreign currency risk

HEINEKEN's transactional exposure to the British pound, US dollar and Euro was as follows based on notional amounts. The Euro column relates to transactional exposure to the Euro within subsidiaries which are reporting in other currencies.

In millions	EUR	GBP	2014 USD	EUR	GBP	2013 USD
Financial assets						
Trade and other receivables	14	12	44	15	_	37
Cash and cash equivalents	98	1	93	90	_	158
Intragroup assets	14	464	4,727	12	461	4,556
Financial liabilities						
Interest bearing liabilities	(17)	(878)	(5,464)	(12)	(855)	(6,183)
Non-interest-bearing liabilities	(1)	_	(1)	(13)	_	(3)
Trade and other payables	(135)	(9)	(93)	(105)	(1)	(124)
Intragroup liabilities	(728)	1	(706)	(414)	(3)	(282)
Gross balance sheet exposure	(755)	(409)	(1,400)	(427)	(398)	(1,841)
Estimated forecast sales next year	186	_	1,373	167	_	1,408
Estimated forecast purchases next year	(1,739)	(2)	(1,562)	(1,559)	(10)	(1,533)
Gross exposure	(2,308)	(411)	(1,589)	(1,819)	(408)	(1,966)
Net notional amount forward exchange contracts	99	396	950	(373)	397	1,533
Net exposure	(2,209)	(15)	(639)	(2,192)	(11)	(433)
Sensitivity analysis						
Equity	(35)	(1)	(31)	9	_	15
Profit or loss	<u>(6)</u>	<u>(1)</u>	(2)	(1)		(6)

32. Financial risk management and financial instruments continued

Included in the US dollar amounts are intra-HEINEKEN cash flows.

Sensitivity analysis

A 10 per cent strengthening of the British pound and US dollar against the Euro or, in case of the Euro, a strengthening of the Euro against all other currencies as at 31 December would have affected the value of financial assets and liabilities recorded on the balance sheet and would have therefore decreased (increased) equity and profit by the amounts shown above. This analysis assumes that all other variables, in particular interest rates, remain constant.

A 10 per cent weakening of the British pound and US dollar against the Euro or, in case of the Euro, a weakening of the Euro against all other currencies as at 31 December would have had the equal but opposite effect on the basis that all other variables remain constant.

Interest rate risk

In managing interest rate risk, HEINEKEN aims to reduce the impact of short-term fluctuations on earnings. Over the longer term, however, permanent changes in interest rates would have an impact on profit.

HEINEKEN opts for a mix of fixed and variable interest rates in its financing operations, combined with the use of interest rate instruments. Currently, HEINEKEN's interest rate position is more weighted towards fixed than floating. Interest rate instruments that can be used are interest rate swaps, forward rate agreements, caps and floors.

Swap maturity follows the maturity of the related loans and borrowings which have swap rates for the fixed leg ranging from 3.8 to 7.3 per cent (2013: from 3.6 to 7.3 per cent).

Interest rate risk - profile

At the reporting date, the interest rate profile of HEINEKEN's interest-bearing financial instruments was as follows:

In millions of EUR	2014	2013
Fixed rate instruments		
Financial assets	99	96
Financial liabilities	(10,225)	(11,017)
Net interest rate swaps	56	471
	(10,070)	(10,450)
Variable rate instruments		
Financial assets	917	1,488
Financial liabilities	(1,532)	(1,153)
Net interest rate swaps	(56)	(471)
	(671)	(136)

32. Financial risk management and financial instruments continued

Fair value sensitivity analysis for fixed rate instruments

HEINEKEN applies fair value and cash flow hedge accounting on certain fixed rate financial liabilities and designates derivatives (interest rate swaps) as hedging instruments. The fixed rate financial liabilities that were accounted for at fair value through profit and loss and the designated interest rate swaps were repaid/settled in 2014. The termination of these fair value hedges did not have a material impact on profit and loss.

A change of 100 basis points in interest rates would have increased (decreased) equity by EUR nil million (2013: EUR 5 million).

Cash flow sensitivity analysis for variable rate instruments

A change of 100 basis points in interest rates constantly applied during the reporting period would have increased (decreased) equity and profit or loss by the amounts shown below (after tax). This analysis assumes that all other variables, in particular foreign currency rates, remain constant and excludes any possible change in fair value of derivatives at period-end because of a change in interest rates. The analysis is performed on the same basis as for 2013.

	Profit or	loss	Equit	у
In millions of EUR	100 bp increase	100 bp decrease	100 bp increase	100 bp decrease
31 December 2014				
Variable rate instruments	(5)	5	(5)	5
Net interest rate swaps	_	-	-	_
Cash flow sensitivity (net)	<u>(5)</u>	5	<u>(5)</u>	5
31 December 2013				
Variable rate instruments	3	(3)	3	(3)
Net interest rate swaps	(4)	4	(4)	4
Cash flow sensitivity (net)	(1)	1	(1)	1

Commodity price risk

Commodity price risk is the risk that changes in commodity prices will affect HEINEKEN's income. The objective of commodity price risk management is to manage and control commodity risk exposures within acceptable parameters, while optimising the return on risk. The main commodity exposure relates to the purchase of cans, glass bottles, malt and utilities. Commodity price risk is in principle addressed by negotiating fixed prices in supplier contracts with various contract durations. So far, commodity hedging with financial counterparties by HEINEKEN has been limited to aluminium hedging and to a limited extent gas and grains hedging, which are done in accordance with risk policies. HEINEKEN does not enter into commodity contracts other than to meet HEINEKEN's expected usage and sale requirements. As at 31 December 2014, the market value of commodity swaps was EUR10 million negative (2013: EUR26 million negative).

Sensitivity analysis for aluminium hedges

The table below shows an estimated impact of 10 per cent change in the market price of aluminium.

		Equity
In millions of EUR	10 per cent increase	10 per cent decrease
31 December 2014		
Aluminium hedges	34	(34)

Cash flow hedges

The following table indicates the periods in which the cash flows associated with derivatives that are cash flow hedges are expected to occur:

32. Financial risk management and financial instruments continued

In millions of EUR Interest rate swaps:	Carrying amount	Expected cash flows	Less than 1 year	1-2 years	2-5 years	2014 More than 5 years
Assets	166	1,701	605	82	1,014	_
Liabilities	(3)	(1,463)	(509)	(70)	(884)	_
Forward exchange contracts:						
Assets	24	1,541	1,394	147	_	_
Liabilities	(88)	(1,607)	(1,454)	(153)	_	
Commodity derivatives:						
Assets	5	9	6	2	1	_
Liabilities	(15)	(19)	(13)	(5)	(1)	_
	89	162	29	3	130	

The periods in which the cash flows associated with forward exchange contracts that are cash flow hedges are expected to impact profit or loss is on average two months earlier than the occurrence of the cash flows as in the above table.

In millions of EUR	Carrying amount	Expected cash flows	Less than 1 year	1-2 years	2-5 years	2013 More than 5 years
Interest rate swaps:						
Assets	63	1,607	79	561	967	
Liabilities	(45)	(1,543)	(79)	(509)	(955)	_
Forward exchange contracts:						
Assets	39	643	530	113	_	_
Liabilities	(4)	(607)	(496)	(111)	_	_
Commodity derivatives:						
Assets	_			_	_	_
Liabilities	(26)	(26)	(24)	(2)	_	_
	27	74	10	52	12	

Net investment hedges

HEINEKEN hedges its investments in certain subsidiaries by entering local currency denominated borrowings, which mitigate the foreign currency translation risk arising from the subsidiaries net assets. These borrowings are designated as a net investment hedge. The fair value of these borrowings at 31 December 2014 was EUR520 million (2013: EUR273 million), and no ineffectiveness was recognised in profit and loss in 2014 (2013: nil).

Capital management

There were no major changes in HEINEKEN's approach to capital management during the year. The Executive Board's policy is to maintain a strong capital base so as to maintain investor, creditor and market confidence and to sustain future development of the business and acquisitions. Capital is herein defined as equity attributable to equity holders of the Company (total equity minus non-controlling interests).

HEINEKEN is not subject to externally imposed capital requirements other than the legal reserves explained in note 22. Shares are purchased to meet the requirements of the share-based payment awards, as further explained in note 29.

Fair values

The fair values of financial assets and liabilities that differ from the carrying amounts shown in the statement of financial position are as follows:

32. Financial risk management and financial instruments continued

In millions of EUR	Carrying amount 2014	Fair value 2014	Carrying amount 2013	Fair value 2013
Bank loans	(540)	(540)	(711)	(711)
Unsecured bond issues	(8,769)	(9,296)	(8,987)	(8,951)
Finance lease liabilities	(15)	(15)	(9)	(9)
Other interest-bearing liabilities	(1,275)	(1,275)	(1,742)	(1,742)

Basis for determining fair values

The significant methods and assumptions used in estimating the fair values of financial instruments reflected in the table above are discussed in note 4.

Fair value hierarchy

The tables below present the financial instruments accounted for at fair value and amortised cost by level of the following fair value measurement hierarchy:

- Quoted prices (unadjusted) in active markets for identical assets or liabilities (level 1)
- Inputs other than quoted prices included within level 1 that are observable for the asset or liability, either directly (that is, as prices) or indirectly (that is, derived from prices) (level 2)
- · Inputs for the asset or liability that are not based on observable market data (unobservable inputs) (level 3)

31 December 2014	Level 1	Level 2	Level 3
Available-for-sale investments	99	86	68
Non-current derivative assets	_	97	_
Current derivative assets	-	122	_
Investments held for trading	13	_	_
	112	305	68
Non-current derivative liabilities		(8)	_
Loans and borrowings	(9,296)	(1,829)	_
Current derivative liabilities		(104)	_
	(9,296)	(1,941)	_
			
31 December 2013	Level 1	Level 2	Level 3
Available-for-sale investments	120	68	59
Non-current derivative assets		67	_
Current derivative assets	_	45	_
Investments held for trading	11	_	_
	131	180	59
Non-current derivative liabilities		(47)	_
Loans and borrowings	(8,951)	(2,461)	_
Current derivative liabilities		(149)	_
	(8.951)	(2.657)	_

32. Financial risk management and financial instruments continued

There were no transfers between level 1 and level 2 of the fair value hierarchy during the period ended 31 December 2014.

Level 2

HEINEKEN determines level 2 fair values for over-the-counter securities based on broker quotes. The fair values of simple over-the-counter derivative financial instruments are determined by using valuation techniques. These valuation techniques maximise the use of observable market data where available.

The fair value of derivatives is calculated as the present value of the estimated future cash flows based on observable interest yield curves, basis spread and foreign exchange rates. These calculations are tested for reasonableness by comparing the outcome of the internal valuation with the valuation received from the counterparty. Fair values reflect the credit risk of the instrument and include adjustments to take into account the credit risk of HEINEKEN and counterparty when appropriate.

Level 3

Details of the determination of level 3 fair value measurements as at 31 December 2014 are set out below:

In millions of EUR_	2014	2013
Available-for-sale investments based on level 3		
Balance as at 1 January	59	134
Fair value adjustments recognised in other comprehensive income	10	16
Disposals	(1)	(1)
Transfers	_	(90)
Balance as at 31 December	68	59

The fair values for the level 3 available-for-sale investments are based on the financial performance of the investments and the market multiples of comparable equity securities.

33. Off-balance sheet commitments

In millions of EUR	Total 2014	Less than 1 year	1-5 years	More than 5 years	Total 2013
Lease & operational lease commitments	993	155	319	519	701
Property, plant and equipment ordered	158	154	4	_	160
Raw materials purchase contracts	3,400	1,396	1,766	238	4,526
Other off-balance sheet obligations	2,008	530	913	565	2,279
Off-balance sheet obligations	6,559	2,235	3,002	1,322	7,666
Undrawn committed bank facilities	2,871	5	2,866		2,397

 $HEINEKEN\ leases\ buildings,\ cars\ and\ equipment\ in\ the\ ordinary\ course\ of\ business.$

Raw material contracts include long-term purchase contracts with suppliers in which prices are fixed or will be agreed based upon predefined price formulas. These contracts mainly relate to malt, bottles and cans.

During the year ended 31 December 2014, EUR291 million (2013: EUR282 million, 2012:EUR265 million) was recognised as an expense in profit or loss in respect of operating leases and rent.

Other off-balance sheet obligations mainly include distribution, rental, service and sponsorship contracts.

Committed bank facilities are credit facilities on which a commitment fee is paid as compensation for the bank's requirement to reserve capital. The bank is legally obliged to provide the facility under the terms and conditions of the agreement.

34. Contingencies

Brazil

As part of the acquisition of the beer operations of FEMSA in 2010, HEINEKEN inherited existing legal proceedings with labour unions, tax authorities and other parties of its, now wholly-owned, subsidiaries Cervejarias Kaiser Brasil and Cervejarias Kaiser Nordeste (jointly, Heineken Brasil). The proceedings have arisen in the ordinary course of business and are common to the current economic and legal environment of Brazil. The proceedings have partly been provided for (refer to note 30). The contingent amount being claimed against Heineken Brasil resulting from such proceedings as at 31 December 2014 is EUR620 million. Such contingencies were classified by legal counsel as less than probable of being settled against Heineken Brasil, but more than remote. However, HEINEKEN believes that the ultimate resolution of such legal proceedings will not have a material adverse effect on its consolidated financial position or result of operations. HEINEKEN does not expect any significant liability to arise from these contingencies. A significant part of the aforementioned contingencies (EUR355 million) is tax-related and qualifies for indemnification by FEMSA (refer to note 17).

As is customary in Brazil, Heineken Brasil has been requested by the tax authorities to collateralise tax contingencies currently in litigation amounting to EUR399 million by either pledging fixed assets or entering into available lines of credit which cover such contingencies.

Guarantees

		Less than		More than	
In millions of EUR	<u>Total 2014</u>	1 year	1-5 years	5 years	Total 2013
Guarantees to banks for loans (to third parties)	354	152	190	12	280
Other guarantees	592	222	291	79	423
Guarantees	946	374	481	91	703

Guarantees to banks for loans relate to loans to customers, which are given to external parties in the ordinary course of business of HEINEKEN. HEINEKEN provides guarantees to the banks to cover the risk related to these loans.

35. Related parties

Identification of related parties

HEINEKEN's parent company is Heineken Holding N.V. HEINEKEN's ultimate controlling party is Mrs. de Carvalho-Heineken. Our shareholder structure is set out in the section 'Shareholder Information'.

In addition, HEINEKEN has related party relationships with its associates and joint ventures (refer to note 16), HEINEKEN pension funds (refer to note 28), Fomento Económico Mexicano, S.A.B. de C.V. (FEMSA), employees (refer to note 25) and with its key management personnel (the Executive Board and the Supervisory Board).

Key management remuneration

In millions of EUR	2014	2013	2012
Executive Board	15.4	10.0	6.8
Supervisory Board	1.0	1.0	1.0
Total	16.4	11.0	7.8

Executive Board

The remuneration of the members of the Executive Board comprises a fixed component and a variable component. The variable component is made up of a Short-Term Variable pay (STV) and a Long-Term Variable award (LTV). The STV is based on financial and operational measures (75 per cent) and on individual leadership measures (25 per cent) as set by the Supervisory Board. It is partly paid out in shares that are blocked for a period of five calendar years. After the five calendar years, HEINEKEN will match the blocked shares 1:1 which we refer to as the matching share entitlement. For the LTV award refer to note 29.

As at 31 December 2014, Mr. Jean-François van Boxmeer held 117,889 Company shares and Mr. René Hooft Graafland held 58,975 (2013: Mr. Jean-François van Boxmeer 97,829 and Mr. René Hooft Graafland 49,962 shares). Mr. René Hooft Graafland held 3,052 ordinary shares of Heineken Holding N.V. as at 31 December 2014 (2013: 3,052 ordinary shares).

Total1

35. Related parties continued

		2014	
The state of the s	J.F.M.L. van	D.R. Hooft	
In thousands of EUR	Boxmeer	Graafland	Total
, and the state of	1,150	650	1,800
Short-Term Variable pay	2,769	1,118	3,887
Matching share entitlement	640	517	1,157
Long-Term Variable award	2,972	1,690	4,662
APB bonus and retention	750		750
Pension contributions	709	387	1,096
Termination benefit ¹	_	2,000	2,000
Total 1	8,990	6,362	15,352
		2013	
	J.F.M.L. van	D.R. Hooft	
In thousands of EUR	Boxmeer	Graafland	Total
Fixed salary	1,150	650	1,800
Short-Term Variable pay	1,127	455	1,582
Matching share entitlement	564	228	792
Long-Term Variable award	475	227	702
APB bonus and retention	3,039	1,300	4,339
Pension contributions	470	277	747
Termination benefit	_	_	_
Total ¹	6,825	3,137	9,962
		·	
		2012	
	J.F.M.L. van	2012 D.R. Hooft	
In thousands of EUR	Boxmeer	Graafland	Total
Fixed salary	1,050	650	1,700
Short-Term Variable Pay	1,361	602	1,963
Matching share entitlement	681	301	982
Long-Term Variable award	912	477	1,389
APB bonus and retention	_	_	_
Pension contributions	496	318	814
Termination benefit	_	_	_

In 2013 and 2012, the Dutch Government applied an additional tax levy of 16 per cent over 2013 (2012: 16 per cent) taxable income above EUR150,000. This tax levy related to remuneration over 2013 for the Executive Board is EUR1.5 million (2012: EUR0.8 million). In 2014, an estimated tax penalty of EUR1.5 million by the Dutch tax authorities was recognised in relation to the termination agreement of Mr. René Hooft Graafland. Both taxes are an expense to the employer and therefore not included in the tables above

4,500

2,348

6,848

The matching share entitlements for each year are based on the performance in that year. The CEO and CFO have chosen to invest 25 and 50 per cent, respectively, of their STV for 2014 into Heineken N.V. shares (investment shares); in 2013 and 2012 both the CEO and CFO invested 50 per cent. The corresponding matching shares vest immediately and as such a fair value of EUR1.2 million was recognised in the 2014 income statement (2013: EUR0.8 million, 2012: EUR1.0 million). The matching share entitlements are not dividend-bearing during the five calendar year holding period of the investment shares. The fair value has been adjusted for expected dividends by applying a discount based on our dividend policy and historical dividend payouts, during the vesting period.

In 2013, the CEO and CFO were rewarded with an extraordinary share award of EUR2.52 million for the CEO (45,893 shares gross) and EUR1.3 million for the CFO (23,675 shares gross) for the successful acquisition of Asia Pacific Breweries Limited. The awarded Heineken N.V. shares vested immediately and remain blocked for a period of five years from the grant date. Furthermore, the Supervisory Board granted a retention share award to the CEO in 2013, to the value of EUR1.5 million (27,317 share entitlements gross). Two years after the grant date the share award will vest and be converted into Heineken N.V. shares. A three-year holding restriction then applies to these shares. In 2014, an expense of EUR750,000 (2013: EUR500,000) is recognised for the retention award.

Resignation of Mr. René Hooft Graafland as a member of the Executive Board and CFO in 2015

Mr. René Hooft Graafland will resign from the Executive Board as from 24 April 2015 and his employment contract ends 1 May 2015. A severance payment of EUR2 million will be made upon resignation and is recognised in the 2014 income statement. This resignation is considered a retirement under the LTV plan rules, which implies that unvested LTV awards as of 1 May 2015 will continue to vest at their regular vesting dates, insofar and to the extent that predetermined performance conditions are met.

35. Related parties continued

As a result, the expenses for the LTV awards 2013-2015 and 2014-2016 have been accelerated from their usual rate of one-third per year to a rate which ensures full expensing on 1 May 2015 rather than on 31 December 2015 and 2016. The impact of this acceleration in expensing for Mr. René Hooft Graafland is approximately EUR0.2 million.

35. Related parties continued

Supervisory Board

The individual members of the Supervisory Board received the following remuneration:

In thousands of EUR	2014	2013^{1}	2012 ¹
G.J. Wijers ²	163	136	56
C.J.A. van Lede ³	_	51	166
J.A. Fernández Carbajal	105	108	105
M. Das	88	88	85
M.R. de Carvalho	141	141	141
J.M. Hessels ⁴	_	_	23
J.M. de Jong ⁵	25	86	86
A.M. Fentener van Vlissingen	91	90	86
M.E. Minnick	83	80	73
V.C.O.B.J. Navarre	73	75	78
J.G. Astaburuaga Sanjinés	95	95	98
H. Scheffers ⁶	81	51	_
J.M. Huët ⁷	58	_	_
Total	1,003	1,001	997

Updated to include intercontinental travel allowance

Mr. Michel de Carvalho held 100,008 shares of Heineken N.V. as at 31 December 2014 (2013: 100,008 shares, 2012: 8 shares). As at 31 December 2014 and 2013, the Supervisory Board members did not hold any of the Company's bonds or option rights. Mr. Michel de Carvalho held 100,008 ordinary shares of Heineken Holding N.V. as at 31 December 2014 (2013: 100,008 ordinary shares, 2012: Mr. Kees van Lede 2,656 and Mr. Michel de Carvalho 8 shares).

Other related party transactions

	Trai	ransaction value		Balance outstanding as at 31 December		
In millions of EUR	2014	2013	2012	2014	2013	2012
Sale of products, services and royalties						
To associates and joint ventures	75	70	107	21	26	31
To FEMSA	857	699	649	136	129	114
	932	769	756	157	155	145
Raw materials, consumables and services						
Goods for resale – joint ventures	_	_	_	_	_	_
Other expenses – joint ventures	_	_	_	_	_	_
Other expenses FEMSA	201	142	175	46	25	27
	201	142	175	46	25	27

Appointed as Chairman as at 25 April 2013

Stepped down as at 25 April 2013

Stepped down as at 19 April 2012

Stepped down as at 19 April 2012

Stepped down as at 24 April 2014

Appointed as at 25 April 2013

Appointed as at 24 April 2014

35. Related parties continued

Heineken Holding N.V.

In 2014, an amount of EUR744,285 (2013: EUR757,719, 2012: EUR694,065) was paid to Heineken Holding N.V. for management services for HEINEKEN.

This payment is based on an agreement of 1977 as amended in 2001, providing that Heineken N.V. reimburses Heineken Holding N.V. for its costs. Best practice provision III.6.4 of the Dutch Corporate Governance Code of 10 December 2008 has been observed in this regard.

FEMSA

As consideration for HEINEKEN's acquisition of the beer operations of Fomento Económico Mexicano, S.A.B. de C.V. (FEMSA), FEMSA became a major shareholder of Heineken N.V. Therefore, several existing contracts between FEMSA and former FEMSA-owned companies acquired by HEINEKEN have become related party contracts.

In April, HEINEKEN entered into a sale and leaseback transaction with FEMSA relating to logistics assets in Mexico. The proceeds of the transaction amounted to EUR 15 million. The relating operating lease expenses are included in Other Expenses – FEMSA.

36. HEINEKEN entities

Control of HEINEKEN

The shares and options of the Company are traded on Euronext Amsterdam, where the Company is included in the main AEX Index. Heineken Holding N.V. Amsterdam has an interest of 50.005 per cent in the issued capital of the Company. The financial statements of the Company are included in the consolidated financial statements of Heineken Holding N.V.

A declaration of joint and several liability pursuant to the provisions of Section 403, Part 9, Book 2, of the Dutch Civil Code has been issued with respect to legal entities established in the Netherlands. The list of the legal entities for which the declaration has been issued is disclosed in the Heineken N.V. stand-alone financial statements.

Pursuant to the provisions of Article 17 (1) of the Republic of Ireland Companies (Amendment) Act 1986, the Company issued irrevocable guarantees in respect of the financial year from 1 January 2014 up to and including 31 December 2014 in respect of the liabilities referred to in Article 5(c)(ii) of the Republic of Ireland Companies (Amendment) Act 1986 of the wholly-owned subsidiary companies Heineken Ireland Limited, Heineken Ireland Sales Limited, West Cork Bottling Limited, Western Beverages Limited, Beamish & Crawford Limited and Nash Beverages Limited.

Significant subsidiaries

Set out below are HEINEKEN's significant subsidiaries at 31 December 2014. The subsidiaries as listed below are held by the Company and the proportion of ownership interests held equals the proportion of the voting rights held by HEINEKEN. The country of incorporation or registration is also their principal place of business.

There were no significant changes to the HEINEKEN structure and ownership interests except those disclosed in note 6.

		% of ownership	
	Country of incorporation	2014	2013
Heineken International B.V.	The Netherlands	100%	100%
Heineken Brouwerijen B.V.	The Netherlands	100%	100%
Heineken Nederland B.V.	The Netherlands	100%	100%
Cuauhtémoc Moctezuma Holding, S.A. de C.V.	Mexico	100%	100%
Cervejarias Kaiser Brasil S.A.	Brazil	100%	100%
Heineken France S.A.S.	France	100%	100%
Nigerian Breweries Plc.	Nigeria	54.3%	54.1%
Heineken USA Inc.	United States	100%	100%
Heineken UK Ltd	United Kingdom	100%	100%
Heineken España S.A.	Spain	99.8%	99.4%
Heineken Italia S.p.A.	Italy	100%	100%
Brau Union Österreich AG	Austria	100%	100%
Grupa Zywiec S.A.	Poland	65.2%	65.2%
LLC Heineken Breweries	Russia	100%	100%
Vietnam Brewery Ltd.	Vietnam	60%	60%

36. HEINEKEN entities continued

Summarised financial information on subsidiaries with material non-controlling interests

On 31 December 2014, Nigerian Breweries Plc. completed the merger with Consolidated Breweries Ltd. HEINEKEN's shareholding in Nigerian Breweries Plc. increased from 54.10 per cent to 54.29 per cent as a result of the merger. The transaction was treated as a common control transaction in the HEINEKEN consolidated financial statements. Locally, the acquisition is accounted for as a business combination, hence there are differences between the values below and the statutory financial statements of Nigerian Breweries Plc. The NCI in Nigerian Breweries Plc. is dispersed without any shareholder having an interest of more than 16 per cent.

Set out below is the summarised financial information for Nigerian Breweries Plc. which has a non-controlling interest material to HEINEKEN.

In millions of EUR		2014	2013
Summarised Balance Sheet			
Current			
Assets		274	213
Liabilities		(554)	(469)
Total current net assets		(280)	(256)
Non-current			·
Assets		943	726
Liabilities		(303)	(184)
Total non-current net assets		640	542
In millions of EUR_	2014	2013	2012
Summarised Income Statement			
Revenue	1,281	1,302	1,264
Profit before income tax	297	303	277
Income tax	(97)	(95)	(88)
Net profit from continuing operations	200	208	189
Net profit from discontinuing operations	_	_	_
Other comprehensive income/(loss)	1	(18)	9
Total comprehensive income	201	190	198
Total comprehensive income attributable to NCI	92	87	91
Dividend paid to NCI	82	42	42
In millions of EUR	2014	2013	2012
Summarised Cash Flow	40=	=20	200
Cash flow from operating activities	405	530	360
Interest paid	(13)	(25)	(30)
Income tax paid	(115)	(81)	(99)
Net cash generated from operating activities	277	424	231
Net cash used in Investing activities	(162)	(157)	(181)
Net cash used in financing activities	(145)	(268)	(110)
Net change in cash and cash equivalents	(30)	(1)	(60)
Exchange difference	3	(1)	5

37. Subsequent events

No subsequent events occurred that are significant to HEINEKEN.

Executive and Supervisory Board statement

The members of the Supervisory Board signed the financial statements in order to comply with their statutory obligation pursuant to Article 2:101, paragraph 2, of the Dutch Civil Code.

The members of the Executive Board signed the financial statements in order to comply with their statutory obligation pursuant to Article 2:101, paragraph 2, of the Dutch Civil Code and Article 5:25c, paragraph 2 sub c, of the Financial Markets Supervision Act.

Executive Board Amsterdam, 10 February 2015 Supervisory Board Van Boxmeer Wijers Hooft Graafland Fernández Carbajal Das de Carvalho

Fentener van Vlissingen

Minnick

Astaburuaga Sanjinés

Scheffers

Huët

Navarre

Significant Subsidiaries

The following table sets forth our significant subsidiaries as of December 31, 2014:

Name of Company	Jurisdiction of Establishment	Percentage Owned
CIBSA:	Mexico	100.0%
Coca-Cola FEMSA	Mexico	47.9%(1)
Emprex:	Mexico	100.0%
FEMSA Comercio	Mexico	100.0%
CB Equity ⁽²⁾	United Kingdom	100.0%

⁽¹⁾ Percentage of capital stock. FEMSA, through CIBSA, owns 63.0% of the shares of Coca-Cola FEMSA with full voting rights.

⁽²⁾ Ownership in CB Equity held through various FEMSA subsidiaries. CB Equity holds our Heineken N.V and Heineken Holding N.V. shares.

Certification

I, Carlos Salazar Lomelín, certify that:

- 1. I have reviewed this annual report on Form 20-F of Fomento Económico Mexicano, S.A.B. de C.V.;
- 2. Based on my knowledge, this report does not contain any untrue statement of a material fact or omit to state a material fact necessary to make the statements made, in light of the circumstances under which such statements were made, not misleading with respect to the period covered by this report;
- 3. Based on my knowledge, the financial statements, and other financial information included in this report, fairly present in all material respects the financial condition, results from operations and cash flows of the company as of, and for, the periods presented in this report;
- 4. The company's other certifying officer(s) and I are responsible for establishing and maintaining disclosure controls and procedures (as defined in Exchange Act Rules 13a-15(e) and 15d-15(e)) and internal control over financial reporting (as defined in Exchange Act Rules 13a-15(f) and 15d-15(f)) for the company and have:
 - (a) Designed such disclosure controls and procedures, or caused such disclosure controls and procedures to be designed under our supervision, to ensure that material information relating to the company, including its consolidated subsidiaries, is made known to us by others within those entities, particularly during the period in which this report is being prepared;
 - (b) Designed such internal control over financial reporting, or caused such internal control over financial reporting to be designed under our supervision, to provide reasonable assurance regarding the reliability of financial reporting and the preparation of financial statements for external purposes in accordance with generally accepted accounting principles;
 - (c) Evaluated the effectiveness of the company's disclosure controls and procedures and presented in this report our conclusions about the effectiveness of the disclosure controls and procedures, as of the end of the period covered by this report based on such evaluation; and
 - (d) Disclosed in this report any change in the company's internal control over financial reporting that occurred during the period covered by the annual report that has materially affected, or is reasonably likely to materially affect, the company's internal control over financial reporting; and
- 5. The company's other certifying officer(s) and I have disclosed, based on our most recent evaluation of internal control over financial reporting, to the company's auditors and the audit committee of the company's board of directors (or persons performing the equivalent functions):
 - (a) All significant deficiencies and material weaknesses in the design or operation of internal control over financial reporting which are reasonably likely to adversely affect the company's ability to record, process, summarize and report financial information; and
 - (b) Any fraud, whether or not material, that involves management or other employees who have a significant role in the company's internal control over financial reporting.

Date: April 21, 2015

By: /s/ Carlos Salazar Lomelín

Carlos Salazar Lomelín Chief Executive Officer

Certification

- I, Daniel Alberto Rodriguez Cofré, certify that:
 - 1. I have reviewed this annual report on Form 20-F of Fomento Económico Mexicano, S.A.B. de C.V.;
 - 2. Based on my knowledge, this report does not contain any untrue statement of a material fact or omit to state a material fact necessary to make the statements made, in light of the circumstances under which such statements were made, not misleading with respect to the period covered by this report;
 - 3. Based on my knowledge, the financial statements, and other financial information included in this report, fairly present in all material respects the financial condition, results from operations and cash flows of the company as of, and for, the periods presented in this report;
 - 4. The company's other certifying officer(s) and I are responsible for establishing and maintaining disclosure controls and procedures (as defined in Exchange Act Rules 13a-15(e) and 15d-15(e)) and internal control over financial reporting (as defined in Exchange Act Rules 13a-15(f) and 15d-15(f)) for the company and have:
 - (a) Designed such disclosure controls and procedures, or caused such disclosure controls and procedures to be designed under our supervision, to ensure that material information relating to the company, including its consolidated subsidiaries, is made known to us by others within those entities, particularly during the period in which this report is being prepared;
 - (b) Designed such internal control over financial reporting, or caused such internal control over financial reporting to be designed under our supervision, to provide reasonable assurance regarding the reliability of financial reporting and the preparation of financial statements for external purposes in accordance with generally accepted accounting principles;
 - (c) Evaluated the effectiveness of the company's disclosure controls and procedures and presented in this report our conclusions about the effectiveness of the disclosure controls and procedures, as of the end of the period covered by this report based on such evaluation; and
 - (d) Disclosed in this report any change in the company's internal control over financial reporting that occurred during the period covered by the annual report that has materially affected, or is reasonably likely to materially affect, the company's internal control over financial reporting; and
 - 5. The company's other certifying officer(s) and I have disclosed, based on our most recent evaluation of internal control over financial reporting, to the company's auditors and the audit committee of the company's board of directors (or persons performing the equivalent functions):
 - (a) All significant deficiencies and material weaknesses in the design or operation of internal control over financial reporting which are reasonably likely to adversely affect the company's ability to record, process, summarize and report financial information; and
 - (b) Any fraud, whether or not material, that involves management or other employees who have a significant role in the company's internal control over financial reporting.

Date: April 21, 2015

By: /s/ Daniel Alberto Rodriguez Cofré
Daniel Alberto Rodriguez Cofré
Chief Financial Officer

Certification Pursuant to Section 906 of the Sarbanes-Oxley Act of 2002 (Subsections (a) and (b) of Section 1350, Chapter 63 of Title 18, United States Code)

Pursuant to section 906 of the Sarbanes-Oxley Act of 2002 (subsections (a) and (b) of section 1350, chapter 63 of title 18, United States Code), each of the undersigned officers of Fomento Económico Mexicano, S.A.B. de C.V. (the "Company"), does hereby certify, to such officer's knowledge, that:

The Annual Report on form 20-F for the year ended December 31, 2014 (the "Form 20-F") of the Company fully complies with the requirements of section 13(a) or 15(d) of the Securities Exchange Act of 1934 and information contained in the Form 20-F fairly presents, in all material respects, the financial condition and results from operations of the Company.

Date: April 21, 2015

By: /s/ Carlos Salazar Lomelín

Carlos Salazar Lomelín Chief Executive Officer

Date: April 21, 2015

By: /s/ Daniel Alberto Rodriguez Cofré

Daniel Alberto Rodriguez Cofré Chief Financial Officer

Exh. 13.1-1

CONSENT OF INDEPENDENT REGISTERED PUBLIC ACCOUNTING FIRM

We consent to the incorporation by reference in the Registration Statement (Form F-3, No. 333-187806) of Fomento Económico Mexicano, S.A.B. de C.V., of our reports dated April 21, 2015, with respect to the consolidated financial statements of Fomento Económico Mexicano, S.A.B. de C.V. and subsidiaries and the effectiveness of internal control over financial reporting of Fomento Económico Mexicano, S.A.B. de C.V. and subsidiaries included in its Annual Report on Form 20-F, for the year ended December 31, 2014.

A member practice of Ernst & Young Global
/s/ Agustin Aguilar Laurents
Agustin Aguilar Laurents

Mancera, S.C.

Monterrey, Mexico April 21, 2015

Consent of Independent Registered Public Accounting Firm

The Executive Board Heineken N.V.

We consent to the incorporation by reference in the registration statement (No. 333-187806) on Form F-3 of Fomento Económico Mexicano, S.A.B. de C.V. of our report dated February 10, 2015, with respect to the consolidated statements of financial position of Heineken N.V. and subsidiaries as of December 31, 2014 and 2013, and the related consolidated income statements, consolidated statements of comprehensive income, consolidated statements of cash flows, and consolidated statements of changes in equity for each of the years in the three-year period ended December 31, 2014, which report appears in the December 31, 2014 annual report on Form 20-F of Fomento Económico Mexicano, S.A.B. de C.V.

/s/ KPMG Accountants N.V.

Amsterdam, the Netherlands April 21, 2015